

# STATE OF NEVADA DEPARTMENT OF HEALTH AND HUMAN SERVICES

DIVISION OF HEALTH CARE FINANCING AND POLICY

1100 E. William Street, Suite 101 Carson City, Nevada 89701 http://dhcfp.nv.gov RICHARD WHITLEY

Director

LAURIE SQUARTSOFF
Administrator

#### NOTICE OF OPEN PUBLIC MEETING

The Division of Health Care Financing and Policy (DHCFP) Pharmacy and Therapeutics Committee will conduct a public meeting on **September 24, 2015**, beginning at **1:00 p.m.** at the following location:

JW Marriott – Las Vegas Marbella Room 221 N Rampart Blvd Las Vegas, NV 89145 702-869-7777

This meeting will be held only in Las Vegas, NV, there will be no teleconference to Carson City, NV.

Reasonable efforts will be made to assist and accommodate physically challenged persons desiring to attend the meeting. Please call Tanya Benitez at: 775-684-3722 or email <a href="mailto:Tanya.Benitez@dhcfp.nv.gov">Tanya.Benitez@dhcfp.nv.gov</a> in advance, but no later than two working days prior to the meeting, so that arrangements may be conveniently made.

Items may be taken out of order.

Items may be combined for consideration by the public body.

Items may be pulled or removed from the agenda at any time.

Public comment is limited to 5 minutes per individual, organization, or agency, but may be extended at the discretion of the Chairperson.

#### **AGENDA**

- I. CALL TO ORDER AND ROLL CALL
- II. PUBLIC COMMENT

No action may be taken on a matter raised under this item of the agenda until the matter itself has been specifically included on the agenda as an item upon which action can be taken.

III. FOR POSSIBLE ACTION: Review and Approval of the March 26, 2015 Meeting Minutes

#### IV. STATUS UPDATE BY DHCFP

- A. Public Comment
- B. Program Updates
  - 1. Agents used to treat opioid overdose

#### V. ANNUAL REVIEW - NEW DRUG CLASSES

#### A. ANTI-EMETIC – MISCELLANEOUS

- 1. Public Comment
- 2. Drug Class Review Presentation Catamaran
- 3. **For Possible Action**: Committee Discussion and Action
  - a) Approve Clinical/Therapeutic Equivalency of Agents in Class
  - b) Identify Exclusions/Exceptions for Certain Patient Groups
- 4. Presentation of Recommendations for Preferred Drug List (PDL) Inclusion by Catamaran and the Division of Health Care Financing and Policy
- For Possible Action: Committee Discussion and Approval of Drugs for Inclusion on the PDL

#### B. PSYCHOSTIMULANTS - NARCOLEPSY AGENTS

- 1. Public Comment
- 2. Drug Class Review Presentation Catamaran
- 3. **For Possible Action**: Committee Discussion and Action
  - a) Approve Clinical/Therapeutic Equivalency of Agents in Class
  - b) Identify Exclusions/Exceptions for Certain Patient Groups
- 4. Presentation of Recommendations for Preferred Drug List (PDL) Inclusion by Catamaran and the Division of Health Care Financing and Policy
- 5. **For Possible Action**: Committee Discussion and Approval of Drugs for Inclusion on the PDL

#### C. LONG-ACTING ABUSE DETERRENT OPIOIDS

- 1. Public Comment
- 2. Drug Class Review Presentation Catamaran
- 3. For Possible Action: Committee Discussion and Action
  - a) Approve Clinical/Therapeutic Equivalency of Agents in Class
  - b) Identify Exclusions/Exceptions for Certain Patient Groups
- 4. Presentation of Recommendations for Preferred Drug List (PDL) Inclusion by Catamaran and the Division of Health Care Financing and Policy
- For Possible Action: Committee Discussion and Approval of Drugs for Inclusion on the PDL

#### D. ANTILIPEMICS – OMEGA-3 FATTY ACIDS

- 1. Public Comment
- 2. Drug Class Review Presentation Catamaran
- 3. **For Possible Action**: Committee Discussion and Action
  - a) Approve Clinical/Therapeutic Equivalency of Agents in Class
  - b) Identify Exclusions/Exceptions for Certain Patient Groups
- 4. Presentation of Recommendations for Preferred Drug List (PDL) Inclusion by Catamaran and the Division of Health Care Financing and Policy
- For Possible Action: Committee Discussion and Approval of Drugs for Inclusion on the PDL

## E. RESPIRATORY LONG-ACTING BETA AGONISTS/LONG-ACTING ANTIMUSCARINIC COMBINATIONS

- 1. Public Comment
- 2. Drug Class Review Presentation Catamaran
- 3. **For Possible Action**: Committee Discussion and Action
  - a) Approve Clinical/Therapeutic Equivalency of Agents in Class
  - b) Identify Exclusions/Exceptions for Certain Patient Groups
- 4. Presentation of Recommendations for Preferred Drug List (PDL) Inclusion by Catamaran and the Division of Health Care Financing and Policy
- For Possible Action: Committee Discussion and Approval of Drugs for Inclusion on the PDL

#### VI. ANNUAL REVIEW - ESTABLISHED DRUG CLASSES

#### A. NEUROPATHIC PAIN AGENTS

- 1. Public Comment
- 2. Drug Class Review Presentation Catamaran
- 3. For Possible Action: Committee Discussion and Action
  - a) Approve Clinical/Therapeutic Equivalency of Agents in Class
  - b) Identify Exclusions/Exceptions for Certain Patient Groups
- 4. Presentation of Recommendations for Preferred Drug List (PDL) Inclusion by Catamaran and the Division of Health Care Financing and Policy
- For Possible Action: Committee Discussion and Approval of Drugs for Inclusion on the PDL

#### B. FIBROMYALGIA AGENTS

- 1. Public Comment
- 2. Drug Class Review Presentation Catamaran
- 3. **For Possible Action**: Committee Discussion and Action
  - a) Approve Clinical/Therapeutic Equivalency of Agents in Class
  - b) Identify Exclusions/Exceptions for Certain Patient Groups

- 4. Presentation of Recommendations for Preferred Drug List (PDL) Inclusion by Catamaran and the Division of Health Care Financing and Policy
- 5. **For Possible Action**: Committee Discussion and Approval of Drugs for Inclusion on the PDL

#### C. OPIATE AGONISTS

- 1. Public Comment
- 2. Drug Class Review Presentation Catamaran
- 3. **For Possible Action**: Committee Discussion and Action
  - a) Approve Clinical/Therapeutic Equivalency of Agents in Class
  - b) Identify Exclusions/Exceptions for Certain Patient Groups
- 4. Presentation of Recommendations for Preferred Drug List (PDL) Inclusion by Catamaran and the Division of Health Care Financing and Policy
- For Possible Action: Committee Discussion and Approval of Drugs for Inclusion on the PDL

#### D. MULTIPLE SCLEROSIS AGENTS - INJECTABLE

- 1. Public Comment
- 2. Drug Class Review Presentation Catamaran
- 3. For Possible Action: Committee Discussion and Action
  - a) Approve Clinical/Therapeutic Equivalency of Agents in Class
  - b) Identify Exclusions/Exceptions for Certain Patient Groups
- 4. Presentation of Recommendations for Preferred Drug List (PDL) Inclusion by Catamaran and the Division of Health Care Financing and Policy
- 5. <u>For Possible Action</u>: Committee Discussion and Approval of Drugs for Inclusion on the PDL

#### E. MULTIPLE SCLEROSIS AGENTS - ORAL

- 1. Public Comment
- 2. Drug Class Review Presentation Catamaran
- 3. **For Possible Action**: Committee Discussion and Action
  - a) Approve Clinical/Therapeutic Equivalency of Agents in Class
  - b) Identify Exclusions/Exceptions for Certain Patient Groups
- 4. Presentation of Recommendations for Preferred Drug List (PDL) Inclusion by Catamaran and the Division of Health Care Financing and Policy
- For Possible Action: Committee Discussion and Approval of Drugs for Inclusion on the PDL

#### F. VASODILATORS – ORAL

- 1. Public Comment
- 2. Drug Class Review Presentation Catamaran
- 3. **For Possible Action**: Committee Discussion and Action

- a) Approve Clinical/Therapeutic Equivalency of Agents in Class
- b) Identify Exclusions/Exceptions for Certain Patient Groups
- 4. Presentation of Recommendations for Preferred Drug List (PDL) Inclusion by Catamaran and the Division of Health Care Financing and Policy
- 5. <u>For Possible Action</u>: Committee Discussion and Approval of Drugs for Inclusion on the PDL

#### G. PHOSPHATE BINDING AGENTS

- 1. Public Comment
- 2. Drug Class Review Presentation Catamaran
- 3. **For Possible Action**: Committee Discussion and Action
  - a) Approve Clinical/Therapeutic Equivalency of Agents in Class
  - b) Identify Exclusions/Exceptions for Certain Patient Groups
- 4. Presentation of Recommendations for Preferred Drug List (PDL) Inclusion by Catamaran and the Division of Health Care Financing and Policy
- For Possible Action: Committee Discussion and Approval of Drugs for Inclusion on the PDL

#### H. INCRETIN MIMETICS

- 1. Public Comment
- 2. Drug Class Review Presentation Catamaran
- 3. **For Possible Action**: Committee Discussion and Action
  - a) Approve Clinical/Therapeutic Equivalency of Agents in Class
  - b) Identify Exclusions/Exceptions for Certain Patient Groups
- 4. Presentation of Recommendations for Preferred Drug List (PDL) Inclusion by Catamaran and the Division of Health Care Financing and Policy
- 5. <u>For Possible Action</u>: Committee Discussion and Approval of Drugs for Inclusion on the PDL

#### I. SODIUM-GLUCOSE CO-TRANSPORTER 2 (SGLT2) INHIBITORS

- 1. Public Comment
- 2. Drug Class Review Presentation Catamaran
- 3. For Possible Action: Committee Discussion and Action
  - a) Approve Clinical/Therapeutic Equivalency of Agents in Class
  - b) Identify Exclusions/Exceptions for Certain Patient Groups
- 4. Presentation of Recommendations for Preferred Drug List (PDL) Inclusion by Catamaran and the Division of Health Care Financing and Policy
- For Possible Action: Committee Discussion and Approval of Drugs for Inclusion on the PDL

#### J. ANTI-MIGRAINE AGENTS - SEROTONIN-RECEPTOR AGONISTS

1. Public Comment

- 2. Drug Class Review Presentation Catamaran
- 3. **For Possible Action**: Committee Discussion and Action
  - a) Approve Clinical/Therapeutic Equivalency of Agents in Class
  - b) Identify Exclusions/Exceptions for Certain Patient Groups
- 4. Presentation of Recommendations for Preferred Drug List (PDL) Inclusion by Catamaran and the Division of Health Care Financing and Policy
- For Possible Action: Committee Discussion and Approval of Drugs for Inclusion on the PDL

#### K. ADHD AGENTS

- 1. Public Comment
- 2. Drug Class Review Presentation Catamaran
- 3. **For Possible Action**: Committee Discussion and Action
  - a) Approve Clinical/Therapeutic Equivalency of Agents in Class
  - b) Identify Exclusions/Exceptions for Certain Patient Groups
- 4. Presentation of Recommendations for Preferred Drug List (PDL) Inclusion by Catamaran and the Division of Health Care Financing and Policy
- 5. **For Possible Action**: Committee Discussion and Approval of Drugs for Inclusion on the PDL

#### L. RESPIRATORY CORTICOSTEROIDS

- 1. Public Comment
- 2. Drug Class Review Presentation Catamaran
- 3. **For Possible Action**: Committee Discussion and Action
  - a) Approve Clinical/Therapeutic Equivalency of Agents in Class
  - b) Identify Exclusions/Exceptions for Certain Patient Groups
- 4. Presentation of Recommendations for Preferred Drug List (PDL) Inclusion by Catamaran and the Division of Health Care Financing and Policy
- 5. <u>For Possible Action</u>: Committee Discussion and Approval of Drugs for Inclusion on the PDL

#### M. SUBSTANCE ABUSE AGENTS - MIXED OPIATE AGONISTS/ANTAGONISTS

- 1. Public Comment
- 2. Drug Class Review Presentation Catamaran
- 3. **For Possible Action**: Committee Discussion and Action
  - a) Approve Clinical/Therapeutic Equivalency of Agents in Class
  - b) Identify Exclusions/Exceptions for Certain Patient Groups
- 4. Presentation of Recommendations for Preferred Drug List (PDL) Inclusion by Catamaran and the Division of Health Care Financing and Policy
- 5. <u>For Possible Action</u>: Committee Discussion and Approval of Drugs for Inclusion on the PDL

VII. ANNUAL REVIEW - ESTABLISHED DRUG CLASSES BEING REVIEWED DUE TO THE RELEASE OF NEW DRUGS.

#### A. ANTICOAGULANTS - ORAL

- 1. Public Comment
- 2. Drug Class Review Presentation Catamaran
- 3. **For Possible Action**: Committee Discussion and Action
  - a) Approve Clinical/Therapeutic Equivalency of Agents in Class
  - b) Identify Exclusions/Exceptions for Certain Patient Groups
- 4. Presentation of Recommendations for Preferred Drug List (PDL) Inclusion by Catamaran and the Division of Health Care Financing and Policy
- 5. **For Possible Action**: Committee Discussion and Approval of Drugs for Inclusion on the PDL

#### B. INSULINS (VIALS AND PENS)

- 1. Public Comment
- 2. Drug Class Review Presentation Catamaran
- 3. For Possible Action: Committee Discussion and Action
  - a) Approve Clinical/Therapeutic Equivalency of Agents in Class
  - b) Identify Exclusions/Exceptions for Certain Patient Groups
- 4. Presentation of Recommendations for Preferred Drug List (PDL) Inclusion by Catamaran and the Division of Health Care Financing and Policy
- For Possible Action: Committee Discussion and Approval of Drugs for Inclusion on the PDL

#### C. ANXIOLYTICS, SEDATIVES, AND HYPNOTICS

- 1. Public Comment
- 2. Drug Class Review Presentation Catamaran
- 3. **For Possible Action**: Committee Discussion and Action
  - a) Approve Clinical/Therapeutic Equivalency of Agents in Class
  - b) Identify Exclusions/Exceptions for Certain Patient Groups
- 4. Presentation of Recommendations for Preferred Drug List (PDL) Inclusion by Catamaran and the Division of Health Care Financing and Policy
- For Possible Action: Committee Discussion and Approval of Drugs for Inclusion on the PDL

#### D. BETA-BLOCKERS

- 1. Public Comment
- 2. Drug Class Review Presentation Catamaran
- 3. For Possible Action: Committee Discussion and Action

- a) Approve Clinical/Therapeutic Equivalency of Agents in Class
- b) Identify Exclusions/Exceptions for Certain Patient Groups
- 4. Presentation of Recommendations for Preferred Drug List (PDL) Inclusion by Catamaran and the Division of Health Care Financing and Policy
- 5. <u>For Possible Action</u>: Committee Discussion and Approval of Drugs for Inclusion on the PDL

#### E. TOPICAL ANTIFUNGALS (ONYCHOMYCOSIS)

- 1. Public Comment
- 2. Drug Class Review Presentation Catamaran
- 3. For Possible Action: Committee Discussion and Action
  - a) Approve Clinical/Therapeutic Equivalency of Agents in Class
  - b) Identify Exclusions/Exceptions for Certain Patient Groups
- 4. Presentation of Recommendations for Preferred Drug List (PDL) Inclusion by Catamaran and the Division of Health Care Financing and Policy
- For Possible Action: Committee Discussion and Approval of Drugs for Inclusion on the PDL

#### F. ANTICONVULSANTS

- 1. Public Comment
- 2. Drug Class Review Presentation Catamaran
- 3. **For Possible Action**: Committee Discussion and Action
  - a) Approve Clinical/Therapeutic Equivalency of Agents in Class
  - b) Identify Exclusions/Exceptions for Certain Patient Groups
- 4. Presentation of Recommendations for Preferred Drug List (PDL) Inclusion by Catamaran and the Division of Health Care Financing and Policy
- 5. <u>For Possible Action</u>: Committee Discussion and Approval of Drugs for Inclusion on the PDL

#### G. ANDROGENS

- 1. Public Comment
- 2. Drug Class Review Presentation Catamaran
- 3. **For Possible Action**: Committee Discussion and Action
  - a) Approve Clinical/Therapeutic Equivalency of Agents in Class
  - b) Identify Exclusions/Exceptions for Certain Patient Groups
- 4. Presentation of Recommendations for Preferred Drug List (PDL) Inclusion by Catamaran and the Division of Health Care Financing and Policy
- For Possible Action: Committee Discussion and Approval of Drugs for Inclusion on the PDL

#### H. DISEASE-MODIFYING ANTIRHEUMATIC AGENTS

1. Public Comment

- 2. Drug Class Review Presentation Catamaran
- 3. **For Possible Action**: Committee Discussion and Action
  - a) Approve Clinical/Therapeutic Equivalency of Agents in Class
  - b) Identify Exclusions/Exceptions for Certain Patient Groups
- 4. Presentation of Recommendations for Preferred Drug List (PDL) Inclusion by Catamaran and the Division of Health Care Financing and Policy
- For Possible Action: Committee Discussion and Approval of Drugs for Inclusion on the PDL

#### VIII. ANNUAL REVIEW – DRUG CLASSES WITHOUT PROPOSED CHANGES

- A. TRAMADOL AND RELATED DRUGS
- B. NON-SEDATING H1 BLOCKERS
- C. INHALED AMINOGLYCOSIDES
- D. ANTIVIRALS ALPHA INTERFERONS
- E. ANTI-HEPATITIS AGENTS POLYMERASE INHIBITORS/COMBINATION PRODUCTS
- F. ANTI-HEPATITIS AGENTS PROTEASE INHIBITORS
- G. ANTI-HEPATITIS AGENTS RIBAVRINS
- H. ANTI-HERPETIC AGENTS
- I. INFLUENZA AGENTS
- J. SECOND-GENERATION CEPHALOSPORINS
- K. THIRD-GENERATION CEPHALOSPORINS
- L. MACROLIDES
- M. QUINOLONES 2ND GENERATION
- N. QUINOLONES 3RD GENERATION
- O. SELF-INJECTABLE EPINEPHRINE
- P. MULTIPLE SCLEROSIS AGENTS SPECIFIC SYMPTOMATIC TREATMENT
- Q. ANGIOTENSIN II RECEPTOR ANTAGONISTS
- R. ANGIOTENSIN-CONVERTING ENZYME INHIBITORS (ACE INHIBITORS)
- S. CALCIUM-CHANNEL BLOCKERS
- T. DIRECT RENIN INHIBITORS
- U. VASODILATORS INHALED
- V. BILE ACID SEQUESTRANTS
- W. CHOLESTEROL ABSORPTION INHIBITORS
- X. FIBRIC ACID DERIVATIVES
- Y. HMG-COA REDUCTASE INHIBITORS (STATINS)
- Z. NIACIN AGENTS
- AA. ANTIPSORIATIC AGENTS TOPICAL VITAMIN D ANALOGS
- BB. TOPICAL ANALGESICS
- CC. ACNE AGENTS: TOPICAL, BENZOYL PEROXIDE, ANTIBIOTICS AND COMBINATION PRODUCTS
- DD. IMPETIGO AGENTS: TOPICAL
- EE. TOPICAL ANTIVIRALS

FF. TOPICAL SCABICIDES

GG. IMMUNOMODULATORS: TOPICAL

HH. TOPICAL RETINOIDS

II. SEROTONIN-RECEPTOR ANTAGONISTS/COMBO

JJ. H2 BLOCKERS

KK. PROTON PUMP INHIBITORS (PPIS)

LL. GASTROINTESTINAL ANTIINFLAMMATORY AGENTS

MM. GASTROINTESTINAL ENZYMES

NN. 5-ALPHA REDUCTASE INHIBITORS

OO. ALPHA-BLOCKERS

PP. BLADDER ANTISPASMODICS

QQ. ANTICOAGULANTS - INJECTABLE

RR. COLONY STIMULATING FACTORS

SS. PLATELET INHIBITORS

TT. ALPHA-GLUCOSIDASE INHIBITORS/AMYLIN ANALOGS/MISC.

UU. BIGUANIDES

VV. DIPEPTIDYL PEPTIDASE-4 INHIBITORS

WW. MEGLITINIDES

XX. SULFONYLUREAS

YY. THIAZOLIDINEDIONES

ZZ. GROWTH HORMONE MODIFIERS

AAA. PROGESTINS FOR CACHEXIA

BBB. ANTIGOUT AGENTS

CCC. BISPHOSPHONATES

DDD. NASAL CALCITONINS

EEE. RESTLESS LEG SYNDROME AGENTS

FFF. SKELETAL MUSCLE RELAXANTS

GGG. ALZHEIMERS AGENTS

HHH. BARBITURATES

III. BENZODIAZEPINES

JJJ. HYDANTOINS

KKK. NON-ERGOT DOPAMINE AGONISTS

LLL. CARBONIC ANHYDRASE INHIBITORS/BETA-BLOCKERS

MMM. OPHTHALMIC PROSTAGLANDINS

NNN. OPHTHALMIC ANTIHISTAMINES

OOO. OPHTHALMIC MACROLIDES

PPP. OPHTHALMIC QUINOLONES

QQQ. OPHTHALMIC CORTICOSTEROIDS

RRR. OPHTHALMIC NONSTEROIDAL ANTIINFLAMMATORY DRUGS (NSAIDS)

SSS. OTIC QUINOLONES

TTT. ANTIDEPRESSANTS – OTHER

UUU. SELECTIVE SEROTONIN REUPTAKE INHIBITORS (SSRIS)

VVV. ATYPICAL ANTIPSYCHOTICS

WWW. NASAL ANTIHISTAMINES

XXX. LEUKOTRIENE RECEPTOR ANTAGONISTS

YYY. NASAL CORTICOSTEROIDS

ZZZ. PHOSPHODIESTERASE TYPE 4 INHIBITORS

AAAA. RESPIRATORY ANTIMUSCARINICS

BBBB. LONG-ACTING RESPIRATORY BETA-AGONIST

CCCC. SHORT-ACTING RESPIRATORY BETA-AGONIST

DDDD. RESPIRATORY CORTICOSTERIOD/LONG-ACTING BETA-AGONIST COMBINATIONS

EEEE. ANTIDOTES - OPIATE ANTAGONISTS

VIII. REPORT BY CATAMARAN ON NEW DRUGS TO MARKET, NEW GENERIC DRUGS TO MARKET, AND NEW LINE EXTENSIONS

- IX. REVIEW OF NEXT MEETING LOCATION, DATE, AND TIME
  - A. December 3, 2015
- X. PUBLIC COMMENT
- XI. ADJOURNMENT

This notice and agenda has been posted on or before 9:00 a.m. on the third working day before the meeting at the following locations:

Notice of this meeting will be available on or after the posting date of this Agenda at the DHCFP Web site (<a href="http://dhcfp.nv.gov/">http://dhcfp.nv.gov/</a>)

Posting of the Agenda will be at the Nevada Medicaid Central offices in Carson City and Las Vegas; Nevada State Library; Carson City Library; Churchill County Library; Las Vegas Library; Douglas County Library; Elko County Library; Lincoln County Library; Lyon County Library; Mineral County Library; Tonopah Public Library; Pershing County Library; Goldfield Public Library; Eureka Branch Library; Humboldt County Library; Lander County Library; Storey County Library; Washoe County Library; and White Pine County Library and may be reviewed during normal business hours.

If requested in writing, a copy of the action items will be mailed to you or they may be reviewed Monday through Friday from 9:00 a.m. until 5:00 p.m., or at the meeting. Please call at least one day ahead for an appointment for document review. Written comments on the proposed changes may be sent to the DHCFP, 1100 E. William Street, Suite 102, Carson City, NV 89701.

All persons that have requested in writing to receive the Open Meeting Agenda have been duly notified by mail or e-mail.

Anyone presenting documents for consideration during the public comment portion of the meeting must provide sufficient copies for each member of the committee and the official record. Copies are to be distributed at the time of the meeting and should be provided at both meeting locations; DHCFP or its contractor will not distribute public comment information or materials prior to the public meeting.

Tab: PDL



## **Nevada Medicaid Preferred Drug List**

		Preferred Products	PA Criteria	Non-Preferred Products
algesi	cs			
Anal	gesic/Misc	ellaneous		
	Neuropa	thic Pain Agents	_	
		CYMBALTA®	* PA Required	GRALISE®
		GABAPENTIN		LIDODERM® *
		LYRICA®		HORIZANT®
	Tramado	l and Related Drugs		
		TRAMADOL		CONZIPR®
		TRAMADOL/APAP		NUCYNTA®
				RYZOLT®
				RYBIX® ODT
				TRAMADOL ER
				ULTRACET®
				ULTRAM®
				ULTRAM® ER
Onia	te Agonist	s		OZITO WI
<b>о</b> р		MORPHINE SULFATE SA TABS	PA Required for Fentanyl	AVINZA® QL
		(ALL GENERIC EXTENDED	Patch	BUTRANS®
		RELEASE) QL		DOLOPHINE®
		NELEASE) QE	General PA Form:	
		FENTANIAL DATCH -		DURAGESIC® PATCHES QL
		FENTANYL PATCH QL	https://www.medicaid.nv.gov/Downloads/provider/FA-59.pdf	
			owindads/provider/1 A-33.pur	EXALGO®
				HYSINGLA ER®
				KADIAN® QL
				METHADONE
				METHADOSE®
				MS CONTIN® QL
				NUCYNTA® ER
				OPANA ER®
				OXYCODONE SR QL
				OXYCONTIN® QL
				OXYMORPHONE SR
				XARTEMIS XR® QL
				ZOHYDRO ER® QL
nista	amines			
H1 b	lockers			
	Non-Seda	ating H1 Blockers		
		CETIRIZINE D OTC	A two week trial of one of	ALLEGRA®
		CETIRIZINE OTC	these drugs is required	CLARITIN®
		LORATADINE D OTC	before a non-preferred drug	CLARINEX®
		LORATADINE OTC	will be authorized.	DESLORATADINE
		20.0 (I/ (DINE OTO	De additorizedi	FEXOFENADINE
				SEMPREX®
				XYZAL®
				ATZAL -



## **Nevada Medicaid Preferred Drug List**

		Preferred Products	PA Criteria	Non-Preferred Products
infec	tive Age	nts		
Amir	oglycosid	les		
	Inhaled A	Aminoglycosides		
		BETHKIS®		
		KITABIS® PAK		
		TOBI PODHALER®		
		TOBRAMYCIN NEBULIZER		
Antiv	/irals			
	Alpha In	terferons		
		PEGASYS®		
		PEGASYS® CONVENIENT		
		PACK		
		PEG-INTRON® and REDIPEN		
		patitis Agents		
	Poly	merase Inhibitors/Combination	•	
		HARVONI®	PA Required	
		SOVALDI®		
			http://dhcfp.nv.gov/uploadedFil	
			es/dhcfpnvgov/content/Resourc	
			es/AdminSupport/Manuals/MS	
			MCh1200Packet6-11-15(1).pdf	
		VIEKIRA PAK®	https://www.medicaid.nv.gov/D	
			ownloads/provider/Pharmacy A nnouncement Viekira 2015-	
			0721.pdf	
	Prot	I tease Inhibitors	<u>0721.pdf</u>	
	1100	INCIVEK®	PA Required	
		VICTRELIS®	https://www.medicaid.nv.gov/D	
		OLYSIO®	ownloads/provider/FA-75.pdf	
		021310		
	Riba	avrins	•	
		RIBAVIRIN		RIBASPHERE RIBAPAK®
				MODERIBA®
				REBETOL®
	Anti-Her	petic Agents	•	
		ACYCLOVIR		
		FAMVIR®		
		VALCYCLOVIR		
	Influenza	a Agents		
		AMANTADINE		
		TAMIFLU®		
		RIMANTADINE		
		RELENZA®		



## **Nevada Medicaid Preferred Drug List**

		Preferred Products	PA Criteria	Non-Preferred Product		
Cepha	alosporins	;				
Is	Second-Generation Cephalosporins					
ľ		CEFACLOR CAPS and SUSP		CEFTIN®		
		CEFACLOR ER		CECLOR®		
		CEFUROXIME TABS and SUSP		CECLOR CD®		
		CEFPROZIL SUSP		CEFZIL		
╽┟		neration Cephalosporins		CLIZIE		
ľ		CEFDINIR CAPS and SUSP		CEDAX® CAPS and SUSP		
		CEFPODOXIME TABS and		CEFDITOREN		
		SUSP		OMNICEF®		
		303.		SPECTRACEF®		
				SUPRAX®		
				VANTIN®		
Macro	olides			VAIVIIIV		
		AZITHROMYCIN TABS/SUSP		BIAXIN®		
		,,,,,,,		DIFICID®		
		CLARITHROMYCIN		ZITHROMAX®		
		TABS/SUSP		ZMAX®		
		ERYTHROMYCIN BASE				
		ERYTHROMYCIN ESTOLATE				
		ERYTHROMYCIN				
		ETHYLSUCCINATE				
		ERYTHROMYCIN STEARATE				
_	olones	es - 2nd Generation				
		CIPROFLOXACIN TABS	T	FLOXIN®		
		CIPRO® SUSP		OFLOXACIN		
-		es - 3rd Generation		UFLUXACIN		
	-	AVELOX®	T	LEVAQUIN®		
				LEVAQUIN		
		AVELOX ABC PACK® LEVOFLOXACIN				
onomi	ic Agents					
	athomim					
		table Epinephrine				
ΙF		AUVI-Q® *	* PA Required	ADRENACLICK® QL		
		EPINEPHRINE®				
		EPIPEN®				
		EPIPEN JR.®				
ogic R		Modifiers				
	nomodul					
		Modifying Antirheumatic Age	nts			
		ENBREL®	Prior authorization is	ACTEMRA®		



## **Nevada Medicaid Preferred Drug List**

	Preferred Products	PA Criteria	Non-Preferred Products
		class	KINERET®
		https://www.medicaid.nv.gov/D	REMICADE®
		ownloads/provider/FA-61.pdf	SIMPONI®
			ORENCIA®
			STELARA®
Multiple	Sclerosis Agents		
Inje	ectable	_	
	AVONEX®	Trial of only one agent is	
	AVONEX® ADMIN PACK	required before moving to a	
	BETASERON®	non-preferred agent	
	COPAXONE® QL		
	EXTAVIA®		
	REBIF® QL		
	TYSABRI®		
Ora	al		
	AUBAGIO®		
	GILENYA®		
	TECFIDERA®		
Spe	ecific Symptomatic Treatment		
	AMPYRA® QL	PA required	
	lar Agents		
	ertensive Agents		
	ciatansin II Dasantar Antaganista		
Ang	giotensin II Receptor Antagonists	<u> </u>	IATACAND®
Ang	DIOVAN®		ATACAND®
Ang	DIOVAN® DIOVAN HCTZ®		AVAPRO®
Ang	DIOVAN® DIOVAN HCTZ® LOSARTAN		AVAPRO® BENICAR®
Ang	DIOVAN® DIOVAN HCTZ®		AVAPRO® BENICAR® EDARBI®
Ang	DIOVAN® DIOVAN HCTZ® LOSARTAN		AVAPRO® BENICAR® EDARBI® EDARBYCLOR®
Ang	DIOVAN® DIOVAN HCTZ® LOSARTAN		AVAPRO® BENICAR® EDARBI® EDARBYCLOR® EPROSARTAN
Ang	DIOVAN® DIOVAN HCTZ® LOSARTAN		AVAPRO® BENICAR® EDARBI® EDARBYCLOR® EPROSARTAN IRBESARTAN
Ang	DIOVAN® DIOVAN HCTZ® LOSARTAN		AVAPRO® BENICAR® EDARBI® EDARBYCLOR® EPROSARTAN IRBESARTAN MICARDIS®
Ang	DIOVAN® DIOVAN HCTZ® LOSARTAN		AVAPRO® BENICAR® EDARBI® EDARBYCLOR® EPROSARTAN IRBESARTAN MICARDIS® TELMISARTAN
	DIOVAN® DIOVAN HCTZ® LOSARTAN LOSARTAN HCTZ		AVAPRO® BENICAR® EDARBI® EDARBYCLOR® EPROSARTAN IRBESARTAN MICARDIS®
	DIOVAN® DIOVAN HCTZ® LOSARTAN LOSARTAN HCTZ	ibitors (ACE Inhibitors)	AVAPRO® BENICAR® EDARBI® EDARBYCLOR® EPROSARTAN IRBESARTAN MICARDIS® TELMISARTAN TEVETEN®
	DIOVAN® DIOVAN HCTZ® LOSARTAN LOSARTAN HCTZ  giotensin-Converting Enzyme Inh BENAZEPRIL	ibitors (ACE Inhibitors) £ PREFERRED FOR AGES 10	AVAPRO® BENICAR® EDARBI® EDARBYCLOR® EPROSARTAN IRBESARTAN MICARDIS® TELMISARTAN TEVETEN®  ACCURETIC®
	DIOVAN® DIOVAN HCTZ® LOSARTAN LOSARTAN HCTZ  giotensin-Converting Enzyme Inh BENAZEPRIL BENAZEPRIL HCTZ	ibitors (ACE Inhibitors)	AVAPRO® BENICAR® EDARBI® EDARBYCLOR® EPROSARTAN IRBESARTAN MICARDIS® TELMISARTAN TEVETEN®  ACCURETIC® EPANED® ‡
	DIOVAN® DIOVAN HCTZ® LOSARTAN LOSARTAN HCTZ  giotensin-Converting Enzyme Inh BENAZEPRIL BENAZEPRIL HCTZ CAPTOPRIL	ibitors (ACE Inhibitors)  £ PREFERRED FOR AGES 10 AND UNDER	AVAPRO® BENICAR® EDARBI® EDARBYCLOR® EPROSARTAN IRBESARTAN MICARDIS® TELMISARTAN TEVETEN®  ACCURETIC® EPANED® ‡ FOSINOPRIL
	DIOVAN® DIOVAN HCTZ® LOSARTAN LOSARTAN HCTZ  BENAZEPRIL BENAZEPRIL HCTZ CAPTOPRIL CAPTOPRIL HCTZ	ibitors (ACE Inhibitors)  £ PREFERRED FOR AGES 10 AND UNDER  ‡ NONPREFERRED FOR OVER	AVAPRO® BENICAR® EDARBI® EDARBYCLOR® EPROSARTAN IRBESARTAN MICARDIS® TELMISARTAN TEVETEN®  ACCURETIC® EPANED® ‡ FOSINOPRIL MAVIK®
	DIOVAN® DIOVAN HCTZ® LOSARTAN LOSARTAN HCTZ  BENAZEPRIL BENAZEPRIL HCTZ CAPTOPRIL CAPTOPRIL HCTZ ENALAPRIL	ibitors (ACE Inhibitors)  £ PREFERRED FOR AGES 10 AND UNDER	AVAPRO® BENICAR® EDARBI® EDARBYCLOR® EPROSARTAN IRBESARTAN MICARDIS® TELMISARTAN TEVETEN®  ACCURETIC® EPANED® ‡ FOSINOPRIL MAVIK® MOEXIPRIL
	DIOVAN® DIOVAN HCTZ® LOSARTAN LOSARTAN HCTZ  BENAZEPRIL BENAZEPRIL HCTZ CAPTOPRIL CAPTOPRIL HCTZ ENALAPRIL HCTZ	ibitors (ACE Inhibitors)  £ PREFERRED FOR AGES 10 AND UNDER  ‡ NONPREFERRED FOR OVER	AVAPRO® BENICAR® EDARBI® EDARBYCLOR® EPROSARTAN IRBESARTAN MICARDIS® TELMISARTAN TEVETEN®  ACCURETIC® EPANED® ‡ FOSINOPRIL MAVIK® MOEXIPRIL QUINAPRIL
	DIOVAN® DIOVAN HCTZ® LOSARTAN LOSARTAN HCTZ  BENAZEPRIL BENAZEPRIL HCTZ CAPTOPRIL CAPTOPRIL HCTZ ENALAPRIL ENALAPRIL HCTZ EPANED® £	ibitors (ACE Inhibitors)  £ PREFERRED FOR AGES 10 AND UNDER  ‡ NONPREFERRED FOR OVER	AVAPRO® BENICAR® EDARBI® EDARBYCLOR® EPROSARTAN IRBESARTAN MICARDIS® TELMISARTAN TEVETEN®  ACCURETIC® EPANED® ‡ FOSINOPRIL MAVIK® MOEXIPRIL QUINAPRIL QUINARETIC®
	DIOVAN® DIOVAN HCTZ® LOSARTAN LOSARTAN HCTZ  BENAZEPRIL BENAZEPRIL HCTZ CAPTOPRIL CAPTOPRIL HCTZ ENALAPRIL ENALAPRIL HCTZ ENALAPRIL ENALAPRIL HCTZ EPANED® £ LISINOPRIL	ibitors (ACE Inhibitors)  £ PREFERRED FOR AGES 10 AND UNDER  ‡ NONPREFERRED FOR OVER	AVAPRO® BENICAR® EDARBI® EDARBYCLOR® EPROSARTAN IRBESARTAN MICARDIS® TELMISARTAN TEVETEN®  ACCURETIC® EPANED® ‡ FOSINOPRIL MAVIK® MOEXIPRIL QUINAPRIL QUINARETIC® TRANDOLAPRIL
	DIOVAN® DIOVAN HCTZ® LOSARTAN LOSARTAN HCTZ  BENAZEPRIL BENAZEPRIL HCTZ CAPTOPRIL CAPTOPRIL HCTZ ENALAPRIL ENALAPRIL HCTZ EPANED® £	ibitors (ACE Inhibitors)  £ PREFERRED FOR AGES 10 AND UNDER  ‡ NONPREFERRED FOR OVER	AVAPRO® BENICAR® EDARBI® EDARBYCLOR® EPROSARTAN IRBESARTAN MICARDIS® TELMISARTAN TEVETEN®  ACCURETIC® EPANED® ‡ FOSINOPRIL MAVIK® MOEXIPRIL QUINAPRIL QUINARETIC®



## **Nevada Medicaid Preferred Drug List**

	Preferred Products	PA Criteria	Non-Preferred Products
Beta-Blo		•	
	ACEBUTOLOL	*Restricted to ICD-9 codes	
	ATENOLOL	490-496	
	ATENOLOL/CHLORTH		
	BETAXOLOL		
	BISOPROLOL		
	BISOPROLOL/HCTZ		
	BYSTOLIC®*		
	CARVEDILOL		
	LABETALOL		
	METOPROLOL (Regular		
	Release)		
	NADOLOL		
	PINDOLOL		
	PROPRANOLOL		
	PROPRANOLOL/HCTZ		
	SOTALOL		
	TIMOLOL		
Calcium-	Channel Blockers	ļ	
	AFEDITAB CR®		
	AMLODIPINE		
	CARTIA XT®		
	DILTIA XT®		
	DILTIAZEM ER		
	DILTIAZEM HCL		
	DYNACIRC CR®		
	EXFORGE®		
	EXFORGE HCT®		
	FELODIPINE ER		
	ISRADIPINE		
	LOTREL®		
	NICARDIPINE		
	NIFEDIAC CC		
	NIFEDICAL XL		
	NIFEDIPINE ER		
	NISOLDIPINE ER		
	TAZTIA XT®		
	VERAPAMIL		
	VERAPAMIL ER		
Direct R	enin Inhibitors	•	
	TEKAMLO®		AMTURNIDE®
	TEKTURNA®		
	TEKTURNA HCT®		
1	VALTURNA®		



## **Nevada Medicaid Preferred Drug List**

	Preferred Products	PA Criteria Non-I	Preferred Products
Vaso	dilators		
L	Inhaled		
	VENTAVIS®		
١.	TYVASO®		
	Oral		
	ADCIRCA®	ADEMP	AS®
	LETAIRIS®	OPSUM	IIT®
	SILDENAFIL	ORENIT	RAM®
	TRACLEER®	REVATION	0 ®
Intilipemi	ics		
Bile A	Acid Sequestrants		
	COLESTIPOL	QUESTF	RAN®
	CHOLESTYRAMINE		
	WELCHOL®		
Chol	esterol Absorption Inhibitors		
	ZETIA®		
Fibri	c Acid Derivatives	<u>_</u>	
	FENOFIBRATE	ANTARA	<b>4</b> ®
	FENOFIBRIC	FENOGI	LIDE®
	GEMFIBROZIL	FIBRICO	OR®
	LIPOFEN®	LOFIBRA	A®
		TRICOR	®
		TRIGLID	)E®
		TRILIPIX	<b>⟨</b> ®
нме	G-CoA Reductase Inhibitors (Statins)		
	ATORVASTATIN	ADVICO	
	CRESTOR® QL	ALTOPF	
	FLUVASTATIN	AMLOD	IPINE/ATORVASTATI
	LOVASTATIN		
	PRAVASTATIN	CADUE	
	SIMVASTATIN	LESCOL	
		LESCOL	
		LIPITOR	
		LIPTRUZ	
		LIVALO	
		MEVAC	
		PRAVAC	
		SIMCOF	
		VYTORI	
		ZOCOR	B
Niaci	in Agents	Lucia	• @
	NIASPAN® (Brand only)	NIACOR	(W
	NIACIN ER (ALL GENERICS)		



## **Nevada Medicaid Preferred Drug List**

		Preferred Products	PA Criteria	Non-Preferred Products
matol	ogical A	gents		
	soriatic A			
T	Topical \	/itamin D Analogs		
		CALCIPOTRIENE		CALCITENE® DOVONEX® CREAM SORILUX®
				TACLONEX®  VECTICAL®
Conic	al Analge	seice		VECTICAL
opica	ai Allaige	LIDOCAINE		EMLA®
		LIDOCAINE LIDOCAINE HC LIDOCAINE VISCOUS VOLTAREN® GEL		FLECTOR® LIDODERM® QL LIDAMANTLE®
				PENNSAID®
pica	al Antiinf	ectives		
<u> </u>	Acne Ag	ents: Topical, Benzoyl Peroxid	e, Antibiotics and Combinatio	n Products
		AZELEX® 20% cream BENZACLIN®	PA required if over 21 years old	ACANYA DUAC CS®
		BENZOYL PEROXIDE (2.5, 5		ERYTHROMYCIN
		and 10% only)		CLINDAMYCIN/BENZOYL
		CLINDAMYCIN		PEROXIDE GEL
		ERYTHROMYCIN/BENZOYL		SODIUM
		PEROXIDE SODIUM		SULFACETAMIDE/SULFUR
F	Impotio	SULFACETAMIDE		
H'	impetig	o Agents: Topical MUPIROCIN OINT	T	ALTABAX®
		INIOPIROCIN OINT		CENTANY®
				MUPIROCIN CREAM
-	Topical /	<u>l</u> Antifungals (onychomycosis)		INIOPIROCIN CREAIN
ľ	i Opicai A	CICLOPIROX SOLN TERBINAFINE TABS	PA Required	
h	Tonical A	Antivirals		
F	· opicai /	ABREVA®		
		DENAVIR®		
		ZOVIRAX®, OINTMENT		
	Tonical 9	Scabicides		
ŀ	Opicars	NATROBA® *	* PA Required	EURAX®
		NIX®	17 Required	LINDANE
		PERMETHRIN		MALATHION
		RID®		OVIDE®
				ULESFIA®
nie	al Antiini	SKLICE® flammatory Agents		ULESTIA
_		modulators: Topical		
ľ	minuito	ELIDEL® QL	Prior authorization is	
		ELIDEL QL	ILLIOI AUTHOLIZATION IS	



## **Nevada Medicaid Preferred Drug List**

			Preferred Products	PA Criteria	Non-Preferred Products
			PROTOPIC® QL	required for all drugs in this	
				class	
	Topi	cal Antine	oplastics		
		Topical F	Retinoids		
			RETIN-A MICRO® (Pump and	Payable only for recipients	ADAPALENE GEL AND CREAM
			Tube)	up to age 21.	
			TAZORAC®		ATRALIN®
			ZIANA®		AVITA®
					DIFFERIN®
					EPIDUO®
					TRETINOIN
					TRETIN-X® VELTIN®
Elec	troly	tic and R	enal Agents		VELTIIV
2100			ding Agents		
			CALCIUM ACETATE		PHOSLO®
			ELIPHOS®		PHOSLYRA®
			FOSRENOL®		SEVELAMER CARBONATE
			RENAGEL®		VELPHORO®
			RENVELA®		
Gas	troin	testinal A	Agents		
	Anti	emetics			
		Serotoni	n-receptor antagonists/Comb		
			GRANISETRON QL	PA Required for all	AKYNZEO®
			ONDANSETRON QL		ANZEMET® QL
					KYTRIL® QL
					SANCUSO®
					ZOFRAN® QL
	A 1.*				ZUPLENZ® QL
	Anti	ulcer Ager			
		H2 block	FAMOTIDINE	<u> </u>	
			RANITIDINE	*PA not required for < 12	
			RANITIDINE SYRUP*	years	
		Proton P	Pump Inhibitors (PPIs)	1, 53, 5	
			NEXIUM® CAPSULES	PA required if exceeding 1	ACIPHEX®
			NEXIUM® POWDER FOR	per day	DEXILANT®
			SUSP*	*for children ≤ 12 yrs.	LANSOPRAZOLE
			PANTOPRAZOLE		OMEPRAZOLE OTC TABS
					PREVACID®
					PRILOSEC®
					PRILOSEC® OTC TABS
					PROTONIX®



## **Nevada Medicaid Preferred Drug List**

	Preferred Products	PA Criteria	Non-Preferred Products
Gastrointestin	nal Antiinflammatory Agents		
	ASACOL®SUPP BALSALAZIDE® CANASA® DELZICOL® MESALAMINE ENEMA SUSP PENTASA® SULFASALAZINE DR SULFASALAZINE IR		APRISO® ASACOL HD® COLAZAL® GIAZO® LIALDA®
Gastrointestin	nal Enzymes		
	CREON® ZENPEP®		PANCREAZE® PANCRELIPASE PERTZYE® ULTRESA® VIOKACE®
Genitourinary Ag	gents		VIOLUTEL
	ntic Hyperplasia (BPH) Agents		
5-Alpha	Reductase Inhibitors		
	AVODART® FINASTERIDE		JALYN® PROSCAR®
Alpha-B		1	
	DOXAZOSIN TAMSULOSIN TERAZOSIN		ALFUZOSIN CARDURA® FLOMAX® MINIPRESS® PRAZOSIN RAPAFLO® UROXATRAL®
Bladder Antis	pasmodics		
	OXYBUTYNIN TABS/SYRUP/ER SANCTURA XR® TOVIAZ® VESICARE®		DETROL® DETROL LA® DITROPAN XL® ENABLEX® FLAVOXATE GELNIQUE® OXYTROL® SANCTURA® TOLTERODINE TROSPIUM
Hematological Ag			
Oral			
	COUMADIN® ELIQUIS® *	* No PA required if approved Dx code transmitted on claim	



## **Nevada Medicaid Preferred Drug List**

			Preferred Products	PA Criteria	Non-Preferred Products
			JANTOVEN®		
			PRADAXA® * QL		
			WARFARIN		
			XARELTO ® *		
		Injectabl	le		
			ARIXTRA®		FONDAPARINUX
			ENOXAPARIN		INNOHEP®
			FRAGMIN®		LOVENOX®
	Colo	ny Stimula	ating Factors		
			ARANESP® QL	PA Required	EPOGEN® QL
			PROCRIT® QL	Quantity Limit	OMONTYS® QL
	Plate	elet Inhibit			
			AGGRENOX®	* PA Required	EFFIENT® * QL
			ANAGRELIDE		PLAVIX®
			ASPIRIN		ZONTIVITY®
			BRILINTA® * QL		
			CILOSTAZOL®		
			CLOPIDOGREL		
			DIPYRIDAMOLE		
			TICLOPIDINE		
Hori	mon	es and Ho	ormone Modifiers		
	Andı	rogens			
			ANDROGEL®	PA Required	AXIRON®
			ANDROGEL	- 1	
			ANDRODERM®	PA Form:	FORTESTA®
				PA Form: https://www.medicaid.nv.gov/D	FORTESTA®
				PA Form:	FORTESTA®
				PA Form: https://www.medicaid.nv.gov/D	FORTESTA® STRIANT®
				PA Form: https://www.medicaid.nv.gov/D	FORTESTA® STRIANT® TESTIM®
	Anti	diabetic A	ANDRODERM®	PA Form: https://www.medicaid.nv.gov/D	FORTESTA® STRIANT® TESTIM® TESTOSTERONE GEL
	Anti		ANDRODERM® gents	PA Form: https://www.medicaid.nv.gov/D ownloads/provider/FA-72.pdf	FORTESTA® STRIANT® TESTIM® TESTOSTERONE GEL
	Anti		ANDRODERM®	PA Form: https://www.medicaid.nv.gov/D ownloads/provider/FA-72.pdf	FORTESTA® STRIANT® TESTIM® TESTOSTERONE GEL
	Anti		ANDRODERM®  gents  ucosidase Inhibitors/Amylin a	PA Form: https://www.medicaid.nv.gov/D ownloads/provider/FA-72.pdf	FORTESTA® STRIANT® TESTIM® TESTOSTERONE GEL VOGELXO®
	Anti		ANDRODERM®  gents  ucosidase Inhibitors/Amylin a  ACARBOSE (Precose®)	PA Form: https://www.medicaid.nv.gov/D ownloads/provider/FA-72.pdf	FORTESTA® STRIANT® TESTIM® TESTOSTERONE GEL VOGELXO®
	Anti		ANDRODERM®  gents  ucosidase Inhibitors/Amylin a  ACARBOSE (Precose®) GLYSET®	PA Form: https://www.medicaid.nv.gov/D ownloads/provider/FA-72.pdf	FORTESTA® STRIANT® TESTIM® TESTOSTERONE GEL VOGELXO®
	Anti		ANDRODERM®  gents  ucosidase Inhibitors/Amylin a  ACARBOSE (Precose®)  GLYSET®  PRECOSE®  SYMLIN® (PA required)	PA Form: https://www.medicaid.nv.gov/D ownloads/provider/FA-72.pdf	FORTESTA® STRIANT® TESTIM® TESTOSTERONE GEL VOGELXO®
	Anti	Alpha-G	ANDRODERM®  gents  ucosidase Inhibitors/Amylin a  ACARBOSE (Precose®)  GLYSET®  PRECOSE®  SYMLIN® (PA required)	PA Form: https://www.medicaid.nv.gov/D ownloads/provider/FA-72.pdf	FORTESTA® STRIANT® TESTIM® TESTOSTERONE GEL VOGELXO®
	Anti	Alpha-G	gents ucosidase Inhibitors/Amylin a ACARBOSE (Precose®) GLYSET® PRECOSE® SYMLIN® (PA required)	PA Form: https://www.medicaid.nv.gov/D ownloads/provider/FA-72.pdf	FORTESTA® STRIANT® TESTIM® TESTOSTERONE GEL VOGELXO®
	Anti	Alpha-G	ANDRODERM®  gents  ucosidase Inhibitors/Amylin a ACARBOSE (Precose®) GLYSET® PRECOSE® SYMLIN® (PA required)  les  FORTAMET®	PA Form: https://www.medicaid.nv.gov/D ownloads/provider/FA-72.pdf	FORTESTA® STRIANT® TESTIM® TESTOSTERONE GEL VOGELXO®
	Anti	Alpha-G	gents  ucosidase Inhibitors/Amylin a  ACARBOSE (Precose®) GLYSET® PRECOSE® SYMLIN® (PA required)  les  FORTAMET® GLUCOPHAGE®	PA Form: https://www.medicaid.nv.gov/D ownloads/provider/FA-72.pdf	FORTESTA® STRIANT® TESTIM® TESTOSTERONE GEL VOGELXO®
	Anti	Alpha-G	gents  ucosidase Inhibitors/Amylin a ACARBOSE (Precose®) GLYSET® PRECOSE® SYMLIN® (PA required) les FORTAMET® GLUCOPHAGE® GLUCOPHAGE	PA Form: https://www.medicaid.nv.gov/D ownloads/provider/FA-72.pdf	FORTESTA® STRIANT® TESTIM® TESTOSTERONE GEL VOGELXO®
	Anti	Alpha-G	gents  ucosidase Inhibitors/Amylin a  ACARBOSE (Precose®) GLYSET® PRECOSE® SYMLIN® (PA required)  es  FORTAMET® GLUCOPHAGE® GLUCOPHAGE XR® METFORMIN EXT-REL	PA Form: https://www.medicaid.nv.gov/D ownloads/provider/FA-72.pdf	FORTESTA® STRIANT® TESTIM® TESTOSTERONE GEL VOGELXO®
	Anti	Alpha-G	gents  ucosidase Inhibitors/Amylin a ACARBOSE (Precose®) GLYSET® PRECOSE® SYMLIN® (PA required)  les FORTAMET® GLUCOPHAGE® GLUCOPHAGE XR® METFORMIN EXT-REL (Glucophage XR®)	PA Form: https://www.medicaid.nv.gov/D ownloads/provider/FA-72.pdf	FORTESTA® STRIANT® TESTIM® TESTOSTERONE GEL VOGELXO®
	Anti	Alpha-G	gents  ucosidase Inhibitors/Amylin a ACARBOSE (Precose®) GLYSET® PRECOSE® SYMLIN® (PA required)  es  FORTAMET® GLUCOPHAGE® GLUCOPHAGE XR® METFORMIN EXT-REL (Glucophage XR®) GLUMETZA®	PA Form: https://www.medicaid.nv.gov/D ownloads/provider/FA-72.pdf	FORTESTA® STRIANT® TESTIM® TESTOSTERONE GEL VOGELXO®



## **Nevada Medicaid Preferred Drug List**

	Preferred Products	PA Criteria	Non-Preferred Prod
Dipeption	dyl Peptidase-4 Inhibitors		•
	JANUMET®		KAZANO®
	JANUMET XR®		NESINA®
	JANUVIA®		OSENI®
	JENTADUETO®		
	JUVISYNC®		
	KOMBIGLYZE XR®		
	ONGLYZA®		
	TRADJENTA®		
Incretin	Mimetics	1	
	BYDUREON® *	* PA Required	TANZEUM®
	BYETTA® *	,	TRULICITY®
	VICTOZA® *		
Insulins	(Vials and Pens)	1	
	APIDRA®		
	HUMALOG®		
	HUMULIN®		
	LANTUS®		
	LEVEMIR ®		
	NOVOLIN®		
	NOVOLOG®		
Meglitir		1	
	NATEGLINIDE (Starlix®)		
	PRANDIMET®		
	PRANDIN®		
	STARLIX®		
Sodium	-Glucose Co-Transporter 2 (SG	LT2) Inhibitors	
	FARXIGA®		INVOKAMET®
	INVOKANA®		JARDIANCE®
			XIGDUO XR®
Sulfony	lureas		!
-	AMARYL®		
	CHLORPROPAMIDE		
	DIABETA®		
	GLIMEPIRIDE (Amaryl®)		
	GLIPIZIDE (Glucotrol®)		
	GLUCOTROL®		
	GLUCOVANCE®		
	GLIPIZIDE EXT-REL (Glucotrol		
	XL®)		
	GLIPIZIDE/METFORMIN		
	(Metaglip®)		
	GLYBURIDE MICRONIZED		
	(Glynase®)		
l	[(Oryllase )	I	



## **Nevada Medicaid Preferred Drug List**

			Preferred Products	PA Criteria	Non-Preferred Products
			GLYBURIDE/METFORMIN		
			(Glucovance®)		
			GLUCOTROL XL®		
			GLYBURIDE (Diabeta®)		
			GLYNASE®		
			METAGLIP®		
			TOLAZAMIDE		
			TOLBUTAMIDE		
		Thiazolic	linediones		
			ACTOPLUS MET XR®		
			ACTOS®		
			ACTOPLUS MET®		
			AVANDAMET®		
			AVANDARYL®		
			AVANDIA®		
	<b>5</b> '		DUETACT®		
	Pitui	Crowth	hormone modifiers		
		Glowtiii	GENOTROPIN®	PA Required for entire class	HUMATROPE®
			NORDITROPIN®	Required for entire class	NUTROPIN AQ®
			NONDITKOFIN	https://www.medicaid.nv.gov/D	
				ownloads/provider/FA-67.pdf	NUTROPIN®
					SAIZEN®
					SEROSTIM®
					SOMAVERT®
					TEV-TROPIN®
					ZORBTIVE®
	Prog	estins for	Cachexia		
			MEGESTROL ACETATE, SUSP		MEGACE ES®
Mus	culo	skeletal A	Agents		
	Anti	gout Agen	ts		
			ALLOPURINOL		
	Bone	e Resorpti	on Inhibitors		
		Bisphosp	phonates		
			ALENDRONATE TABS		ACTONEL®
			FOSAMAX PLUS D®		ALENDRONATE SOLUTION
					ATELVIA®
					BINOSTO®
					BONIVA®
					DIDRONEL®
					ETIDRONATE
					IBANDRONATE
					SKELID®
•	- '	-	-	•	



## **Nevada Medicaid Preferred Drug List**

		Tective Sept. 1, 2015				
	Preferred Products	PA Criteria	Non-Preferred Products			
	Nasal Calcitonins					
	MIACALCIN®					
REST	TLESS LEG SYNDROME AGENTS					
	PRAMIPEXOLE		HORIZANT®			
	REQUIP XL		MIRAPEX®			
	ROPINIROLE		MIRAPEX® ER			
			REQUIP			
Skel	etal Muscle Relaxants					
	BACLOFEN					
	CHLORZOXAZONE					
	CYCLOBENZAPRINE					
	DANTROLENE					
	METHOCARBAMOL					
	METHOCARBAMOL/ASPIRIN					
	ORPHENADRINE CITRATE					
	ORPHENADRINE COMPOUND					
	TIZANIDINE					
Neurolo	gical Agents					
Alzh	eimers Agents					
	DONEPEZIL		ARICEPT® 23mg			
	DONEPEZIL ODT		ARICEPT®			
	EXELON® PATCH		GALANTAMINE			
	EXELON® SOLN		GALANTAMINE ER			
	NAMENDA® TABS		RAZADYNE®			
	NAMENDA® XR TABS		RAZADYNE® ER			
	RIVASTIGMINE CAPS					
Anti	convulsants					
	BANZEL®	PA Required for members	APTIOM®			
	CARBAMAZEPINE	under 18 years old	FYCOMPA®			
	CARBAMAZEPINE XR		OXTELLAR XR®			
	CARBATROL ER®		POTIGA®			
	CELONTIN®		QUDEXY XR®			
	DEPAKENE®		TROKENDI XR®			
	DEPAKOTE ER®					
	DEPAKOTE®					
	DIVALPROEX SODIUM					
	DIVALPROEX SODIUM ER					
	EPITOL®					
	ETHOSUXIMIDE					
	FELBATOL®					
	GABAPENTIN					
	GABITRIL®					
	KEPPRA®					
	KEPPRA XR®					
ı	1 1	1				



## **Nevada Medicaid Preferred Drug List**

	Preferred Products	PA Criteria	Non-Preferred Produ
	LAMACTAL ODT®		
	LAMACTAL XR®		
	LAMICTAL®		
	LAMOTRIGINE		
	LEVETIRACETAM		
	LYRICA®		
	NEURONTIN®		
	OXCARBAZEPINE		
	SABRIL®		
	STAVZOR® DR		
	TEGRETOL®		
	TEGRETOL XR®		
	TOPAMAX®		
	TOPIRAGEN®		
	TOPIRAMATE (IR AND ER)		
	TRILEPTAL®		
	VALPROATE ACID		
	VIMPAT®		
	ZARONTIN®		
	ZONEGRAN®		
	ZONISAMIDE		
Barbit	turates		
	LUMINAL®	PA Required for members	
	MEBARAL®	under 18 years old	
	MEPHOBARBITAL		
	SOLFOTON®		
	PHENOBARBITAL		
	MYSOLINE®		
	PRIMIDONE		
Benzo	diazepines		
	CLONAZEPAM	PA Required for members	ONFI®
	CLORAZEPATE	under 18 years old	
	DIASTAT®		
	DIAZEPAM		
	DIAZEPAM rectal soln		
	KLONOPIN®		
	TRANXENE T-TAB®		
	VALIUM®		
Hydar			
	CEREBYX®	PA Required for members	
	DILANTIN®	under 18 years old	
	ETHOTOIN		
	FOSPHENYTOIN		
i	PEGANONE®		



## **Nevada Medicaid Preferred Drug List**

		Preferred Products	PA Criteria	Non-Preferred Products
		PHENYTEK®	The Citients	
		PHENYTOIN PRODUCTS		
Ant	ti-Migraine			
7 11 10	_	in-Receptor Agonists		
	-	RELPAX®	PA Required for exceeding	AMERGE®
		SUMATRIPTAN NASAL SPRAY		AXERT®
			Quarterly Emile	FROVA®
		SUMATRIPTAN INJECTION		IMITREX®
		SUMATRIPTAN TABLET		MAXALT® TABS
		ZOMIG® ZMT		MAXALT® MLT
		2000		NARATRIPTAN
				SUMAVEL®
				TREXIMET®
				ZOMIG®
Ant	tiparkinson	ian Δgents		ZOWIIG
7.110	-	ot Dopamine Agonists		
	iton erg	PRAMIPEXOLE	T	MIRAPEX®
		ROPINIROLE		MIRAPEX® ER
		ROPINIROLE ER		NEUPRO®
		INOT INMOLE LIK		REQUIP®
				REQUIP XL®
				< - : : : : : : : : : : : : : : : : : :
Fibr	romyalgia a	agents		
Fibr	romyalgia a	egents CYMBALTA®	No PA required for drugs in this	
Fibr	romyalgia a		No PA required for drugs in this class if ICD-9 code=729.1.	
Fibi	romyalgia a	CYMBALTA®		
	romyalgia a	CYMBALTA® LYRICA® SAVELLA®		
phthal		CYMBALTA® LYRICA® SAVELLA® ts		
phthal	lmic Agen	CYMBALTA® LYRICA® SAVELLA® ts	class if ICD-9 code=729.1.	
phthal	lmic Agen	CYMBALTA® LYRICA® SAVELLA® ts Agents	class if ICD-9 code=729.1.	ALPHAGAN®
phthal	lmic Agen	CYMBALTA® LYRICA® SAVELLA® ts Agents C Anhydrase Inhibitors/Beta-B	class if ICD-9 code=729.1.	ALPHAGAN® BETAGAN®
phthal	lmic Agen	CYMBALTA® LYRICA® SAVELLA®  ts Agents C Anhydrase Inhibitors/Beta-B ALPHAGAN P®	class if ICD-9 code=729.1.	
phthal	lmic Agen	CYMBALTA® LYRICA® SAVELLA®  ts Agents C Anhydrase Inhibitors/Beta-B ALPHAGAN P® AZOPT®	class if ICD-9 code=729.1.	BETAGAN®
phthal	lmic Agen	CYMBALTA® LYRICA® SAVELLA®  ts Agents C Anhydrase Inhibitors/Beta-B ALPHAGAN P® AZOPT® BETAXOLOL	class if ICD-9 code=729.1.	BETAGAN® BETOPTIC®
phthal	lmic Agen	CYMBALTA® LYRICA® SAVELLA®  ts Agents C Anhydrase Inhibitors/Beta-B ALPHAGAN P® AZOPT® BETAXOLOL BETOPTIC S®	class if ICD-9 code=729.1.	BETAGAN® BETOPTIC® COSOPT®
phthal	lmic Agen	CYMBALTA® LYRICA® SAVELLA®  ts  Agents C Anhydrase Inhibitors/Beta-B ALPHAGAN P® AZOPT® BETAXOLOL BETOPTIC S® BRIMONIDINE	class if ICD-9 code=729.1.	BETAGAN® BETOPTIC® COSOPT® COSOPT PF®
phthal	lmic Agen	CYMBALTA® LYRICA® SAVELLA®  ts  Agents C Anhydrase Inhibitors/Beta-B ALPHAGAN P® AZOPT® BETAXOLOL BETOPTIC S® BRIMONIDINE CARTEOLOL	class if ICD-9 code=729.1.	BETAGAN® BETOPTIC ® COSOPT® COSOPT PF® OCUPRESS®
phthal	lmic Agen	CYMBALTA® LYRICA® SAVELLA®  ts  Agents C Anhydrase Inhibitors/Beta-B ALPHAGAN P® AZOPT® BETAXOLOL BETOPTIC S® BRIMONIDINE CARTEOLOL COMBIGAN®	class if ICD-9 code=729.1.	BETAGAN® BETOPTIC ® COSOPT® COSOPT PF® OCUPRESS® OPTIPRANOLOL®
phthal	lmic Agen	CYMBALTA® LYRICA® SAVELLA®  ts  Agents C Anhydrase Inhibitors/Beta-B ALPHAGAN P® AZOPT® BETAXOLOL BETOPTIC S® BRIMONIDINE CARTEOLOL COMBIGAN® DORZOLAM	class if ICD-9 code=729.1.	BETAGAN® BETOPTIC ® COSOPT® COSOPT PF® OCUPRESS® OPTIPRANOLOL® TIMOPTIC®
phthal	lmic Agen	CYMBALTA® LYRICA® SAVELLA®  ts  Agents C Anhydrase Inhibitors/Beta-B ALPHAGAN P® AZOPT® BETAXOLOL BETOPTIC S® BRIMONIDINE CARTEOLOL COMBIGAN® DORZOLAM DORZOLAM / TIMOLOL	class if ICD-9 code=729.1.	BETAGAN® BETOPTIC ® COSOPT® COSOPT PF® OCUPRESS® OPTIPRANOLOL® TIMOPTIC® TIMOPTIC XE®
phthal	lmic Agen	CYMBALTA® LYRICA® SAVELLA®  ts  Agents C Anhydrase Inhibitors/Beta-B ALPHAGAN P® AZOPT® BETAXOLOL BETOPTIC S® BRIMONIDINE CARTEOLOL COMBIGAN® DORZOLAM DORZOLAM / TIMOLOL LEVOBUNOLOL	class if ICD-9 code=729.1.	BETAGAN® BETOPTIC ® COSOPT® COSOPT PF® OCUPRESS® OPTIPRANOLOL® TIMOPTIC® TIMOPTIC XE®
phthal	lmic Agen	CYMBALTA® LYRICA® SAVELLA®  ts  Agents C Anhydrase Inhibitors/Beta-B ALPHAGAN P® AZOPT® BETAXOLOL BETOPTIC S® BRIMONIDINE CARTEOLOL COMBIGAN® DORZOLAM DORZOLAM / TIMOLOL LEVOBUNOLOL METIPRANOLOL	class if ICD-9 code=729.1.	BETAGAN® BETOPTIC ® COSOPT® COSOPT PF® OCUPRESS® OPTIPRANOLOL® TIMOPTIC® TIMOPTIC XE®
phthal	Imic Agen tiglaucoma Carbonio	CYMBALTA® LYRICA® SAVELLA®  ts  Agents C Anhydrase Inhibitors/Beta-B ALPHAGAN P® AZOPT® BETAXOLOL BETOPTIC S® BRIMONIDINE CARTEOLOL COMBIGAN® DORZOLAM DORZOLAM / TIMOLOL LEVOBUNOLOL METIPRANOLOL SIMBRINZA®	class if ICD-9 code=729.1.	BETAGAN® BETOPTIC ® COSOPT® COSOPT PF® OCUPRESS® OPTIPRANOLOL® TIMOPTIC® TIMOPTIC XE®
phthal	Imic Agen tiglaucoma Carbonio	CYMBALTA® LYRICA® SAVELLA®  ts  Agents C Anhydrase Inhibitors/Beta-B ALPHAGAN P® AZOPT® BETAXOLOL BETOPTIC S® BRIMONIDINE CARTEOLOL COMBIGAN® DORZOLAM DORZOLAM DORZOLAM / TIMOLOL LEVOBUNOLOL METIPRANOLOL SIMBRINZA® TIMOLOL DROPS/ GEL SOLN	class if ICD-9 code=729.1.	BETAGAN® BETOPTIC ® COSOPT® COSOPT PF® OCUPRESS® OPTIPRANOLOL® TIMOPTIC® TIMOPTIC XE®



## **Nevada Medicaid Preferred Drug List**

	Preferred Products	PA Criteria	Non-Preferred Produ
	TRAVATAN Z®		
	ZIOPTAN®		
Ophth	nalmic Antihistamines		
	ALAWAY®		ELESTAT®
	BEPREVE®		EMADINE®
	PATADAY®		LASTACRAFT®
	ZADITOR OTC®		OPTIVAR®
			PATANOL®
Ophth	nalmic Antiinfectives		
<u> </u>	Ophthalmic Macrolides		
	ERYTHROMYCIN OINTMENT		
<u> </u>	Ophthalmic Quinolones		
	BESIVANCE®		CILOXAN®
	CIPROFLOXACIN		ZYMAXID®
	MOXEZA®		
	OFLOXACIN®		
	VIGAMOX®		
_	nalmic Antiinflammatory Agents		
<u> </u>	Ophthalmic Corticosteroids		Ia
	ALREX®		FLAREX®
	DEXAMETHASONE		FML®
	DUREZOL®		FML FORTE®
	FLUOROMETHOLONE		MAXIDEX®
	LOTEMAX®		OMNIPRED®
	PREDNISOLONE		PRED FORTE®
			PRED MILD®
L			VEXOL®
<u> </u>	Ophthalmic Nonsteroidal Antiinflam	matory Drugs (NSAIDs)	
	ACULAR®		ACUVAIL®
	ACULAR LS®		BROMDAY®
	ACULAR PF®		BROMFENAC®
	DICLOFENAC		ILEVRO®
	FLURBIPROFEN		PROLENSA®
	NEVANAC®		
Agen			
	ntiinfectives		
Ľ	Otic Quinolones		
	CIPRODEX®		
	OFLOXACIN		
	ppic Agents		
ADHD	Agents		
	AMPHETAMINE SALT	PA Required for entire class	ADDERALL®
	COMBO XR		ADDERALL XR®



## **Nevada Medicaid Preferred Drug List**

		Preferred Products	PA Criteria	Non-Preferred Products
		AMPHETAMINE SALT	Adult Form:	CONCERTA®
		СОМВО	https://www.medicaid.nv.gov/D	DAYTRANA®
		DEXMETHYLPHENIDATE	ownloads/provider/FA-68.pdf	DESOXYN®
		DEXTROAMPHETAMINE SA		DEXEDRINE®
		DEXTROAMPHETAMINE TAB		FOCALIN®
		DEXTROSTAT®	Children's Form:	KAPVAY®
		FOCALIN XR®	https://www.medicaid.nv.go	
		INTUNIV®	v/Downloads/provider/FA-	NUVIGIL®
		METADATE CD®	69.pdf	METADATE ER®
		METHYLIN®	<u> </u>	PROVIGIL®*
		METHYLIN ER®		PROCENTRA®
		METHYLPHENIDATE	* (No PA required for ICD-9	RITALIN®
		METHYLPHENIDATE ER (All	codes 347.00, 347.01,	
		forms generic extended	347.10, 347.11, 780.53 and	
		release)	780.57)	
		METHYLPHENIDATE SOL	,	
		QUILLIVANT® XR SUSP		
		RITALIN LA®		
		STRATTERA®		
		VYVANSE®		
Antide	epressan	ts		
C	Other			
	Other	BUPROPION	PA Required for members	APLENZIN®
<u> </u>	Other	BUPROPION SR	PA Required for members under 18 years old	BRINTELLIX®
<u>  (</u>	Other	BUPROPION SR BUPROPION XL		BRINTELLIX® DULOXETINE
<u>(</u>	Other	BUPROPION SR BUPROPION XL CYMBALTA®(PA not required		BRINTELLIX® DULOXETINE DESVENLAFAXINE
<u>(</u>	Other	BUPROPION SR BUPROPION XL CYMBALTA®(PA not required for ICD-9 code 729.1 or		BRINTELLIX® DULOXETINE DESVENLAFAXINE FUMARATE
<u>(</u>	Other	BUPROPION SR BUPROPION XL CYMBALTA®(PA not required for ICD-9 code 729.1 or MIRTAZAPINE		BRINTELLIX® DULOXETINE DESVENLAFAXINE FUMARATE EFFEXOR® (ALL FORMS)
<u>(</u>	Other	BUPROPION SR BUPROPION XL CYMBALTA®(PA not required for ICD-9 code 729.1 or		BRINTELLIX® DULOXETINE DESVENLAFAXINE FUMARATE
<u>(</u>	Other	BUPROPION SR BUPROPION XL CYMBALTA® (PA not required for ICD-9 code 729.1 or MIRTAZAPINE MIRTAZAPINE RAPID TABS PRISTIQ®		BRINTELLIX® DULOXETINE DESVENLAFAXINE FUMARATE EFFEXOR® (ALL FORMS) FETZIMA® FORFIVO XL®
	Other	BUPROPION SR BUPROPION XL CYMBALTA® (PA not required for ICD-9 code 729.1 or MIRTAZAPINE MIRTAZAPINE RAPID TABS PRISTIQ® TRAZODONE	· ·	BRINTELLIX® DULOXETINE DESVENLAFAXINE FUMARATE EFFEXOR® (ALL FORMS) FETZIMA® FORFIVO XL® KHEDEZLA®
	Other	BUPROPION SR BUPROPION XL CYMBALTA® (PA not required for ICD-9 code 729.1 or MIRTAZAPINE MIRTAZAPINE RAPID TABS PRISTIQ®	· ·	BRINTELLIX® DULOXETINE DESVENLAFAXINE FUMARATE EFFEXOR® (ALL FORMS) FETZIMA® FORFIVO XL® KHEDEZLA® VIIBRYD®
		BUPROPION SR BUPROPION XL CYMBALTA® (PA not required for ICD-9 code 729.1 or MIRTAZAPINE MIRTAZAPINE RAPID TABS PRISTIQ® TRAZODONE VENLAFAXINE (ALL FORMS)	under 18 years old	BRINTELLIX® DULOXETINE DESVENLAFAXINE FUMARATE EFFEXOR® (ALL FORMS) FETZIMA® FORFIVO XL® KHEDEZLA®
		BUPROPION SR BUPROPION XL CYMBALTA® (PA not required for ICD-9 code 729.1 or MIRTAZAPINE MIRTAZAPINE RAPID TABS PRISTIQ® TRAZODONE VENLAFAXINE (ALL FORMS)	under 18 years old	BRINTELLIX® DULOXETINE DESVENLAFAXINE FUMARATE EFFEXOR® (ALL FORMS) FETZIMA® FORFIVO XL® KHEDEZLA® VIIBRYD® WELLBUTRIN®
		BUPROPION SR BUPROPION XL CYMBALTA® (PA not required for ICD-9 code 729.1 or MIRTAZAPINE MIRTAZAPINE RAPID TABS PRISTIQ® TRAZODONE VENLAFAXINE (ALL FORMS)	under 18 years old  rs (SSRIs)  PA Required for members	BRINTELLIX® DULOXETINE DESVENLAFAXINE FUMARATE EFFEXOR® (ALL FORMS) FETZIMA® FORFIVO XL® KHEDEZLA® VIIBRYD® WELLBUTRIN®
		BUPROPION SR BUPROPION XL CYMBALTA® (PA not required for ICD-9 code 729.1 or MIRTAZAPINE MIRTAZAPINE RAPID TABS PRISTIQ® TRAZODONE VENLAFAXINE (ALL FORMS)  E Serotonin Reuptake Inhibitor CITALOPRAM ESCITALOPRAM	under 18 years old	BRINTELLIX® DULOXETINE DESVENLAFAXINE FUMARATE EFFEXOR® (ALL FORMS) FETZIMA® FORFIVO XL® KHEDEZLA® VIIBRYD® WELLBUTRIN®  CELEXA® FLUVOXAMINE QL
		BUPROPION SR BUPROPION XL CYMBALTA® (PA not required for ICD-9 code 729.1 or MIRTAZAPINE MIRTAZAPINE RAPID TABS PRISTIQ® TRAZODONE VENLAFAXINE (ALL FORMS)  E Serotonin Reuptake Inhibitor CITALOPRAM ESCITALOPRAM FLUOXETINE	under 18 years old  rs (SSRIs)  PA Required for members	BRINTELLIX® DULOXETINE DESVENLAFAXINE FUMARATE EFFEXOR® (ALL FORMS) FETZIMA® FORFIVO XL® KHEDEZLA® VIIBRYD® WELLBUTRIN®  CELEXA® FLUVOXAMINE QL LEXAPRO®
		BUPROPION SR BUPROPION XL CYMBALTA® (PA not required for ICD-9 code 729.1 or MIRTAZAPINE MIRTAZAPINE RAPID TABS PRISTIQ® TRAZODONE VENLAFAXINE (ALL FORMS)  Serotonin Reuptake Inhibitor CITALOPRAM ESCITALOPRAM FLUOXETINE PAROXETINE	under 18 years old  rs (SSRIs)  PA Required for members	BRINTELLIX® DULOXETINE DESVENLAFAXINE FUMARATE EFFEXOR® (ALL FORMS) FETZIMA® FORFIVO XL® KHEDEZLA® VIIBRYD® WELLBUTRIN®  CELEXA® FLUVOXAMINE QL LEXAPRO® LUVOX®
		BUPROPION SR BUPROPION XL CYMBALTA® (PA not required for ICD-9 code 729.1 or MIRTAZAPINE MIRTAZAPINE RAPID TABS PRISTIQ® TRAZODONE VENLAFAXINE (ALL FORMS)  E Serotonin Reuptake Inhibitor CITALOPRAM ESCITALOPRAM FLUOXETINE PAROXETINE PEXEVA®	under 18 years old  rs (SSRIs)  PA Required for members	BRINTELLIX® DULOXETINE DESVENLAFAXINE FUMARATE EFFEXOR® (ALL FORMS) FETZIMA® FORFIVO XL® KHEDEZLA® VIIBRYD® WELLBUTRIN®  CELEXA® FLUVOXAMINE QL LEXAPRO® LUVOX® PAXIL®
		BUPROPION SR BUPROPION XL CYMBALTA® (PA not required for ICD-9 code 729.1 or MIRTAZAPINE MIRTAZAPINE RAPID TABS PRISTIQ® TRAZODONE VENLAFAXINE (ALL FORMS)  Serotonin Reuptake Inhibitor CITALOPRAM ESCITALOPRAM FLUOXETINE PAROXETINE	under 18 years old  rs (SSRIs)  PA Required for members	BRINTELLIX® DULOXETINE DESVENLAFAXINE FUMARATE EFFEXOR® (ALL FORMS) FETZIMA® FORFIVO XL® KHEDEZLA® VIIBRYD® WELLBUTRIN®  CELEXA® FLUVOXAMINE QL LEXAPRO® LUVOX® PAXIL® PROZAC®
		BUPROPION SR BUPROPION XL CYMBALTA® (PA not required for ICD-9 code 729.1 or MIRTAZAPINE MIRTAZAPINE RAPID TABS PRISTIQ® TRAZODONE VENLAFAXINE (ALL FORMS)  E Serotonin Reuptake Inhibitor CITALOPRAM ESCITALOPRAM FLUOXETINE PAROXETINE PEXEVA®	under 18 years old  rs (SSRIs)  PA Required for members	BRINTELLIX® DULOXETINE DESVENLAFAXINE FUMARATE EFFEXOR® (ALL FORMS) FETZIMA® FORFIVO XL® KHEDEZLA® VIIBRYD® WELLBUTRIN®  CELEXA® FLUVOXAMINE QL LEXAPRO® LUVOX® PAXIL®



## **Nevada Medicaid Preferred Drug List**

			Preferred Products	PA Criteria	Non-Preferred Products
		Atunical		PA Criteria	Non-Preferred Products
		Atypical	Antipsychotics	DA Daniinal fan Aasaandan	CLOZADU ®
			ABILIFY®	PA Required for Ages under	CLOZARIL®
			CLOZAPINE	18 years old	FAZACLO®
			FANAPT®		GEODON®
			LATUDA®	PA Form:	INVEGA®
			OLANZAPINE	https://www.medicaid.nv.gov/D	
			QUETIAPINE	ownloads/provider/FA-70.pdf	SEROQUEL®
			RISPERIDONE		ZYPREXA®
			SAPHRIS®		
			SEROQUEL XR®		
			ZIPRASIDONE		
	Anxi	olytics, Se	datives, and Hypnotics		
			ESTAZOLAM	*(PA not required for ICD-9	AMBIEN®
			FLURAZEPAM	code 307.42)	AMBIEN CR®
			ROZEREM® *	PA Required for members	DORAL®
			TEMAZEPAM	under 18 years old	EDLUAR®
			TRIAZOLAM		INTERMEZZO®
			ZOLPIDEM		LUNESTA®
					SILENOR®
					SOMNOTE®
					SONATA®
					ZALEPLON
					ZOLPIDEM CR
					ZOLPIMIST®
Resp	oirat	ory Agen	ts		
	Nasa	l Antihista	amines		
			ASTEPRO®		AZELASTINE
			DYMISTA®		
			PATANASE®		
	Resp	iratory Ar	ntiinflammatory Agents		
		Leukotri	ene Receptor Antagonists		
			MONTELUKAST		ACCOLATE®
			ZAFIRLUKAST		SINGULAIR®
	Respiratory Corticosteroids				
		-	ASMANEX®	*No PA required if < 4 years	AEROSPAN HFA®
			BUDESONIDE NEBS*	old	ALVESCO®
			FLOVENT DISKUS® QL		ARNUITY ELLIPTA®
			FLOVENT HFA® QL		
			PULMICORT FLEXHALER®		
			PULMICORT RESPULES®*		
			QVAR®		
		Nasal Co	orticosteroids	<u> </u>	
			FLUTICASONE		BECONASE AQ®
			NASONEX®		FLONASE®
1 1			1	I	. 131



## **Nevada Medicaid Preferred Drug List**

	Preferred Prod	ucts PA Criteria	Non-Preferred Products
			FLUNISOLIDE
			NASACORT AQ®
			OMNARIS®
			QNASL®
			RHINOCORT AQUA®
			TRIAMCINOLONE ACETONIDE
			VERAMYST®
			ZETONNA®
	Phosphodiesterase Type 4 Inh		
Po	DALIRESP® QL espiratory Antimuscarinics	PA Required	
Ke	ANORO ELLIPTA®	Only one agent per 30 da	vs is INCRUSE FLUDTA®
	COMBIVENT RESPIMA		SPIRIVA RESPIMAT®
	IPRATROPIUM/ALBU	TEROL	TUDORZA®
	NEBS QL		
	IPRATROPIUM NEBS		
	SPIRIVA®		
Re	spiratory Beta-Agonists	Access	
	Long-Acting Respiratory Beta-		DDOV/ANIA®
	ARCAPTA NEOHALER		BROVANA®
	FORADIL®		PERFOROMIST® SOLUTION
			FOR INHALATION
	SEREVENT DISKUS® o		STRIVERDI RESPIMAT®
	Short-Acting Respiratory Beta		
	ALBUTEROL NEB/SOL	N * PA required	MAXAIR AUTOHALER®
	PROVENTIL® HFA		VENTOLIN HFA®
	PROAIR® HFA		LEVALBUTEROL
	XOPENEX® HFA* QL		
	XOPENEX® Solution*	QL	
Re	spiratory Corticosteroid/Long-Actir	ng Beta-Agonist Combinations	
1	ADVAIR DISKUS®		BREO ELLIPTA®
1	ADVAIR HFA®		
	DULERA®		
	SYMBICORT®		
xicol	logy Agents		
An	ntidotes NEW		
	Opiate Antagonists NEW		
	EVZIO ® NEW	* Injectable can be used	
	NALOXONE NEW	intranasally with nasal	
		atomizer	
Su	bstance Abuse Agents	<u></u>	
	Mixed Opiate Agonists/Antag	onists	
	BUNAVAIL®	PA Required for class	BUPRENORPHINE/NALOXONE

Tab: References

- 2. Standard Preferred Drug List Exception Criteria Drugs that have a "non-preferred" status are a covered benefit for recipients if they meet the coverage criteria.
- a. Coverage and Limitations
- 1. Allergy to all preferred medications within the same class;
- 2. Contraindication to or drug-to-drug interaction with all preferred medications within the same class;
- 3. History of unacceptable/toxic side effects to all preferred medications within the same class;
- 4. Therapeutic failure of two preferred medications within the same class.
- 5. If there are not two preferred medications within the same class therapeutic failure only needs to occur on the one preferred medication;
- 6. An indication which is unique to a non-preferred agent and is supported by peer-reviewed literature or a FDA-approved indication;
- 7. Antidepressant Medication Continuity of Care.
  Recipients discharged from acute mental health facilities on a nonpreferred antidepressant will be allowed to continue on that drug for up to 90 days following discharge. After 90 days, the recipient must meet one of the above five (5) PDL Exception Criteria; or
- 8. For atypical or typical antipsychotic, anticonvulsant and antidiabetic medications the recipient demonstrated therapeutic failure on one preferred agent.
- b. Prior Authorization forms are available at: http://www.medicaid.nv.gov/providers/rx/rxforms/aspx.

## NRS 422.4025 List of preferred prescription drugs used for Medicaid program; list of drugs excluded from restrictions; role of Pharmacy and Therapeutics Committee; availability of new pharmaceutical products and products for which there is new evidence. [Effective through June 30, 2015.]

- 1. The Department shall, by regulation, develop a list of preferred prescription drugs to be used for the Medicaid program.
- 2. The Department shall, by regulation, establish a list of prescription drugs which must be excluded from any restrictions that are imposed on drugs that are on the list of preferred prescription drugs established pursuant to subsection 1. The list established pursuant to this subsection must include, without limitation:
- (a) Prescription drugs that are prescribed for the treatment of the human immunodeficiency virus or acquired immunodeficiency syndrome, including, without limitation, protease inhibitors and antiretroviral medications;
  - (b) Antirejection medications for organ transplants;
  - (c) Antihemophilic medications; and
- (d) Any prescription drug which the Committee identifies as appropriate for exclusion from any restrictions that are imposed on drugs that are on the list of preferred prescription drugs.
  - 3. The regulations must provide that the Committee makes the final determination of:
- (a) Whether a class of therapeutic prescription drugs is included on the list of preferred prescription drugs and is excluded from any restrictions that are imposed on drugs that are on the list of preferred prescription drugs;
- (b) Which therapeutically equivalent prescription drugs will be reviewed for inclusion on the list of preferred prescription drugs and for exclusion from any restrictions that are imposed on drugs that are on the list of preferred prescription drugs;
- (c) Which prescription drugs should be excluded from any restrictions that are imposed on drugs that are on the list of preferred prescription drugs based on continuity of care concerning a specific diagnosis, condition, class of therapeutic prescription drugs or medical specialty; and
- (d) The criteria for prescribing an atypical or typical antipsychotic medication, anticonvulsant medication or antidiabetic medication that is not on the list of preferred drugs to a patient who experiences a therapeutic failure while taking a prescription drug that is on the list of preferred prescription drugs.
- 4. Except as otherwise provided in this subsection, the list of preferred prescription drugs established pursuant to subsection 1 must include, without limitation, every therapeutic prescription drug that is classified as an anticonvulsant medication or antidiabetic medication that was covered by the Medicaid program on June 30, 2010. If a therapeutic prescription drug that is included on the list of preferred prescription drugs pursuant to this subsection is prescribed for a clinical indication other than the indication for which it was approved as of June 30, 2010, the Committee shall review the new clinical indication for that drug pursuant to the provisions of subsection 5.
- 5. The regulations adopted pursuant to this section must provide that each new pharmaceutical product and each existing pharmaceutical product for which there is new clinical evidence supporting its inclusion on the list of preferred prescription drugs must be made available pursuant to the Medicaid program with prior authorization until the Committee reviews the product or the evidence.
- 6. The Medicaid program must make available without prior authorization atypical and typical antipsychotic medications that are prescribed for the treatment of a mental illness, anticonvulsant medications and antidiabetic medications for a patient who is receiving services pursuant to Medicaid if the patient:
- (a) Was prescribed the prescription drug on or before June 30, 2010, and takes the prescription drug continuously, as prescribed, on and after that date;
  - (b) Maintains continuous eligibility for Medicaid; and
  - (c) Complies with all other requirements of this section and any regulations adopted pursuant thereto.
  - (Added to NRS by 2003, 1317; A 2010, 26th Special Session, 36; 2011, 985)

## NRS 422.4025 List of preferred prescription drugs used for Medicaid program; list of drugs excluded from restrictions; role of Pharmacy and Therapeutics Committee; availability of new pharmaceutical products and products for which there is new evidence. [Effective July 1, 2015.]

- 1. The Department shall, by regulation, develop a list of preferred prescription drugs to be used for the Medicaid program.
- 2. The Department shall, by regulation, establish a list of prescription drugs which must be excluded from any restrictions that are imposed on drugs that are on the list of preferred prescription drugs established pursuant to subsection 1. The list established pursuant to this subsection must include, without limitation:
- (a) Atypical and typical antipsychotic medications that are prescribed for the treatment of a mental illness of a patient who is receiving services pursuant to Medicaid;

- (b) Prescription drugs that are prescribed for the treatment of the human immunodeficiency virus or acquired immunodeficiency syndrome, including, without limitation, protease inhibitors and antiretroviral medications;
  - (c) Anticonvulsant medications;
  - (d) Antirejection medications for organ transplants;
  - (e) Antidiabetic medications;
  - (f) Antihemophilic medications; and
- (g) Any prescription drug which the Committee identifies as appropriate for exclusion from any restrictions that are imposed on drugs that are on the list of preferred prescription drugs.
  - 3. The regulations must provide that the Committee makes the final determination of:
- (a) Whether a class of therapeutic prescription drugs is included on the list of preferred prescription drugs and is excluded from any restrictions that are imposed on drugs that are on the list of preferred prescription drugs;
- (b) Which therapeutically equivalent prescription drugs will be reviewed for inclusion on the list of preferred prescription drugs and for exclusion from any restrictions that are imposed on drugs that are on the list of preferred prescription drugs; and
- (c) Which prescription drugs should be excluded from any restrictions that are imposed on drugs that are on the list of preferred prescription drugs based on continuity of care concerning a specific diagnosis, condition, class of therapeutic prescription drugs or medical specialty.
- 4. The regulations must provide that each new pharmaceutical product and each existing pharmaceutical product for which there is new clinical evidence supporting its inclusion on the list of preferred prescription drugs must be made available pursuant to the Medicaid program with prior authorization until the Committee reviews the product or the evidence.

(Added to NRS by 2003, 1317; A 2010, 26th Special Session, 36; 2011, 985, effective July 1, 2015)

# Definition of "Therapeutic Alternative"

A "Therapeutic Alternative" is defined by the AMA as: "Drug products with different chemical structures but which are of the same pharmacological and/or therapeutic class and usually can be expected to have similar therapeutic effects and adverse reaction profiles when administered to patients in therapeutically equivalent doses."



# STATE OF NEVADA DEPARTMENT OF HEALTH AND HUMAN SERVICES DIVISION OF HEALTH CARE FINANCING AND POLICY

RICHARD WHITLEY Interim Director

LAURIE SQUARTSOFF Administrator

1100 E. William Street, Suite 101 Carson City, Nevada 89701

www.dhcfp.nv.gov

# Nevada Medicaid **P&T** Committee. **Draft Meeting Minutes**

The Division of Health Care Financing and Policy (DHCFP) P&T Committee. conducted a public meeting on March 26, 2015 beginning at 1:00 pm at the following location:

> South Point Casino/Hotel 9777 Las Vegas Blvd. S. Las Vegas, NV 89183

#### **Committee. Members Present:**

Mark Decerbo, Pharm.D.; David Fluitt, RPh; Shamim Nagy, MD; Weldon Havins, MD; Joseph Adashek, MD; Bill Evans, MD; Mike Hautekeet, RPh; Adam Zold, Pharm.D.

#### **Committee. Members Absent:**

Amir Qureshi, MD; Evelyn Chu, Pharm.D.

#### Others Present:

#### **DHCFP:**

Coleen Lawrence, Chief, Program Services; Mary Griffith, RN, Pharmacy Services Specialist; Shannon Richards, Deputy Attorney General;

#### **HPES:**

Beth Slamowitz, Pharm.D.

#### Catamaran:

Carl Jeffery, Pharm.D., Kevin Whittington, RPh

#### Others:

Pamela Vincent, Indivio; Barbara Glover, CF Center of Southern NV; Julia Harder, AZ; Caroline Nguyen, AZ; Pat Wiseman, AZ; Anne Marie Licos, AZ; Theresa Beukert, Eisai; Charlie Collins, Gilead; Lovell Robinson, Abbvie; Vicky Voss, Salix; Tom O'Connor, Novartis; Becky Gonzales, Viiv Healthcare; Brad Willie, Novartis; Deron Grothe, Teva; Gregg Gittus, Alkerines; Marykay Queener, J&J; Charissa Anne, J&J; Sergio Gonzalez, Takeda; Marcus Laughlin, BI; Kirk B Lane, UT; Cynthia Patterson, BDSI; Bob

Gustafson, Lundbeck; David Melikian, Mallinckrodt; Wendy Joles, Mallinckrodt; Lee Marks, Orexo; Rupa Shah, Purdue, Samantha Min, Otsuka; Shelby Foral, Mylan; Lee Stont, Chesi; Chris Holtzer, Abbvie; Rob Bigham, Shire; George Yasutake, Actelion; Scott Larson, BMS; Melissa Walsh, Novartis; Akshaya Patel, Mylan; Betty Chan, Gilead; Phil Walsh, Sunovion; Berlain Aloune, Marck; Sandy Sierawski, Pfizer

#### I. CALL TO ORDER AND ROLL CALL

## Meeting called to order at 1:13PM

#### **Roll Call**

Joseph Adashek Mike Hautekeet

**David Fluit** 

**Shannon Richards** 

Shamim Nagy

Weldon Havins

Bill Evans

Adam Zold

Mark Decerbo

Coleen Lawrence - DHCFP

Mary Griffith - DHCFP

Beth Slamowitz - HP

Kevin Whittington - Catamaran

Carl Jeffery - Catamaran

#### II. PUBLIC COMMENT

No Public Comment.

III. FOR POSSIBLE ACTION: Review and approval of the November 13, 2014 meeting minutes.

Voted – Ayes across the Committee.

Motion approved.

#### IV. STATUS UPDATE BY DHCFP – Coleen Lawrence

**Update for Preferred Drug List** – Yesterday (03/25/15) SV 422, NV Medicaid's budget bill regarding the preferred drug list, was released. The goal was to eliminate the "sunset expiration" on the current NRS 422.4025. That is where the preferred drug list regulation lays for the Division of Healthcare Finance and Policy. The Sunset Bill allows us to manage atypical and typical classes of drugs. If the bill does not go forward, effective 07/01/15, the Division will no longer be able to manage atypical and typical psychotropic medications. The bill that was submitted requests that the sunset be eliminated to allow

the Division to continue to manage this drug list. The Division, along with stakeholders, and the P&T Committee, feels that they have been very transparent since the inception of the PDL in 2003 and implementation in 2004. They have been able to successfully manage the preferred drug list without hampering or impeding access to care for any Medicaid recipients.

There has been discussion that instead of eliminating the sunset timeframe, that it may extended, which happened in the last legislative session. The sunset language was postponed from 2013 to 2015. Due to negotiations, it may be extended again rather than eliminated. With an extension, we would be able to continue to manage the atypical and typical antipsychotic medications on the preferred drug list and the regulation would continue to read as it does today.

The sunset language has nothing to do with the Committee itself, it just allows us to manage the atypical and typical medications on the preferred drug list. If the language remains with no extension, or elimination, it would become a prohibited class that the Division would not be allowed to manage on the preferred drug list. They would still be accessible, but not managed on the preferred drug list. The possible extension length is unknown at this time. Coleen will keep the Committee. members upto-date as this develops.

PDL Formulary – Overarching goal through the Division to streamline processes and different aspects of the benefit plans between Fee-For-Service and Managed Care. The PDL has received the most feedback from physicians and providers. We cannot have the exact same formulary for both FFS and MC, but we can have the same look and feel between the two. This will result in less effort to look at and review the two because the reviewers will be used to the same look and their eyes will be trained. HP and Catamaran have reworked and created new Fee-For-Service formulary to match the existing Managed Care formulary. Draft formulary was provided to the Committee. Carl Jeffery of Catamaran suggested that the Committee. provide feedback on the formulary and is open to suggestions for any needed changes and recommendations. Beth Slamowitz noted the addition of indicators for quantity limits, age limits, diagnosis codes, PA codes etc. This was a result of changing the formulary to read in a very similar way to the existing Managed Care formularies.

**Committee members reappointment** – Several members are up for reappointment. Coleen advised that reappointments do not go through her office, but rather the Governor's office. Reappointments will need to be completed before the next Committee. meeting in June 2015.

Discussion / Comment: None

V. <u>FOR POSSIBLE ACTION</u>: Discussion of Medicaid Services Manual Chapter 1200 regarding preferred antidepressants

**Carl Jeffery – Catamaran** – Medicaid Services Manual Chapter 1200 dictates what people need to move to a non-preferred agent. The PDL Exception Criteria was presented and Carl noted that in the list of criteria, #7 is not a good indicator of Continuity of Care due to the possibility that a patient could be taken off their medication after 90 days or be forced to switch to something else.

Carl asked the Committee for their opinions on changing the wording for Criteria #7. Possibly removing the 90 day requirement and saying if the patient comes out of an acute care hospital stabilized on meds, they can continue on those meds indefinitely. These same criteria are true for atypical antipsychotics, anticonvulsants, and antidiabetic medications. The wording is odd that they called out only antidepressants with these criteria.

Coleen added that maybe there should be an institutional clause added to the criteria. Institutional Continuity of Care. She asked the Committee if they want the patients after 90 days to have to change to a PDL drug or do they want them to continue with the regimen they have. For example, one suggestion, for continuity of care from discharge from an institution, the recipient may be grandfathered on that medication. The suggestion is to change the class and the timeframe. In the very beginning, antidepressants were the original to be reviewed. Atypical and typical were not being reviewed. The antidepressant review was deferred over to the DUR Board. The DUR Board made the first review on this. The goal is Continuity of Care from discharge from an institution. Coleen suggested that the wording be changed to eliminate the distinguishing factor of being a specific class of psychotropic medication and the timeframe. Our Senior Deputy Attorney General wants the change to come through the P&T Committee..

**MH:** A continuity of care clause for psychotropic medications for discharge from an institution, grandfather those patients who have been discharged from an institution by allowing them to remain on their discharge regimen medication even after the initial 90 days.

Motion seconded., JA.

Committee voted: Ayes across the Committee.

Motion approved.

#### VI. NEW DRUG CLASSES

## A. AGENTS USED TO TREAT OPIOID ADDICTION

1. **Public Comment: Dr. Pam Vincent** – Indivior – presented some important changes in the prescribing information that occurred last spring for Suboxone sublingual **No questions from the Committee.** 

**Public Comment - Lee Marx:** State Government Executive with Orexo – Manufacturer of Zubsolv – a drug under a new drug class being considered today. Mr. Marx is asking to include Zubsolv as a preferred drug on the State's PDL. He presented a hand-out to the Committee.

**Question from Committee:** When Zubsolv is prescribed, does the physician have to have an X number?

**Marx:** Yes, when it is being used in the treatment of opioid dependency. **Committee. member:** This can be circumvented when a prescriber adds the amount and

"As needed for pain".

**Marx:** Yes, a physician can write whatever prescription they want, so they can write for pain.

**Question from Committee:** As a pharmacist, we are only allowed to dispense the products if the physician has an X number, or if the directions state specifically "As needed for pain." So any physician can write the prescription, and there is no control. We don't know who it is for. We don't know if it's for a dependency, or is it just for pain?

**Marx:** We would support the motion for any Zubsolv product, for this class of drug, in this category, to be only used for opioid dependency.

**Question from Committee.:** Could we attach a certain ICD-9 code to allow this drug to be used for dependency rather than for pain?

Marx: I would ask the State of Nevada to add that specification.

Coleen covered the meeting ground rules.

2. **Public Comment - Cynthia Patterson – Medical Science Liaison with BioDelivery Sciences International:** Speaking to the rationale regarding access of Bunavail to the appropriate Nevada Medicaid patients.

No questions from the Committee.

3. **Drug Class Review Presentation** – Catamaran – Carl Jeffery - 4 agents used to treat opioid addiction – Suboxone, Bunavail, Subsolv, and Buprenorphine/Naloxone. Catamaran recommends that these drugs be considered clinically and therapeutically equivalent.

**DF, Motion:** Approval of all agents in this class being considered clinically and therapeutically equivalent.

Motion seconded.

Committee Voted: Ayes across the Committee.

Motion approved.

Catamaran recommends that the Suboxone and the Bunavail be made preferred and then the Buprenorphine/Naloxone and Zubsolv be made non-preferred on the PDL. The reason for this is that the Suboxone has the gross market share at this point. To shift that would be overtly difficult and the Bunavail because it has the abuse deterrent technology in it.

**Question from the Committee:** Do all of them still require Prior Authorization? **Carl:** Yes, they all still require Prior Authorization.

**Question for the Committee:** We've seen with some of these drugs that they maybe more tolerant by patients. Is this reflected in the success rate of treatment plans?

**Carl:** There haven't been any reports of patients dropping out of treatment due to how the medication is administered (holding pill under tongue vs. film).

**Question from the Committee:** You have to get a Prior Authorization for either preferred or non-preferred, so what is the difference?

**Carl:** For the non-preferred, you'd have to meet both criteria. You'd have to meet the clinical criteria and the non-preferred criteria. In essence, to get Zubsolv, if this motion were to go through, which is what we recommend, they would have to meet their criteria which is in the chapter 1200 designed by the DUR Board. In addition, they would have to try or have some contraindication as to why they can't take the two preferred agents.

**Motion:** Approve the drug preferred/non-preferred as presented.

Motion seconded.

**Committee Voted: Ayes Across the Committee.** 

Motion approved.

#### B. INHALED AMINOGLYCOSIDES FOR THE TREATMENT OF CYSTIC FIBROSIS

1. **Public Comment:** None.

**Drug Class Review Presentation** – Catamaran – Tobramycin is the only drug currently being reviewed today. There are a couple different dosage forms and that is where they differ. Three agents are nebulized products and then there is the addition of the Tobi Podhaler. Catamaran recommends to consider these all clinically and therapeutically equivalent. No head-to-head trials have seen one agent over the other.

Questions: None.

**Motion:** Consider all drugs in the class clinically and therapeutically equivalent.

Motion seconded.

Committee. Voted: Ayes Across the Committee.

Motion approved.

Catamaran's recommendation is to accept all drugs in this class as preferred. This is simply to provide access to this vulnerable population.

Questions: None.

**Motion:** Approve all drugs in this class as preferred.

Motion seconded.

**Committee Voted:** 7 Aye.

1 Nay.

Motion approved.

#### VII. ESTABLISHED DRUG CLASSES

#### A. GASTROINTESTINAL AGENTS: PANCREATIC ENZYMES

1. Public Comment – Barbara Glover – Cystic fibrosis Coordinator for the CF Center Southern Nevada: Committee. was given handout. Presentation about pancreatic enzymes. Asks that ALL enzymes be added to the PDL.

Question from Committee: Have you had trouble getting the non-preferred enzymes? Glover: No trouble, asking as preemptive. Are there any on the non-preferred side that you see being used so much that it would be difficult to get the PA? Glover: The ones that are non-preferred that are written more are Pancreaze and Ultresa.

2. **Drug Class Review Presentation** – Catamaran – The reason we brought this class up is because it was recommended in the last meeting. There are no recommendations from Catamaran to change the preferred list. We recommend that all drugs be considered clinically and therapeutically equivalent.

Questions: None.

Motion: Consider all drugs in the class clinically and therapeutically equivalent.

Motion seconded.

Committee. Voted: Ayes Across the Committee.

Motion approved.

VIII. ESTABLISHED DRUG CLASSES BEING REVIEWED DUE TO THE RELEASE OF NEW DRUGS.

- A. ANALGESICS: LONG ACTING NARCOTICS
  - 1. Public Comment – Sandy Sierawski – Pharmacist in State of Nevada: – Pfizer in Medical Division - She presented on prescription misuse and abuse of opioids in this drug class. She provided a handout to the Committee. with warnings and indications for Embeda.

Public Comment – Rupa Shaw: Medical Science Liaison Purdue Pharma – presentation on Hysingla ER. She went over warnings and indications, and provided the Committee with a handout.

Public Comment - David Malickian: Director of Global Medical Affairs - Mallinckrodt Pharmaceuticals presented on Xartemis XR. This drug was placed in the category of long acting opioids, but the FDA does not consider it a long acting opioid.

Question from the Committee: Are you suggesting that we remove it from long-acting opioids?

Malickian: Yes.

**2. Drug Class Review Presentation** – Catamaran – presented drugs, makeup, warnings, indications, and tiers.

Questions: None.

**Motion:** Consider all drugs in the class clinically and therapeutically equivalent.

Motion seconded.

**Committee Voted: Ayes Across the Committee.** 

Motion approved.

Catamaran's recommendation is to make the two new drugs on the market, Embeda and Hysingla ER non-preferred at this time to see what happens with the market.

Questions: None.

**Motion:** Motion to approve drugs that Catamaran recommended as preferred, but bring back the AD drugs for discussion and consideration next time.

Motion seconded.

**Committee Voted:** Ayes across the Committee.

Motion approved.

- B. DIABETIC AGENTS: SGLT-2 INHIBITORS
  - 1. **Public Comment Bill O'Neill:** Jardiance He discussed warnings, indications, and study results. He requested that Jardiance be moved to preferred.

**Question from the Committee:** Do you see an A1C difference between Jardiance and other drugs in the category?

O'Neill: Similar to Invokana.

**Public Comment - Caroline Winn:** Pharmacist AstraZenica — Medical Science Liaison. She presented on Xigduo XR. She discussed makeup, warnings, indications, and study results. She requested that Xigduo XR be added to the preferred drug list.

**Public Comment – Mary Kay Queener:** Medical Science Liaison with Jannssen, Invokana and Invokamet. She gave an update regarding warnings and indications. She encouraged the Committee to add Invokamet to the PDL.

2. **Drug Class Review Presentation** – Catamaran – Reviewing Xigduo XR – Dr. Jeffery discussed studies. Catamaran recommended to the Committee to consider all drugs in the class clinically and therapeutically equivalent.

Questions: None.

**Motion:** Consider all drugs in the class clinically and therapeutically equivalent.

Motion seconded.

Committee Voted: Ayes Across the Committee.

Motion approved.

Catamaran recommended to make the new Xigduo XR non-preferred and keep the rest the same because each product in the combination is available independently.

Questions: None.

Motion: Approve Catamaran's recommendation.

Motion seconded.

Committee Voted: Ayes across the Committee.

Motion approved.

- C. DIABETIC AGENTS: INCRETIN MIMETICS
  - 1. **Public Comment:** None.
  - 2. **Drug Class Review Presentation** Catamaran –The new drug in the class is Trulicity. Dr. Jeffery went over dosage, administration, and clinical information.

Questions: None.

**Motion:** Consider all drugs in the class clinically and therapeutically equivalent.

Motion seconded.

**Committee Voted: Ayes Across the Committee.** 

Motion approved.

Catamaran's recommendation is that the new agent Trulicity be considered non-preferred and keep the rest of the medications the same.

Questions: None.

**Motion:** Approve all drugs in this class as preferred.

Motion seconded.

Committee Voted: Ayes across the Committee.

Motion approved.

#### D. DIABETIC AGENTS: OTHER AGENTS

1. **Public Comment - Dr. Alex Morray PhD,** for Cycloset. He discussed makeup, warnings, indications, and the study results.

**Drug Class Review Presentation** – Catamaran – Dr. Jeffery discussed Cycloset, and the study results. Catamaran recommended that these drugs in the class be considered clinically and therapeutically equivalent.

Questions: None.

Motion: Consider all drugs in the class clinically and therapeutically equivalent.

Motion seconded.

**Committee Voted: Ayes Across the Committee.** 

Motion approved.

Catamaran's recommendation is to make Cycloset non-preferred.

Questions: None.

**Motion:** Make Cycloset non-preferred.

Motion seconded.

Committee Voted: 6 Ayes. 2 Nays.

Motion approved.

- E. RESPIRATORY: INHALED ANTICHOLINERGIC AGENTS
  - 1. **Public Comment Bill O'Neill:** Spiriva Respimat. He discussed the Respimat device, requesting the Committee consider putting the Respimat device on the PDL.

**Question from the Committee:** Do you have the studies that show less hospitalizations with the Spiriva medication?

O'Neill: Yes.

**Public Comment - Julia Harder,** Pharmacist, AstraZeneca. She discussed Tudorza., giving an overview including clinical data. She provided indications, warnings, and studies, and requested Tudorza be included on the PDL.

2. **Drug Class Review Presentation** – Catamaran – Dr. Jeffery discussed the two new agents, Incruse Ellipta and Spiriva Respimat. He gave an overview of studies, indications, and warnings. Catamaran recommends that the agents in this class be considered clinically and therapeutically equivalent.

Questions: None.

Motion: Consider all drugs in the class clinically and therapeutically equivalent.

Motion seconded.

**Committee. Voted:** Ayes Across the Committee.

Motion approved.

Catamaran's recommendation is the Spiriva Respimat and the Incruse Ellipta be considered non-preferred and the rest stay the same.

Questions: None.

Motion: Accept Catamaran's recommendations for the PDL as indicated.

Motion seconded.

Committee Voted: Ayes across the Committee.

Motion approved.

F. RESPIRATORY: LONG ACTING BETA ADRENERGICS

1. **Public Comment – Bill O'Neill** discussed Striverdi Respimat.

**Public Comment – Pharmacist Akshaya Patel** for Mylan discussed Performist. It is not listed on the PDL on either the preferred or the non-preferred side. An overview was presented including an overview of the drug, warnings, indications, and study results.

2. Drug Class Review Presentation – Catamaran – Dr. Jeffery discussed drugs in this class. He gave study results, warnings, and indications. Catamaran would like to recommend that all drugs in this class be considered clinically and therapeutically equivalent with the addition of the Performist.

Questions: None.

**Motion:** Consider all drugs in the class clinically and therapeutically equivalent with the addition of Performist.

Motion seconded.

**Committee Voted: Ayes Across the Committee.** 

Motion approved.

Catamaran's recommendation is to include the Striverdi and Performist as non-preferred and keep the rest of the class the same.

Questions: None.

**Motion:** Accept Catamaran's recommendations for Striverdi and Perfomist as non-preferred and keep the rest of the class the same.

Motion seconded.

Committee Voted: Ayes across the Committee.

Motion approved.

- G. RESPIRATORY: INHALED CORTICOSTEROIDS/NEBS
  - 1. Public Comment None
  - 2. Drug Class Review Presentation Catamaran Dr. Jeffery discussed the old and new products on the market. He presented indications, warnings, and study results. Catamaran recommends that all agents in this class of drugs be considered clinically and therapeutically equivalent.

Questions: None.

Motion: Consider all drugs in the class clinically and therapeutically equivalent.

Motion seconded.

**Committee Voted: Ayes Across the Committee.** 

Motion approved.

Catamaran's recommendation is to make Arunuty Ellipta and Aerospan HFA non-preferred and leave all other drugs the same.

Questions: None.

Motion: Accept Catamaran recommendations.

Motion seconded.

Committee voted: Ayes across the Committee.

Motion approved.

#### H. PULMONARY ARTERIAL HYPERTENSION: ORAL AGENTS

1. **Public Comment – Kirk B. Lane,** UT, discussed Orenitram. He provided studies, warnings, indications, and dose information. He requested Orenitram be placed on the PDL.

**Public Comment – Dr. George Yasutake,** Actelion discussed Opsumit , including studies and outcomes.

2. Drug Class Review Presentation – Catamaran – Dr. Jeffery discussed drugs in this drug class including drug trials. Catamaran recommended that the drugs in this class be considered clinically and therapeutically equivalent.

Questions: None.

Motion: Consider all drugs in the class clinically and therapeutically equivalent.

Motion seconded.

**Committee Voted: Ayes Across the Committee.** 

Motion approved.

Catamaran's recommendation is to consider the new product Orenitram as non-preferred and keep the rest of the drugs on the list as is.

Questions: None.

Motion: Approve Catamaran's recommendation.

Motion seconded.

Committee voted: Ayes Across the Committee.

Motion approved.

### I. ANTIEMETICS: ORAL, 5-HT3S

1. **Public Comment – Theresa Beukert**, Eisai Pharmaceuticals, discussed the makeup, dosage, warning, studies, and indications for Akynzeo .

2. Drug Class Review Presentation – Catamaran – Dr Jeffery discussed Akynzeo. Catamaran made the recommendation that the drugs in this class be considered clinically and therapeutically equivalent.

Questions: None.

Motion: Consider all drugs in the class clinically and therapeutically equivalent.

Motion seconded.

Committee Voted: Ayes Across the Committee.

Motion approved.

Catamaran's recommendation is to make Akynzeo non-preferred and leave the other drugs as they are.

Questions: None.

Motion: Approve Catamaran's recommendations.

Motion seconded.

Committee Voted: Ayes Across the Committee.

Motion approved.

- J. GASTROINTESTINAL AGENTS: ULCERATIVE COLITIS
  - 1. **Public Comment Ed Himenson,** discussed Apriso, including indications, dosage, makeup, studies, and warnings.
  - 2. Drug Class Review Presentation Catamaran Dr. Jeffery discussed Colazal and Giazo, as well as Balsalazide. He discussed studies, the differences between the drugs, and the dosages. Catamaran made the recommendation that the drugs in this class be considered clinically and therapeutically equivalent.

Questions: None.

Motion: Consider all drugs in the class clinically and therapeutically equivalent.

Motion seconded.

Committee Voted: Ayes Across the Committee.

Motion approved.

Catamaran's recommendation is to consider the generic Balsalazide as preferred and keep Colazal and Giazo as non-preferred.

Questions: None.

Motion: Approve Catamaran's recommendation.

Motions seconded.

**Committee Voted: Ayes Across the Committee.** 

Motion approved.

## K. ANDROGENIC AGENTS

#### 2. **Public Comment** – None.

Drug Class Review Presentation – Catamaran –Dr. Jeffery discussed Striant, the application, dosage, and efficacy. Catamaran makes the recommendation that the drugs in this class be considered clinically and therapeutically equivalent.

Questions: None.

**Motion:** Consider all drugs in the class clinically and therapeutically equivalent.

Motion seconded.

Committee Voted: Ayes Across the Committee.

Motion approved.

Catamaran's recommendation is to make Striant non-preferred and keep the rest of the list as is.

Questions: None.

Motion: Approve Catamaran's recommendation.

Motion seconded.

Committee Voted: Ayes across the Committee.

Motion approved.

- L. HEPATITIS C AGENTS ANTIVIRALS: HEPATITIS C POLYMERASE INHIBITORS/COMBINATIONS
  - 1. Public Comment None.
  - 2. Drug Class Review Presentation Catamaran Dr. Jeffery discussed Harvoni and Viekira Pak. He provided an overview of Hep-C. And he discussed indications, dosage, and guidelines of Harvoni and Viekira Pak. Catamaran makes the recommendation that the drugs in this class be considered clinically and therapeutically equivalent.

Questions: None.

Motion: Consider all drugs in the class clinically and therapeutically equivalent.

Motion seconded.

**Committee** Voted: Ayes Across the Committee.

Motion approved.

Catamaran's recommendation is to make all the drugs in this class preferred.

Questions: None.

Motion: Approve Catamaran's recommendation.

Motion seconded.

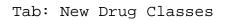
Committee Voted: Ayes across the Committee.

Motion approved.

VIII. REPORT BY CATAMARAN ON THE NEW DRUGS TO MARKET, NEW GENERIC DRUGS TO MARKET, AND NEW LINE EXTENSIONS – Outlook is in the meeting binder.

- IX. REVIEW OF NEXT MEETING LOCATION, DATE, AND TIME
  - A. June 25, 2015
- X. PUBLIC COMMENT None.
- XI. ADJOURNMENT

Tab: March Meeting Minutes



# New Drug Overview Diclegis® (doxylamine succinate/pyridoxine hydrochloride)

Overview/Summary: Diclegis® (doxylamine succinate/pyridoxine hydrochloride) is a fixed dose combination drug product of doxylamine succinate, an antihistamine, and pyridoxine hydrochloride, a vitamin B6 analog. The agent is Food and Drug Administration (FDA)-approved for the treatment of nausea and vomiting of pregnancy (NVP) in women who do not respond to conservative management. It should be noted that the agent has not been studied in hyperemesis gravidarum.¹ The combination of doxylamine and pyridoxine was previously available in the United States under the brand name Bendectin®. However this product was removed from the market in 1983 due to law suits alleging teratogenicity, although scientific evidence supports the safety and efficacy of the medication. A meta-analysis of controlled studies on outcome of pregnancies exposed to Bendectin® reported no increase in the incidence of birth defects.²

Doxylamine competes with histamine for H1-receptor sites and blocks the chemoreceptor trigger zone thereby decreasing nausea and vomiting. Antihistamine agents also work indirectly on the vestibular system by decreasing stimulation of the vomiting center. Hypotheses to explain the antiemetic effects of pyridoxine include prevention/treatment of vitamin B6 deficiency, intrinsic antinausea properties, and/or synergy with the antinausea properties of antihistamine. <sup>1-3</sup>

Nausea with or without vomiting is common in early pregnancy and affects 70 to 85% of pregnant women. <sup>2,4</sup> Severe vomiting resulting in dehydration and weight loss is termed hyperemesis gravidarum and occurs infrequently. The treatment goals in patient with NVP are to reduce symptoms through changes in diet/environment and by medication, to correct consequences or complications of nausea and vomiting such as dehydration and to minimize the fetal effects of NVP treatment.<sup>2</sup>

Table 1. Dosing and Administration<sup>1</sup>

Table 1. Desing and Administration				
Generic Name	Adult Dose	Pediatric Dose	Availability	
doxylamine	Nausea and Vomiting of Pregnancy:	Safety and efficacy	Delayed-release	
succinate/	Delayed-release tablet: Initial, two	in children have	tablet:	
pyridoxine	tablets QHS on day one; if symptoms	not been	10 mg/10 mg	
hydrochloride	persist into day two increase dose to	established.		
	one tablet QAM and two tablets QHS on			
	day three; if symptoms continue			
	increase to a maximum of four tablets			
	per day with one in the morning, one in			
	the mid-afternoon and two QHS			

NSAID=nonsteroidal anti-inflammatory drug

#### **Evidence-based Medicine**

• FDA-approval of Diclegis® (doxylamine succinate/pyridoxine hydrochloride) was based on one double-blind, randomized, multi-center, placebo-controlled study that evaluated the safety and efficacy of the agent in pregnant adult women in the gestational age range of 7 to 14 weeks with nausea and vomiting. Patients (N=298) were randomized to 14 days of placebo or two tablets daily at bedtime and up to a maximum dose of four tablets of doxylamine succinate/pyridoxine hydrochloride. Doxylamine succinate/pyridoxine hydrochloride treatment resulted in a statistically significant improvement in both the symptom and quality of life domains of the Pregnancy Unique-Quantification of Emesis (PUQE) score. There was a 4.8 point mean decrease from baseline in the symptom domain PUQE score at day 15 in the doxylamine succinate/pyridoxine hydrochloride group compared to 3.9 point decrease in the placebo group. For quality of life, there was also a 2.8 point mean increase from baseline in the score at day 15 in the Diclegis® (doxylamine succinate/pyridoxine hydrochloride) group compared to a 1.8 point decrease in the placebo group.<sup>5</sup>





A second study compared a five-day course of low-dose ondansetron to low-dose doxylamine succinate/pyridoxine hydrochloride. The study concluded that ondansetron provided a statistically significant reduction in the nausea and vomiting (P=0.019 and P=0.049, respectively). There were no difference between groups for the side effects of sedation or constipation (P=0.707 and P=0.412, respectively).<sup>6</sup>

#### **Key Points within the Medication Class**

- According to Obstetrician-Gynecologists Clinical Management Guideline for Nausea and Vomiting of Pregnancy<sup>4</sup>
  - Mild cases of nausea and vomiting may be resolved with lifestyle and dietary changes such as eating frequent small meals or avoiding spicy or fatty foods.
  - o First-line pharmacotherapy with pyridoxine or in combination with doxylamine.
  - If initial therapy with pyridoxine monotherapy fails and if this is inadequate for symptom control then the addition of doxylamine is recommended.
  - For patients who fail this combination, promethazine or dimenhydrinate can be substituted for doxylamine. After this point, if the patient is still experiencing nausea and vomiting, options include metoclopramide, trimethobenzamide, methylprednisolone or ondansetron.
- Other Key Facts:
  - Only FDA-approved agent for the treatment of nausea and vomiting of pregnancy.
  - Initial dosing allows for once daily dosing.

#### References

- 1. Diclegis® [package insert]. Bryn Mawr (PA): Duchesnay USA, Inc; 2013 Sep.
- Smith JA, Refuerzo JS, Ramin SM. Treatment and outcome of nausea and vomiting of pregnancy. In Barss VA (Ed). UpToDate [database on the Internet]. Waltham (MA): UpToDate; 2015 [cited 2015 Jul 27]. Available from: http://www.utdol.com/utd/index.do.
- 3. Doxylamine: drug information. In: Basow DS (Ed). UpToDate[database on the Internet]. Waltham (MA): UpToDate; 2015 [cited 2015 Jul 27]. Available from: http://www.utdol.com/utd/index.do
- The American College of Obstetricians and Gynecologists. ACOG Practice Bulletin: Nausea and Vomiting of Pregnancy, 2004
  [guideline on the Internet]. ACOG Practice Bulletin. 2004 Apr [cited year 2015 Jul 27]; 52 pages (803-815). Available
  from:http://guideline.gov/content.aspx?id=10939
- Koren G, Clark, S, Hankins GD, Caritis SN, Miodovnik M, Umans JG, et al. Effectiveness of delayed-release doxylamine and pyridoxine for nausea and vomiting of pregnancy: a randomized placebo controlled trial. American Journal of Obstetrics and Gynecology. 2010 Dec;2013:571.e1-7.
- Oliveira LG, Capp SM, You WB, Riffenburgh RH, Carstairs SD. Ondansetron compared with doxylamine and pyridoxine for treatment of nausea in pregnancy: a randomized controlled trial. Obstet Gynecol. 2014 Oct;124(4):735-42. doi: 10.1097/AOG.00000000000479.





# Therapeutic Class Overview Narcolepsy Agents (non-stimulant)

# Overview/Summary:

This review will focus on agents used for the symptomatic treatment of narcolepsy. This includes the wakefulness promoting agents armodafinil (Nuvigil®) and modafinil (Modafinil®), along with the central nervous system agent, sodium oxybate (Xyrem®). <sup>1-3</sup> Although several stimulant products are indicated for the treatment of narcolepsy, they will not be covered in this review. Narcolepsy is clinical syndrome that affects the control of sleep and wakefulness. Etiologies of narcolepsy may include loss of orexin signaling, genetic factors and rarely, brain lesions. People with narcolepsy often experience excessive daytime sleepiness (EDS) and intermittent, uncontrollable episodes of falling asleep during the daytime.<sup>4</sup> It is important to note that EDS is distinct from fatigue. Generally, fatigue is a subjective feeling of lack of energy that interferes with normal daily activities while EDS is an inability to stay awake or alert during the time of wakefulness in the sleep-wake cycle. 5 Specifically, modafinil and its R-enantiomer, armodafinil, are Food and Drug Administration (FDA)-approved for EDS associated with narcolepsy as well as EDS that results from obstructive sleep apnea (OSA) and shift work disorder (SWD). 1-2 In addition to EDS in narcolepsy, sodium oxybate is also FDA-approved for the treatment of cataplexy associated with narcolepsy.3 Cataplexy is a term used to describe a sudden loss of muscle tone or weakness that ultimately leads to loss of voluntary muscle control. Additional symptoms caused by cataplexy can range from slurred speech to total body collapse, depending on the muscles involved. Cataplexy is often triggered by intense emotions such as surprise, laughter, or anger.<sup>5</sup> The exact mechanisms by which these agents exert their therapeutic effects are not completely understood. 1-3

Efficacy of these agents has been well documented in placebo-controlled trials.<sup>6-34</sup> Head-to-head studies are limited, but it appears as though modafinil and armodafinil are equal in therapeutic effect.<sup>34</sup> Current clinical guidelines have not been updated to include armodafinil's place in therapy. Generally modafinil is recommended as a first line agent for the treatment of EDS. Central Nervous System (CNS) stimulants such as methylphenidate and amphetamine/dextroamphetamine as well sodium oxybate are recommended as alternatives. Recommendations regarding the use of certain types of antidepressants vary by guidelines, with some offering a recommendation for use and others not.<sup>35-38</sup> For cataplexy in narcolepsy, sodium oxybate is considered the first-line agent, but its use may be limited due to side effects.<sup>36</sup>

Table 1. Current Medications Available in Therapeutic Class 1-47

Table 1. Outrent Medications Available in Therapeutic Glass			
Generic (Trade Name)	Food and Drug Administration Approved Indications	Dosage Form/Strength	Generic Availability
Armodafinil (Nuvigil®)	EDS associated with narcolepsy, OSA and SWD	Tablet: 50 mg 150 mg 200 mg 250 mg	-
Modafinil (Provigil <sup>®</sup> *)	EDS associated with narcolepsy, OSA and SWD	Tablet: 100 mg 200 mg	а
Sodium oxybate (Xyrem®)	Cataplexy in narcolepsy; EDS associated with narcolepsy	Oral solution: 500 mg/mL	-

<sup>\*</sup>Generic available in at least one dosage form or strength.





#### **Evidence-based Medicine**

- EDS in narcolepsy:
  - The ability for patients to remain awake, based on the Maintenance of Wakefulness Test (MWT), was significantly enhanced with each dose of armodafinil studied compared with placebo at the final visit (P<0.01).<sup>6</sup>
  - Modafinil demonstrated a significant improvement in objective and subjective measures of EDS for the modafinil groups compared to placebo (P<0.001 for both). There was also a statistically significant improvement in MWT and overall condition (Clinical Global Impression of Change [CGI-C]) with each dose compared to placebo.<sup>7,8</sup>
  - Sodium oxybate, provided statistically significant improvements in the Epworth Sleepiness Scale (ESS) and CGI-C compared to placebo at end of therapy (P≤0.001 for both).
  - Sodium oxybate plus modafinil significantly improved MWT scores at week eight compared to the placebo group (P<0.001).</li>
- EDS in OSA:
  - Armodafinil and modafinil significantly improved MWT compared to placebo at the conclusion of their respective studies (armodafinil, P<0.001 and P=0.0003; modafinil, P<0.001 for both).<sup>22,23</sup>
- · EDS in SWD:
  - Both armodafinil and modafinil were evaluated in one clinical trial each. Patients treated with armodafinil or modafinil showed a statistically significant prolongation in the time to sleep onset compared to placebo-treated patients, as measured by the nighttime Multiple Sleep Latency Test (MSLT) at the final visit compared with placebo (P<0.001 and P=0.002, respectively).<sup>29,30</sup>
- Cataplexy in narcolepsy:
  - Sodium oxybate resulted in statistically significant reductions in the frequency of cataplexy attacks (P<0.05).<sup>13</sup>
  - In a second trial, patients were randomized to blinded placebo after discontinuing long-term open-label sodium oxybate therapy or blinded sodium oxybate. These patients that discontinued sodium oxybate experienced a significant increase in cataplexy attacks (P<0.001).<sup>14</sup>

#### **Key Points within the Medication Class**

- According to Current Clinical Guidelines:
  - o EDS
    - Senerally modafinil is recommended as a first line agent.
    - § Guidelines have not been updated to include armodafinil's place in therapy.
    - § CNS stimulants such as methylphenidate and amphetamine/dextroamphetamine as well sodium oxybate are recommended as alternatives.
    - Recommendations regarding the use of certain types of antidepressants vary by guidelines, with some offering a recommendation for use and others not. 35-38
  - o For cataplexy in narcolepsy, sodium oxybate is considered the first-line agent, but its use may be limited due to side effects.36. 18-23
- Other Key Facts:
  - Modafinil and armodafinil have produced psychoactive and euphoric effects along with other feelings typical of CNS stimulants and have been classified as Schedule IV drugs by the FDA.<sup>1,2</sup>
  - o Sodium oxybate includes a black box warning in its FDA approved labeling regarding abuse potential and its depressive CNS effects that has led to serious adverse events and even death. It has been classified as a Schedule III controlled-substance by the FDA.<sup>3</sup>
  - o Modafinil and armodafinil are administered once daily. Sodium oxybate has to be taken twice daily, once before bed and then once again approximately 2.5 to 4 hours later. <sup>1-3</sup>
  - o Only modafinil is available generically.





#### References

- Nuvigil® [prescribing information]. Frazer (PA): Cephalon, Inc.; 2014 Sep. Provigil® [prescribing information]. Frazer (PA): Cephalon, Inc.; 2015 Jan.
- Xyrem® [prescribing information]. Palo Alto (CA): Jazz Pharmaceuticals, Inc.; 2014 Apr.
- Scammell TE. Clinical features and diagnosis of narcolepsy. In: Eichler (Ed). UpToDate [database on the internet]. Waltham (MA): UpToDate; 2014 [cited 2015 Feb 18.
- Czeisler CA, Winkelman JW, Richardson GS. Sleep Disorders. In: Longo DL, Kasper DL, Jameson JL, Fauci AS, Hauser SL, Loscalzo J (Eds). Harrison's Principles of Internal Medicine. 18th Edition. New York: McGraw-Hill;2012.
- Harsh JR, Hayduk R, Rosenberg R, Wesnes KA, Walsh JK, Arora S, et al. The efficacy and safety of armodafinil as treatment for adults with excessive sleepiness associated with narcolepsy. Curr Med Res Opin. 2006;22:761-74.
- No authors listed. Randomized trial of modafinil for the treatment of pathological somnolence in narcolepsy. US Modafinil in Narcolepsy Multicenter Study Group. Ann Neurol. 1998 Jan;43(1):88-97.
- No authors listed. Randomized trial of modafinil as a treatment for the excessive daytime somnolence of narcolepsy: US
- Modafinil in Narcolepsy Multicenter Study Group. Neurology. 2000 Mar 14;54(5):1166-75. Broughton RJ, Felming JAE, George CF, Hill JD, Kryger MH, Moldofsky H, et al. Randomized, double blind, placebo controlled crossover trial of modafinil in the treatment of excessive daytime sleepiness in narcolepsy. Neurology. 1997;49:444-51.
- 10. Billiard M, Besset A, Montplaisir J, Laffont F, Goldenberg F, Weill JS, et al. Modafinil: A double-blind multicenter study. Sleep. 1994;17(8):S107-12.
- 11. Boivin DB, Montplasir J, Petit D, Lambert C, Lubin C. Effects of modafinil on symptomatology of human narcolepsy. Clin Neuropharmaco, 1993:16:46-53.
- 12. Thorpy MJ, Schwartz JR, Kovacevic-Ristanovic R, Hayduk R. Initiating treatment with modafinil for control of excessive daytime sleepiness in patients switching from methylphenidate: an open label safety study. Psychopharmacology. 2003;167:380-5.
- 13. No authors listed, U.S. Xvrem Multicenter Study Group, A randomized, double blind, placebo-controlled multicenter trial comparing the effects of three doses of orally administered sodium oxybate with placebo for the treatment of narcolepsy. Sleep. 2002 Feb 1;25(1):42-9.
- No authors listed. U.S. Xyrem Multicenter Study Group. Sodium oxybate demonstrates long-term efficacy for the treatment of cataplexy in patients with narcolepsy. Sleep Med. 2004;5:119-23.
- 15. No authors listed. Xyrem International Study Group. A double-blind, placebo-controlled study demonstrates sodium oxybate is effective for the treatment of excessive daytime sleepiness in narcolepsy. J Clin Sleep Med. 2005;1:391-7.
- 16. Black J, Houghton WC. Sodium oxybate improves excessive daytime sleepiness in narcolepsy. Sleep. 2006;29:939-46.
- 17. No authors listed. Xyrem International Study Group. Further evidence supporting the use of sodium oxybate for the treatment of cataplexy: a double-blind, placebo-controlled study in 228 patients. Sleep Med. 2005;6:415-21.
- Black J, Pardi D, Hornfeldt CS, Inhaber N. The nightly use of sodium oxybate is associated with a reduction in nocturnal sleep disruption: a double-blind, placebo-controlled study in patients with narcolepsy. J Clin Sleep Med. 2010;6:596-602.
- 19. Weaver TE, Cuellar N. A randomized trial evaluating the effectiveness of sodium oxybate therapy on guality of life in
- narcolepsy. Sleep. 2006;29:1189-94.

  20. Wang YG, Swick TJ, Carter LP, Thorpy MJ, Benowitz NL. Safety overview of postmarketing and clinical experience of sodium oxybate (Xyrem): abuse, misuse, dependence, and diversion. J Clin Sleep Med. 2009;5:365-71.
- 21. Black J, Pardi D, Hornfeldt CS, Inhaber N. The nightly administration of sodium oxybate results in significant reduction in the nocturnal sleep disruption of patients with narcolepsy. Sleep Med. 2009;10:829-35.
- 22. Roth T, White D, Schmidt-Nowara W, Wesnes KA, Niebler G, Arora S, et al. Effects of armodafinil in the treatment of residual excessive sleepiness associated with obstructive sleep apnea/hypopnea syndrome: a 12-week, multicenter, double-blind, randomized, placebo-controlled study in CPAP-adherent adults. Clin Ther. 2006;28:689-706.
- 23. Hirshkowitz M, Black JE, Wesnes K, Niebler G, Arora S, Roth T. Adjunct armodafinil improves wakefulness and memory in obstructive sleep apnea/hypopnea syndrome. Respir Med. 2007;101:616-27.
- 24. Krystal AD, Harsh JR, Yang R, Rippon GA, Lankford DA. A double-blind, placebo-controlled study of armodafinil for excessive sleepiness in patients with treated obstructive sleep apnea and comorbid depression. J Clin Psychiatry. 2010;71:32-40.
- Black JE, Hirshkowitz M. Modafinil for treatment of residual excessive sleepiness in nasal continuous positive airway pressuretreated obstructive sleep apnea/hypopnea syndrome. Sleep. 2005;28(4):464-71.
- 26. Pack Al, Black JE, Schwartz JR, Matheson JK. Modafinil as adjunct therapy for daytime sleepiness in obstructive sleep apnea. Am J Respir Crit Care Med. 2001 Nov 1;164(9):1675-81.
- 27. Weaver TE, Chasens ER, Arora S. Modafinil improves functional outcomes in patients with residual excessive sleepiness associated with CPAP treatment. J Clin Sleep Med. 2009;5:499-505.
- 28. Williams SC, Marshall NS, Kennerson M, Rogers NL, Liu PY, Grunstein RR. Modafinil effects during acute continuous positive airway pressure withdrawal: a randomized crossover double-blind placebo-controlled trial. Am J Respir Crit Care Med. 2010;181:825-31.
- 29. Czeisler CA, Walsh JK, Wesnes KA, Arora S, Roth T. Armodafinil for treatment of excessive sleepiness associated with shift work disorder: a randomized controlled study. Mayo Clin Proc. 2009;84:958-72.
- 30. Erman MK, Yang R, Seiden DJ. The effect of armodafinil on patient-reported functioning and quality of life in patients with excessive sleepiness associated with shift work disorder: a randomized, double-blind, placebo-controlled trial. Prim Care Companion CNS Disord. 2012;14(4).
- 31. Erman MK, Seiden DJ, Yang R, Dammerman R. Efficacy and tolerability of armodafinil: effect on clinical condition late in the shift and overall functioning of patients with excessive sleepiness associated with shift work disorder. J Occup Environ Med. 2011 Dec;53(12):1460-5.
- 32. Black JE, Hull SG, Tiller J, Yang R, Harsh JR. The long-term tolerability and efficacy of armodafinil in patients with excessive sleepiness associated with treated obstructive sleep apnea, shift work disorder, or narcolepsy: an open-label extension study. J Clin Sleep Med. 2010;6:458-66.





- 33. Czeisler CA, Walsh JK, Roth T, Hughes RJ, Wright KP, et al. Modafinil for excessive sleepiness associated with Shift-Work Sleep disorder. N Engl J Med. 2005;353:476-86.
- 34. Tembe DV, Dhavale A, Desai H, Mane DN, Raut SK, Dhingra G, et al. Armodafinil vs modafinil in patients of excessive sleepiness associated with shift work sleep disorder: A randomized double blind multicentric clinical trial. Neurol Res Int. 2011;2011:514351.
- 35. Morgenthaler TI, Kapur VK, Brown T, Swick TJ, Alessi C, Aurora RN, et al. Practice parameters for the treatment of narcolepsy and other hypersomnias of central origin. Sleep. 2007;30:1705-11.
- 36. European Federation of Neurological Societies (EFNS). Management of narcolepsy in adults [guideline on the internet]. Vienna, Austria: European Federation of Neurological Societies; 2011 [cited 2014 Dec 18]. Available from: http://www.efns.org/.
- 37. American Academy of Sleep Medicine. Clinical guideline for the evaluation, management and long-term care of obstructive sleep apnea in adults. J Clin Sleep Med. 2009;5:263-76.
- 38. American Academy of Sleep Medicine. Practice Parameters for the Clinical Evaluation and Treatment of Circadian Rhythm Sleep Disorders. Sleep. 2007;30:1445





# Therapeutic Class Overview Long-acting Opioids

### **Therapeutic Class**

**Overview/Summary:** As a class, opioid analgesics encompass a group of naturally occurring, semisynthetic, and synthetic drugs that stimulate opiate receptors and effectively relieve pain without producing loss of consciousness. The long-acting opioids and their Food and Drug Administration (FDA)-approved indications are outlined in Table 2. Previously, they were prescribed for the management of moderate to severe chronic pain; however, starting in March 2014, the FDA's required label changes were made for most of the agents, updating their indication. Currently, long-acting opioids are indicated for the management of pain severe enough to require daily, around-the-clock, long-term opioid treatment and for which alternative treatment options are inadequate. This change was made for all long-acting opioids in an effort to help prescribers and patients make better decisions about who benefits from opioids and also to help prevent problems associated with their use. In addition to indication changes, the long-acting opioid label must include statements that the long-acting opioid is not for "as needed" use, that it has an innate risk of addiction, abuse and misuse even at recommended doses, and finally it must include an update to the black box warning for increased risk of neonatal opioid withdrawal syndrome (NOWS). Long-acting opioids are available in a variety of different dosage forms, and currently several agents are available generically.

Pain is one of the most common and debilitating patient complaints, with persistent pain having the potentially to lead to functional impairment and disability, psychological distress, and sleep deprivation. Two broad categories of pain include adaptive and maladaptive. Adaptive pain contributes to survival by protecting individuals from injury and/or promoting healing when injury has occurred. Maladaptive, or chronic pain, is pain as a disease and represents pathologic functioning of the nervous system. Various definitions of chronic pain currently exist and may be based on a specified duration of pain; however, in general, the condition can be defined as pain which lasts beyond the ordinary duration of time that an insult or injury to the body needs to heal. Pain can also be categorized as being either nociceptive or neuropathic, and treatments for each are specific. Nociceptive pain is caused by damage to tissue and can further be divided into somatic (pain arising from injury to body tissues) and visceral pain (pain arising from the internal organs). Visceral pain is often described as poorly localized, deep, dull, and cramping. In contrast, neuropathic pain arises from abnormal neural activity secondary to disease, injury, or dysfunction of the nervous system.

Several mechanisms are thought to be involved in the promotion and/or facilitation of chronic pain, and include peripheral and central sensitization, ectopic excitability, structural reorganization/phenotypic switch of neurons, primary sensory degeneration, and disinhibition. Patients not responding to traditional pain treatments may require individualized and supplemental conventional treatment approaches that target different mechanisms. 20 Several pharmacologic and nonpharmacologic options are currently available for the management of chronic pain. Available treatment options make up six major categories: pharmacologic, physical medicine, behavioral medicine, neuromodulation, interventional, and surgical approaches. As stated previously, some patients may require multiple treatment approaches in order to achieve adequate control of their chronic pain. Pharmacologic therapy should not be the sole focus of pain treatment; however, it is the most widely utilized option to manage chronic pain. Major pharmacologic categories used in the management of pain include nonopioid analgesics, tramadol, opioid analgesics, α-2 adrenergic agonists, antidepressants, anticonvulsants, muscle relaxants, N-methyl-d-aspartate receptor antagonists, and topical analgesics. Combining pharmacologic therapies may result in improved analgesia, and because lower doses of each agent can be used, patients may experience fewer treatment-emergent adverse events. Response to pharmacologic therapies will vary between individual patients, and currently no one approach has been demonstrated to be appropriate for all patients. Treatment decisions are largely based on the type of pain (e.g., neuropathic, nociceptive), comorbidities, concurrent medications, pharmacokinetic/pharmacodynamic properties of the agent, and anticipated adverse events.21





For the treatment of neuropathic pain, generally accepted first line therapies include calcium channel  $\alpha$  2-detla ligand anticonvulsants (e.g., gabapentin, pregabalin) and tricyclic antidepressants. Serotonin norepinephrine reuptake inhibitors should be utilized second line, and opioids should be considered as a second or third line option for most patients. Ideally, nociceptive pain is primarily managed with the use of non-opioid analgesics, with acetaminophen and nonsteroidal anti-inflammatory drugs utilized first line in the management of mild to moderate pain. Opioids are associated with a risk of abuse and overdose, and the evidence for the effectiveness of long term opioid therapy in providing pain relief and improving functional outcomes is limited. Use of opioids in the management of chronic noncancer pain remains controversial, and consideration for their use in this clinical setting should be weighed carefully. Opioids should be reserved for the treatment of pain of any severity not adequately controlled with non-opioid analgesics or antidepressants, more severe forms of acute pain, and cancer pain. If being considered for the treatment of chronic noncancer pain, opioids should be further reserved for patients with moderate to severe chronic pain that is adversely affecting patient function and/or quality of life.  $^{21}$ 

The long-acting opioid agents primarily produce intense analgesia via their agonist actions at mu receptors, which are found in large numbers within the central nervous system. The binding of these agents to mu receptors produces a variety of other effects including bradycardia, sedation, euphoria, physical dependence, and respiratory depression. Key safety concerns associated with the opioid analgesics include respiratory depression, and to a lesser degree, circulatory depression.<sup>21,22</sup>

All of the long-acting opioids are classified as Schedule II controlled substances by the FDA, with the exception of buprenorphine transdermal systems which are a Schedule III controlled substance. Buprenorphine is a partial opiate agonist, and the transdermal system is the first and only seven day transdermal opioid approved by the FDA. On July 9, 2012, the FDA approved a Risk Evaluation and Mitigation Strategy (REMS) for all long-acting opioids. The program requires companies who manufacture long-acting opioids to make training regarding proper prescribing practices available for health care professionals who prescribe these agents, as well as distribute educational materials to both prescribers and patients on the safe use of these agents. The new REMS program is part of the national prescription drug abuse plan announced by the Obama Administration in 2011 to combat prescription drug misuse and abuse. <sup>23</sup>

On March 11, 2014, the FDA approved a new combination product Xartemis XR<sup>®</sup> (oxycodone/acetaminophen), which contains oxycodone and acetaminophen. It has a bilayer formulation which has an immediate- and extended-release portion allowing for rapid analgesia with prolonged effects. This product, although new, is not formulated as an abuse-deterrent product. It has the unique indication of management of acute, severe pain, which is not shared with any of the other long-acting opioids. Due to the acetaminophen component use of this medication is limited, as a maximum of 4,000 mg/day is recommended by the manufacturer.<sup>18</sup>

There are currently four abuse deterrent formulations of extended-release (ER), long acting opioids approved by the FDA. The abuse deterrent products are Oxycodone ER (OxyContin<sup>®</sup>), morphine sulfate/naltrexone (Embeda) and two hydrocodone ER products (Zohydro ER<sup>®</sup> and Hysingla ER<sup>®</sup>).

Even though OxyContin® (oxycodone extended-release [ER]) has received increased attention regarding overuse, abuse, and diversion, oxycodone itself does not appear to have a greater dependence or abuse liability compared to the other available opioids. <sup>24</sup> In April of 2010, the FDA approved a new formulation of OxyContin® that was designed to help discourage misuse and abuse of the medication. Specifically, the reformulated OxyContin® is intended to prevent the opioid medication from being cut, broken, chewed, crushed, or dissolved to release more medication. The FDA states that the new formulation may be an improvement that may result in less risk of overdosage due to tampering, and will likely result in less abuse by snorting or injection, but the agent can still be abused or misused by simply ingesting larger doses than are recommended. The manufacturers of the medication will be required by the FDA to conduct a postmarket study to evaluate the extent to which this new formulation reduces abuse and misuse of the medication. <sup>25</sup>





Similarly, a new, crush-resistant formulation of Opana ER<sup>®</sup> (oxymorphone) was approved in December 2011; however, the manufacturer notes that it has not been established that the new formulation is less subject to misuse, abuse, diversion, overdose, or addiction.<sup>26</sup>

In October 2013, the FDA approved the first sole entity hydrocodone product in an ER formulation known as Zohydro ER<sup>®</sup> (hydrocodone) for the treatment of pain severe enough to require daily, around-the-clock, long-term opioid treatment and for which alternative treatments are inadequate.<sup>3</sup> The approval of Zohydro ER® (hydrocodone) was somewhat controversial for a number of reasons. The advisory panel to the FDA voted 11 to 2 against the approval of Zohydro ER® (hydrocodone), due in large part to growing concerns regarding opioid abuse and the product's lack of an abuse deterrent mechanism. Despite the advisory committee vote, Zohydro ER® (hydrocodone ER) was approved based on an FDA Division Director's rationale that the benefit-risk balance for Zohydro ER® (hydrocodone ER) and other non-abuse deterrent opioid analgesics is still favorable for patients requiring chronic opioid therapy. In addition, the case was made for having another alternative longacting opioid for patients that cannot tolerate other options or who are on an opioid rotation. 11 As of February 2015, two abuse-deterrent formulations of hydrocodone ER have been FDA-approved. Hysingla ER<sup>®</sup> (hydrocodone ER) was approved on November 20, 2014 and the reformulated Zohydro ER<sup>®</sup> was FDA approved January 30, 2015. 3,4,27 It is important to note that the FDA does not require updates to drug labels that have already been approved for manufacturing changes. Thus, the FDAapproved label for Zohydro ER® did not require any changes and does not specifically mention a change in formulation. 3,2

Embeda® (morphine sulfate/naltrexone) was the first long-acting opioid to become available. This particular agent combines an opioid agonist with an opioid antagonist to deter abuse. The combination product contains ER morphine sulfate with sequestered naltrexone; therefore, if crushed the naltrexone is released and the euphoric effects of morphine are reduced. On March 16, 2011 it was announced that King Pharmaceuticals Inc., a wholly owned subsidiary of Pfizer, has voluntarily recalled from United States wholesalers and retailers all dosage forms of Embeda® due to a prespecified stability requirement that was not met during routine testing. According to a press release, on October 17, 2014, the FDA-approved label for Embeda® has been updated to include abusedeterrent studies and is once again available. Overall, while these new long-acting opioid formulations intended to deter abuse may be promising, there is no evidence demonstrating that they truly prevent abuse.

Table 1. Current Medications Available in the Therapeutic Class 1-18

Generic	Food and Drug Administration Approved	Dosage	Generic
(Trade Name)	Indications	Form/Strength	Availability
Single-Entity Age		<u></u>	
Buprenorphine	The management of pain severe enough to	Transdermal	
(Butrans®)	require daily, around-the-clock, long-term	patch:	
	opioid treatment and for which alternative	5 μg/hour	
	treatment options are inadequate.	7.5 µg/hour	-
		10 μg/hour	
		15 μg/hour	
		20 μg/hour	
Fentanyl	The management of pain in opioid-tolerant	Transdermal	
(Duragesic <sup>®</sup> *)	patients, severe enough to require daily,	system <sup>‡</sup> :	
	around-the-clock, long-term opioid treatment	12 μg/hour <sup>§</sup>	
	and for which alternative treatment options are	25 μg/hour	а
	inadequate. <sup>†</sup>	50 μg/hour	
		75 μg/hour	
		100 μg/hour	
Hydrocodone	The management of pain severe enough to	Capsule, extended	
(Hysingla ER <sup>®</sup> ,	require daily, around-the-clock, long-term	release (Zohydro	-
Zohydro ER <sup>®</sup> )	opioid treatment and for which alternative	ER®):	





Generic	Food and Drug Administration Approved	Dosage	Generic
(Trade Name)	Indications	Form/Strength	Availability
(Trade Name)	treatment options are inadequate.	10 mg 15 mg 20 mg 30 mg 40 mg 50 mg <sup>‡</sup> Tablet, extended release (Hysingla ER <sup>®</sup> ): 20 mg 30 mg 40 mg 60 mg 80 mg <sup>‡</sup> 100 mg <sup>‡</sup>	Availability
Hydromorphone (Exalgo <sup>®</sup> *)	The management of pain in opioid-tolerant patients severe enough to require daily, around-the-clock, long-term opioid treatment and for which alternative treatment options are inadequate.	120 mg <sup>‡</sup> Tablet, extended release: 8 mg <sup>‡</sup> 12 mg <sup>‡</sup> 16 mg <sup>‡</sup> 32 mg <sup>‡</sup>	а
Methadone (Dolophine <sup>®</sup> *, Methadose <sup>®</sup> *)	Management of pain severe enough to require daily, around-the-clock, long-term opioid treatment and for which alternative treatment options are inadequate. (solution, tablet).  For detoxification treatment of opioid addiction (heroin or other morphine-like drugs) (concentrate solution, dispersible tablet, solution, tablet).  For maintenance treatment of opioid addiction (heroin or other morphine-like drugs), in conjunction with appropriate social and medical services (concentrate solution, dispersible tablet, solution, tablet).	Concentrate solution, oral (sugar-free available): 10 mg/mL  Solution, oral: 5 mg/5 mL 10 mg/5 mL  Tablet, extended release: 5 mg 10 mg  Tablet for oral suspension: 40 mg	а
Morphine sulfate (Avinza <sup>®*</sup> , Kadian <sup>®</sup> *, MS Contin <sup>®</sup> *)	For the management of pain severe enough to require daily, around-the-clock, long-term opioid treatment and for which alternative treatment options are inadequate (biphasic capsule, capsule, tablet).	Capsule, biphasic extended release: 30 mg 45 mg 60 mg 75 mg 90 mg <sup>‡</sup> 120 mg <sup>‡</sup> Capsule, extended release: 10 mg	а





Generic	Food and Drug Administration Approved	Doorgo	Generic
(Trade Name)	Food and Drug Administration Approved Indications	Dosage Form/Strength	Availability
(Trade Name)	inuications	20 mg 30 mg 40 mg 50 mg 80 mg 100 mg <sup>‡</sup> 200 mg <sup>‡</sup> Tablet, extended release: 15 mg 30 mg 60 mg 100 mg <sup>‡</sup> 200 mg <sup>‡</sup>	Availability
Oxycodone (OxyContin <sup>®</sup> *)	For the management of pain severe enough to require daily, around-the-clock, long-term opioid treatment and for which alternative treatment options are inadequate. ¶	Tablet, extended release: 10 mg 15 mg 20 mg 30 mg 40 mg 60 mg <sup>‡</sup> 80 mg <sup>‡</sup>	a#
Oxymorphone (Opana® ER*)	For the management of pain severe enough to require daily, around-the-clock, long-term opioid treatment and for which alternative treatment options are inadequate.	Tablet extended release: 5 mg 7.5 mg 10 mg 15 mg 20 mg 30 mg 40 mg	а
Tapentadol (Nucynta ER <sup>®</sup> )	Pain severe enough to require daily, around-the-clock, long-term opioid treatment and for which alternative treatment options are inadequate.  Neuropathic pain associated with diabetic peripheral neuropathy (DPN) in adults severe enough to require daily, around-the-clock, long-term opioid treatment and for which alternative treatment options are inadequate.	Tablet, extended release: 50 mg 100 mg 150 mg 200 mg 250 mg	-
Combination Products			
Morphine sulfate/ naltrexone (Embeda <sup>®</sup> )	Pain severe enough to require daily, around-the-clock, long-term opioid treatment and for which alternative treatment options are inadequate. <sup>‡</sup>	Capsule, extended release: 20 mg/0.8 mg 30 mg/1.2 mg 50 mg/2 mg 60 mg/2.4 mg 80 mg/3.2 mg 100 mg/4 mg <sup>‡</sup>	_
Oxycodone/	For the management of acute pain severe	Biphasic tablet,	-





Generic (Trade Name)	Food and Drug Administration Approved Indications	Dosage Form/Strength	Generic Availability
Acetaminophen (Xartemis XR®)	enough to require opioid treatment and for which alternative treatment options are inadequate	extended release: 7.5 mg/325 mg	

<sup>\*</sup>Generic is available in at least one dosage form or strength.

#### **Evidence-based Medicine**

- Food and Drug Administration (FDA) approval of hydrocodone ER tablets (Hysingla ER®) was evaluated in an unpublished randomized double-blind, placebo controlled, multi-center, 12-week clinical trial in both opioid-experienced and opioid-naïve patients with moderate to severe chronic low back pain. Patients received either hydrocodone ER 20 to 120 mg tablets or matching placebo in a 1:1 ratio. There was a statistically significant difference in the weekly average pain scores at week 12 between the hydrocodone ER and placebo groups with a least square mean (standard deviation [SD]) difference of -0.53 (0.180) (95% confidence interval [CI], -0.882 to -0.178; P=0.0016). There were also significant improvements in proportion of responders, and Patient's Global Impression of Change scores.<sup>4,31</sup>
- The effectiveness of fentanyl in relieving pain appears to be similar to that of morphine sulfate sustained-release for the treatment of cancer and noncancer pain, and chronic lower back pain. Compared to morphine sulfate sustained-release, fentanyl transdermal systems appear to be associated with less constipation.
- A trial comparing hydrocodone ER capsules to placebo in patients with moderate to severe chronic low back pain demonstrated hydrocodone ER had a lower mean change from baseline in pain intensity scores compared to placebo at 12 weeks (P=0.008). In addition, there was a significantly higher amount of treatment responders in the hydrocodone ER group compared to the placebo group (P<0.001) at the end of treatment, and subject global assessment of medication scores increased from baseline significantly in the hydrocodone ER group compared to placebo (P<0.0001).<sup>35</sup>
- In one trial, hydromorphone ER demonstrated greater efficacy in the treatment of lower back pain with regard to reducing pain intensity (P<0.001) and pain scores (P<0.01) compared to placebo.<sup>36</sup> In a noninferiority analysis of a hydromorphone ER compared to oxycodone ER, two agents provided similar pain relief in the management of osteoarthritic pain.<sup>37</sup>
- Methadone has demonstrated a greater efficacy over placebo for the treatment of nonmalignant neuropathic pain and similar efficacy compared to slow-release morphine sulfate for the treatment of cancer pain.<sup>38,39</sup>
- A trial comparing different long-acting formulations of morphine sulfate for the treatment of osteoarthritis pain demonstrated that both Avinza<sup>®</sup> (morphine sulfate ER) and MS Contin<sup>®</sup> (morphine sulfate ER) significantly reduced pain from baseline (P≤0.05 for both). Both treatments also reduced overall arthritis pain intensity, and achieved comparable improvements in physical functioning and stiffness. Each treatment significantly improved certain sleep parameters compared to placebo.<sup>39</sup> In a crossover trial, morphine sulfate (MS Contin<sup>®</sup>) was compared to fentanyl transdermal systems, and more patients preferred fentanyl transdermal systems (P<0.001), and reported on average, lower pain intensity scores than morphine sulfate phase (P<0.001).<sup>41</sup>
- Clinical trial data evaluating the combination long acting opioid agent morphine/naltrexone is limited.
   As mentioned previously, this product was recalled by the manufacturer due to not meeting a prespecified stability requirement during routine testing in March 2011.<sup>29</sup>
- Morphine/naltrexone has demonstrated significantly better pain control compared to placebo in patients with osteoarthritis pain.
- Oxycodone ER has demonstrated significantly greater efficacy compared to placebo for the treatment of neuropathic pain and chronic refractory neck pain. For the treatment of cancer pain, no significant differences were observed between oxycodone ER and morphine sulfate ER in reducing





<sup>†</sup>Opioid-tolerant are those who are taking, for one week or longer, at least 60 mg of morphine daily, or at least 30 mg of oral oxycodone daily, or at least 8 mg of oral hydromorphone daily, 25 mcg fentanyl/hr, or an equianalgesic dose of another opioid. ‡Specific dosage form or strength should only be used in patients with opioid tolerance.

<sup>\$</sup>Actual fentanyl dose is 12.5 µg/hour, but it is listed as 12 µg/hr to avoid confusion with a 125 µg dose.

<sup>#</sup>Generic availability is sporadic and does not include all strengths.

<sup>¶</sup>A single dose of OxyContin® >40 mg or a total daily dose of 80 mg are only for use in patients who are tolerant to opioids.

- pain intensity. The average number of rescue doses used within a 24 hour period was significantly less with morphine sulfate ER (P=0.01), and the incidence of nausea and sedation were similar between treatments.<sup>46</sup>
- Oxymorphone ER has produced similar mean daily pain intensity scores compared to both morphine sulfate and oxycodone ER for the treatment of chronic cancer pain. 47,48 The average scheduled daily dose of study drug and average total daily dose decreased after patients crossed over to oxymorphone ER from morphine sulfate or oxycodone ER. No significant changes were observed in visual analog pain scores, quality of life domains, or quality of sleep in any of the treatment groups. In another trial, oxymorphone ER demonstrated greater efficacy for the relief of osteoarthritis pain compared to placebo. 49
- In a 12-week active comparator and placebo-controlled trial, significant pain relief was achieved with tapentadol ER compared to placebo (least squares mean difference, 0.7; 95% CI, -1.04 to -0.33) at week 12. The average pain intensity rating at endpoint with oxycodone ER was reduced significantly compared to placebo for the overall maintenance period (least squares mean difference vs placebo, 0.3), but was not significantly lower at week 12 (least squares mean, -0.3; P values not reported). In a, placebo-controlled and active comparator trial in adults with moderate to severe low back pain, improvements in average pain intensity scores occurred with tapentadol ER and oxycodone ER relative to placebo (P<0.001). Schwartz et al evaluated tapentadol ER among adults with painful diabetic peripheral neuropathy. The least squares mean change in average pain intensity at week 12 was 1.4 in the placebo group, indicating a worsening in pain intensity, and 0.0 in the tapentadol ER group, indicating no change in pain intensity, (least squares mean difference, -1.3; 95% CI, -1.70 to -0.92; P<0.001). CI, -1.70 to -0.92; P<0.001).
- The combination product oxycodone/acetaminophen's efficacy was established in a clinical trial evaluating its effectiveness at treating pain over the 48 hours after surgery. Singla et al concluded that pain, evaluated by the summed pain intensity difference (SPID) score, was significantly higher in the oxycodone/acetaminophen group (P<0.001) through that time period. Mean total pain relief values for oxycodone/APAP XR and placebo from 0 to 48 hours were 91.3 and 70.9, respectively, resulting in a treatment difference of 20.5 (95% CI, 11.0 to 30.0; P<0.001). The median time to perceptible pain relief for oxycodone/APAP XR was 33.56 minutes vs 43.63 minutes for placebo (P=0.002). The median times to confirmed pain relief and meaningful pain relief for the oxycodone/APAP XR group were 47.95 minutes and 92.25 minutes; however, neither of these metrics could be determined for the placebo group (P<0.001). The percentage of patients reporting at least a 30% reduction in PI after 2 hours was 63.1% for oxycodone/APAP XR versus 27.2% for placebo (P<0.0001). The percentage of patients reporting at least a 30% reduction in PI after 2 hours was 63.1% for oxycodone/APAP XR versus 27.2% for placebo (P<0.0001).
- Methadone is the only long-acting narcotic that is Food and Drug Administration-approved for the management of opioid addiction; however, in one study slow-release morphine sulfate demonstrated noninferiority to methadone in terms of completion rate for the treatment of opioid addiction (51 vs 49%).<sup>54</sup>

#### **Key Points within the Medication Class**

- According to Current Clinical Guidelines:
  - Patients with pain should be started on acetaminophen or a nonsteroidal anti-inflammatory drug (NSAID). If sufficient pain relief is not achieved, patients should be escalated to a "weak opioid" and then to a "strong opioid", such as morphine.<sup>55,56</sup>
  - Opioid selection, initial dosing, and titration should be individualized according to the patient's health status, previous exposure to opioids, attainment of therapeutic goals, and predicted or observed harms. There is insufficient evidence to recommend short-acting vs long-acting opioids, or as needed vs around-the-clock dosing of opioids.<sup>56</sup>
  - Patients with chronic persistent pain controlled by stable doses of short-acting opioids should be provided with round-the-clock ER or long-acting formulation opioids with provision of a 'rescue dose' to manage break-through or transient exacerbations of pain. 55
  - Opioids with rapid onset and short duration are preferred as rescue doses. The repeated need for rescue doses per day may indicate the necessity to adjust the baseline treatment. 55,56





- In a patient who has not been exposed to opioids in the past, morphine is generally considered the standard starting drug of choice.<sup>55</sup>
- Pure agonists (such as codeine, fentanyl, oxycodone, and oxymorphone) are the most commonly used medications in the management of cancer pain. Opioid agonists with a short half-life are preferred and include fentanyl, hydromorphone, morphine, and oxycodone.
- Meperidine, mixed agonist-antagonists, and placebos are not recommended for cancer patients. Meperidine is contraindicated for chronic pain especially in patients with impaired renal function or dehydration.<sup>55</sup>
- In patients who require relatively high doses of chronic opioid therapy, clinicians should evaluate for unique opioid-related adverse events, changes in health status, and adherence to the chronic opioid therapy treatment plan on an ongoing basis, and consider more frequent follow-up visits.<sup>55,56</sup>

#### Other Key Facts:

- There are currently four abuse deterrent formulations of extended-release, long acting opioids approved by the FDA. These include oxycodone ER (OxyContin®), morphine sulfate/naltrexone (Embeda) and two hydrocodone ER products (Zohydro ER® and Hysingla ER®).
- o All long-acting opioids are pregnancy category C, with the exception of oxycodone.
- o Only fentanyl transdermal system is approved in children (age 2 to 17 years).
- o Tapentadol is contraindicated with monoamine oxidase inhibitors; although, caution should be used when used in combination with any long-acting opioid.
- o Only oxymorphone is contraindicated in severe hepatic disease.
- o Methadone and buprenorphine have been implicated in QT prolongation and serious arrhythmias, use caution in patients at increased risk of QT prolongation.
- Besides the two transdermal agents, almost all long-acting opioids are dosed twice daily. Buprenorphine patches are applied once every seven days, while fentanyl transdermal systems are applied every 72 hours. <sup>1,2</sup> Exalgo ER (hydromorphone) and Hysingla ER (hydrocodone) tablets and Avinza (morphine) capsules are dosed once daily. <sup>4,5,10</sup> Kadian (morphine) capsules and Embeda (morphine/naltrexone) capsules can to be administered once or twice daily. <sup>12,17</sup> MS Contin (morphine) tablets or all methadone formulations are dosed twice or three times daily. <sup>6-10,13</sup> The remaining long-acting agents are dosed twice daily only (oxycodone, oxymorphone, tapentadol, oxycodone/acetaminophen). <sup>3,15,16,18</sup> Avinza (morphine) and Xartemis XR (oxycodone/acetaminophen) are the only long-acting opioids with a maximum daily dose. Avinza (morphine) has a max dose of 1,600 mg/day due to the capsules being formulated with fumaric acid, which at that dose has not been shown to be safe and effective and may cause renal toxicity <sup>11</sup>. Xartemis XR (oxycodone/acetaminophen) is limited to four tablets per day, and/or if taking other acetaminophen products, a maximum of 4,000 mg/day. <sup>18</sup>
- O Buprenorphine patch and fentanyl transdermal systems are intended for transdermal use only and should be applied to intact, nonirritated, nonirradiated skin on a flat surface. The application site should be hairless, or nearly hairless, and if required hair should be clipped not shaven. Fentanyl may be applied to the chest, back, flank or upper arm while buprenorphine should be applied to the right or left outer arm, upper chest, upper back or side of chest.<sup>1,2</sup>
- Most solid, long-acting opioid formulations (e.g., tablets, capsules) should be swallowed whole and should not be broken, chewed, cut, crushed, or dissolved before swallowing. The only exceptions are the morphine-containing capsules (Avinza®, Kadian®, and Embeda®); all can be opened and the pellets sprinkled on applesauce and then swallowed whole. Addian® pellets can also be placed in 10 mL of water and used through a 16 French gastrostomy tube. Neither Avinza®, Kadian®, nor Embeda® pellets may be used thorough a nasogastric tube. Neither Avinza®, Kadian®, nor Embeda® pellets may be used thorough a nasogastric tube. It is recommended to only swallow one Zohydro ER® (hydrocodone) capsule, or one OxyContin® (oxycodone), Opana® ER (oxymorphone), and Nucynta® ER (tapentadol) tablet at a time.
- Differences in pharmacokinetics result in differences in how often the dose of an opioid may be titrated upward. Each long-acting opioid has a certain time period before which a dose





titration can occur. The amount of time required before dose titration can occur can range from one to seven days. The specific times required for titration are listed in Table 10.1 When switching between agents, an appropriate dose conversion table must be used. When discontinuing any long-acting opioid without starting another, always use a slow taper to prevent severe withdrawal symptoms.

#### References

- Butrans® [package insert]. Stamford (CT): Purdue Pharma L.P.; 2014 Jun.

- Duragesic® [package insert]. Titusville (NJ): Janssen Pharmaceuticals, Inc.; 2014 Apr. Zohydro ER® [package insert]. San Diego (CA): Zogenix, Inc.; 2013 Oct Hysingla ER® [package insert]. Stamford (CT): Purdue Pharma L.P.; 2014 Nov.
- Exalgo® [package insert]. Mallinckrodt Brand Pharmaceuticals, Inc., Hazelwood (MO): 2014 Apr.
- Dolophine® tablet [package insert]. Columbus (OH): Roxane Laboratories, Inc.; 2014 Apr.
- Methadose® tablet [package insert]. Hazelwood (MO): Mallinckrodt Inc; 2004 Apr.
  Methadone solution [package insert]. Columbus (OH): Roxane Laboratories, Inc., 2014 Apr.
- Methadose® concentrate [package insert]. Hazelwood (MO): Mallinckrodt Brand Pharmaceuticals Inc; 2012 Jul.
- Methadose® dispersible tablet [package insert]. Hazelwood (MO): Mallinckrodt Brand Pharmaceuticals Inc; 2013 Aug.
- Avinza® [package insert]. Bristol (TN): King Pharmaceuticals; 2014 May. Kadian® [package insert]. Morristown (NJ): Actavis LLC; 2014 Apr.
- 12.
- MS Contin<sup>®</sup> [package insert]. Purdue Pharma LP, Stamford (CT): 2014 Jun. 13
- 15
- OxyContin<sup>®</sup> [package insert]. Stamford (CT): Purdue Pharma L.P.; 2014 Apr.
  Opana ER<sup>®</sup> [package insert]. Endo Pharmaceuticals Inc., Malvern (PA): 2014 Apr.
  Nucynta<sup>®</sup> ER [package insert]. Titusville (NJ): Janssen Pharmaceuticals, Inc.; 2014 Apr. 16
- 17. Embeda® [package insert]. Bristol (TN): King Pharmaceuticals, Inc., 2014 Oct.
- Xartemis XR® [package insert]. Hazelwood (MO): Mallinckrodt Brand Pharmaceuticals, Inc., 2014 Mar.
- Goal of Labeling Changes: Better Prescribing, Safer Use of Opioids. FDA Consumer Health Information. 2013 Sep: 1-2. 19
- Rosenquist EWK. Definition and pathogenesis of chronic pain. In: Aronson MD (Ed). UpToDate [database on the internet]. Waltham (MA): UpToDate; 2014 Jul [cited 2014 Aug 22]. Available from: http://www.utdol.com/utd/index.do.
- 21. Rosenquist EWK. Overview of the treatment of chronic pain. In: Aronson MD (Ed). UpToDate [database on the internet]. Waltham (MA): UpToDate; 2014 Jul [cited 2014 Aug 22]. Available from: http://www.utdol.com/utd/index.do.
- 22. Central nervous system agents 28:00, analgesics and antipyretics 28:08, opiate agonists 28:08.08. In: McEvoy GK, editor; American Hospital Formulary Service. AHFS drug information 2014 [monograph on the Internet]. Bethesda (MD): American Society of Health-System Pharmacists; 2014 [cited 2014 Apr 11]. Available from: http://online.statref.com.
- 23. Questions and answers: FDA approves a risk evaluation and mitigation strategy (REMS) for extended-release and long-acting (ER/LA) opioid analgesics [press release on the internet]. Rockville (MD): Food and Drug Administration (US); 2013 Mar 1 [cited 2014 Apr 11]. Available from: http://www.fda.gov/Drugs/DrugSafety/InformationbyDrugClass/ucm309742.htm.
- Medical Letter, Inc. Treatment guidelines from the Medical Letter: Drugs for Pain. 2013;11(128):31-42.
- 25. FDA Approves New Formulation for OxyContin [press release on the internet]. Rockville (MD): Food and Drug Administration (US): 2010 Apr [cited 2013 Jun 11]. Available from: http://www.fda.gov/newsevents/newsroom/PressAnnouncements/ucm207480.htm.
- 26. Endo announces FDA approval of a new formulation of Opana® ER designed to be crush-resistant [press release on the internet]. Newark (DE): Endo Pharmaceuticals (US); 2011 Dec 12 [cited 2013 Jun 11]. Available from: http://www.prnewswire.com/news-releases/endo-announces-fda-approval-of-a-new-formulation-of-opana-er-designed-to-becrush-resistant-135431073.html.
- 27. Drugs@FDA [database on the Internet]. Rockville (MD): Food and Drug Administration (US), Center for Drug Evaluation and Research; 2015 [cited 2015 Mar 2]. Available from http://www.accessdata.fda.gov/scripts/cder/drugsatfda/index.cfm.
- 28. Lavine G. FDA panel debates merits of next-generation opioid formulations. Am J Health-Syst Pharm. 2009; 66:8-11.
- 29. FDA Approves Abuse Deterrent Labeling for EMBEDA® (morphine sulfate and naltrexone hydrochloride) Extended-Release (ER) Capsules CII [press release on the internet]. New York (NY): Pfizer: 2014 Oct 17 [cited 2015 May 4]. Available at: http://www.pfizer.com/news/press-release/press-release.
- 30. Raffa RB, Pergolizzi JV Jr. Opioid formulations designed to resist/deter abuse. Drugs. 2010;70(13):1657-75.
- 31. Purdue Pharma L.P. Data on file. Study # HYD3002. Wen W, Sitar S, Lynch SY, He E, Ripa SR. A randomized double-blind, placebo-controlled, multi-center, 12-week clinical trial to determine the efficacy and safety of Hysingla ER in both opioidexperienced and opioid-naïve patients with moderate to severe chronic low back pain [abstract]. Presented at: PAINWeek 2014; September; Las Vegas, NV. p.64-66.
- 32. Ahmedzai S, Brooks D. Transdermal fentanyl vs sustained-release oral morphine in cancer pain; preference, efficacy, and quality of life. J Pain Symptom Manage. 1997;13:254-61.
- 33. Allan L, Richarz U, Simpson K, Slappendel R. Transdermal fentanyl vs sustained release oral morphine in strong-opioid naïve patients with chronic low back pain. Spine. 2005;30(22):2484-90.
- 34. Clark AJ, Ahmedzai SH, Allan LG, Camacho F, Horbay GL, Richarz U, et al. Efficacy and safety of transdermal fentanyl and sustained-release oral morphine in patients with cancer and chronic non-cancer pain. Current Medical Research and Ópinion. 2004;20(9):1419-28.
- 35. Rauck RL, Srinivas N, Wild JE, Walker GS, Robinson CY, Davis CS, et al. Single-Entity Hydrocodone Extended-Release Capsules in Opioid-Tolerant Subjects with Moderate-to-Severe Chronic Low Back Pain: A Randomized Double-Blind, Placebo-Controlled Study. Pain Medicine. 2014 Feb 12. doi: 10.1111/pme.12377. [Epub ahead of print]
- 36. Hale M, Khan A, Kutch M, Li S. Once-daily OROS hydromorphone ER compared to placebo in opioid-tolerant patients with chronic low back pain. Curr Med Res Opin. 2010;26(6):1505-18.





- 37. Hale M, Tudor IC, Khannas, Thipphawong J. Efficacy and tolerability of once-daily OROS® hydromorphone and twice-daily extended-release oxycodone in patients with chronic, moderate to severe osteoarthritis pain: results of a six-week, randomized, open-label, noninferiority analysis. Clin Ther. 2007;29(5):874-88.
- 38. Morley JS, Bridson J, Nash TP, Miles JB, White S, Makin MK. Low-dose methadone has an analgesic effect in neuropathic pain: a double-blind randomized controlled crossover trial. Palliative Medicine. 2003;17:576-87.
- 39. Bruera E, et al. Methadone vs morphine as a first-line strong opioid for cancer pain: a randomized, double-blind study. J Clin Oncol. 2004;22(1):185-92.
- 40. Caldwell JR, et al. Efficacy and safety of a once-daily morphine formulation in chronic, moderate-to-severe osteoarthritis pain: results from a randomized, placebo-controlled, double-blind trial and an open label extension trial. J Pain Symptom Manage. 2002;23:278-91.
- Allan L, Hays H, et al. Randomized crossover trial of transdermal fentanyl and sustained release oral morphine for treating chronic non-cancer pain. BMJ. 2001;322:1-7.
- 42. Katz N, Hale M, Morris D, Stauffer J. Morphine sulfate and naltrexone hydrochloride extended release capsules in patients with chronic osteoarthritis pain. Postgrad Med. 2010 Jul;122(4):112-28.
- 43. Gimbel JS, Richards P, Portenoy RK. Controlled-release oxycodone for pain in diabetic neuropathy. Neurology. 2003;60:927-34
- 44. Ma K, Jiang W, Zhou Q, Du DP. The efficacy of oxycodone for management of acute pain episodes in chronic neck pain patients. Int J Clin Pract. 2008;62(2):241-7.
- 45. Watson CPN, Moulin D, Watt-Watson J, Gordon A, Eisenhoffer J. Controlled-release oxycodone relieves neuropathic pain: a randomized controlled trial in painful diabetic neuropathy. Pain. 2003;105:71-8.
- 46. Bruera E, et al. Randomized, double-blind, cross-over trial comparing safety and efficacy of oral controlled-release oxycodone with controlled-release morphine in patients with cancer pain. Journal of Clinical Oncology. 1998;16:3222-9.
- 47. Slatkin NE, Rhiner MI, Gould EM, Ma T, Ahdieh H. Long-term tolerability and effectiveness of oxymorphone extended release in patients with cancer (abstract). J Opioid Manag. 2010;6(3):181-91.
- 48. Sloan P, Slatkin N, Ahdieh H. Effectiveness and safety of oral extended-release oxymorphone for the treatment of cancer pain: a pilot study. Support Care Cancer. 2005;13:57-65.
- 49. Kivitz A, Má C, Ahdieh H, Galer BS. A two-week, multicenter, randomized, double-blind, placebo-controlled, dose-ranging, phase III trial comparing the efficacy of oxymorphone extended release and placebo in adults with pain associated with osteoarthritis of the hip or knee. Clinical Therapeutics. 2006;38(3):352-64.
- 50. Afilalo M, Etropolski MS, Kuperwasser B, Kelly K, Okamoto A, Van Hove I, et al. Efficacy and safety of tapentadol extended release compared to oxycodone controlled release for the management of moderate to severe chronic pain related to osteoarthritis of the knee: a randomized, double-blind, placebo- and active-controlled phase III study. Clin Drug Investig. 2010;30(8):489-505.
- 51. Buynak R, Shapiro DY, Okamoto A, Van Hove I, Rauschkolb C, Steup A, et al. Efficacy and safety of tapentadol extended release for the management of chronic low back pain: results of a prospective, randomized, double-blind, placebo- and active-controlled Phase III study. Expert Opin Pharmacother. 2010 Aug;11(11):1787-804.
- 52. Schwartz S, Etropolski M, Shapiro DY, Okamoto A, Lange R, Haeussler J, et al. Safety and efficacy of tapentadol ER in patients with painful diabetic peripheral neuropathy: results of a randomized-withdrawal, placebo-controlled trial. Curr Med Res Opin. 2011 Jan;27(1):151-62.
- 53. Singla N, Barrett T, Sisk L, Kostenbader K, Young J, Giuliani M. A randomized, double-blind, placebo-controlled study of the efficacy and safety of MNK-795, a dual-layer, biphasic, immediate-release and extended-release combination analgesic for acute pain. Current Medical Research and Opinion. 2014 Mar;30(3):349-359.
- 54. Madlung-Kratzer E, Spitzer B, Brosch R, Dunkel D, Haring C. A double-blind, randomized, parallel group study to compare the efficacy, safety and tolerability of slow-release morphine vs methadone in opioid-dependent in-patients willing to undergo detoxification. Addiction. 2009;104:1,549-57.
- National Comprehensive Cancer Network (NCCN). NCCN clinical practice guidelines in oncology: adult cancer pain. Fort Washington (PA): 2014.version 1 [cited 2014 Apr 14]. Available from: http://www.nccn.org/professionals/physician\_gls/pdf/pain.pdf.
- 56. Chou R, Fanciullo GJ, Fine PG, Adler JA, Ballantyne JC, Davies P, et al. Clinical guidelines for the use of chronic opioid therapy in chronic noncancer pain. J Pain. 2008 Feb;10(2):113-30.





# Therapeutic Class Overview Omega-3 Fatty Acids

# **Therapeutic Class**

Overview/Summary: This overview will focus on the omega-3 fatty acids products, which include icosapent ethyl (Vascepa®) and omega-3-acid ethyl esters (Lovaza®, Omtryg®). The agents are Food and Drug (FDA)-approved as an adjunct to diet to reduce triglyceride levels in adult patients with severe hypertriglyceridemia, defined as 500 mg/dL or more. 1-3 Icosapent ethyl is an ethyl ester of eicosapentaenoic acid (EPA), while omega-3-acid ethyl esters is a mixture of ethyl esters or free fatty acids primarily composed of EPA and docosahexaenoic acid (DHA). Each omega-3 acid ethyl esters capsule contains at least 900 mg of ethyl esters of omega-3 fatty acids sourced from fish oil, which are predominantly EPA (approximately 465 mg) and DHA (approximately 375 mg). Icosapent ethyl is a newer omega-3 fatty acid formulation that also contains EPA obtained from fish oil; however, it contains at least 96% EPA and does not contain DHA. Studies suggest that this formulation does not cause significant increases in low density lipoprotein cholesterol (LDL-C) which has been associated with large doses of omega-3-acid ethyl esters. 1-4 The exact mechanism by which the agents reduce triglyceride levels is not completely understood. Inhibition of acyl-coenzyme A:1,2-diacylglycerol acyltransferase, increased mitochondrial and hepatic peroxisomal beta-oxidation, decreased hepatic lipogenesis, and increased plasma lipoprotein lipase activity are potential mechanisms of action that have been proposed. 1-4

Table 1. Current Medications Available in the Therapeutic Class<sup>1-3</sup>

Generic (Trade Name)	Food and Drug Administration-Approved Indications	Dosage Form/Strength	Generic Availability
icosapent ethyl (Vascepa®)	Adjunct to diet to reduce triglyceride levels in adult patients with severe (≥500 mg/dL) hypertriglyceridemia	Capsule: 1 gram	-
omega-3-acid ethyl esters (Lovaza®*, Omtryg®)	Adjunct to diet to reduce triglyceride levels in adult patients with severe (≥500 mg/dL) hypertriglyceridemia	Capsule: 1 gram (Lovaza <sup>®</sup> ) 1.2 gram (Omtryg <sup>®</sup> )	а

<sup>\*</sup> Generic available in at least one dosage form or strength.

#### **Evidence-based Medicine**

- Safety and efficacy of omega-3 fatty acids have been evaluated in several clinical trials.
  - Most studies have demonstrated that icosapent ethyl and prescription omega-3 acid ethyl esters can effectively lower triglycerides, as well as positively impact other lipid/lipoprotein parameters when used as monotherapy or in combination with fenofibrate or statins.<sup>5-23</sup>
  - Other studies have suggested no difference between omega-3 fatty acids and placebo or dietary therapy for the reducing the rate of graft occlusion, restenosis and cardiac events or revascularizations.<sup>24-26</sup>
  - In another study, omega-3 acid ethyl esters significantly reduced the risk of death, nonfatal myocardial infarction, and nonfatal stroke compared to vitamin E in patients who have experienced a recent myocardial infarction.<sup>27</sup>

# **Key Points within the Medication Class**

- According to Current Clinical Guidelines:<sup>28-34</sup>
  - o Recommendations in clinical guidelines regarding the use of omega-3 fatty acids are varied.
  - In general, therapeutic lifestyle changes, including diet, exercise, and smoking cessation, remain an essential modality in the management of patients with hypercholesterolemia.





- When LDL lowering is required, initial treatment with a statin is recommended and considered first line therapy for patients with established coronary heart disease (CHD) or CHD equivalents.
- Older guidelines suggest omega-3 fatty acids may reduce the risk of cardiovascular disease and may be reasonable for cardiovascular disease risk reduction while newer guidelines do not address the use or recommend against the use of omega-3 fatty acids for reducing the risk of cardiovascular disease due to limited data.
- Other Key Facts: 1-3
  - Dosing recommendations are similar for both icosapent ethyl and omega-3-acid ethyl esters, with 2 grams twice daily being recommended (2.4 grams twice daily for Omtryg<sup>®</sup>).
    - § Omega-3-acid ethyl esters may be given once daily at a dose of 4 or 4.8 grams, respectively.
  - All omega-3 fatty acid products should be taken with food.
  - These agents are considered safe, with very minimal side effects.
  - Omega-3-acid ethyl esters and icosapent ethyl have not been studied in renal or hepatic impairment.
  - Currently, only Lovaza® (omega-3-acid ethyl esters) is available generically.

#### References

- 1. Vascepa® [package insert]. Bedminster (NJ): Amarin Pharma Inc. 2013 Nov.
- 2. Lovaza® [package insert]. Research Triangle Park (NC): GlaxoSmithKline LLC. 2014 May.
- 3. Omtryg<sup>®</sup> [package insert]. Arlington (VA): Trygg Pharma, Inc. 2014 May.
- Clinical Pharmacology [database online]. Tampa, FL: Gold Standard, Inc.; 2015. Available at: http://www.clinicalpharmacology-ip.com/. [cited 2015 May 1].
- Bays HE, Ballantyne CM, Kastelein JJ, et al. Eicosapentaenoic acid ethyl ester (AMR101) therapy in patients with very high triglyceride levels (from the Multi-center, plAcebo-controlled, Randomized, double-blINd, 12-week study with an open-label Extension [MARINE] trial). Am J Cardiol. 2011 Sep;108(5):682-690.
- Ballantyne CM, Bays HE, Kastelein JJ, et al. Efficacy and safety of eicosapentaenoic acid ethyl ester (AMR101) therapy in statin-treated patients with persistent high triglycerides (from the ANCHOR study). Am J Cardiol. 2012 Oct;110(7):984-992.
- 7. Shearer GC, Pottala JV, Hansen SN, Brandenburg V, and Harris WS. Effects of prescription niacin and omega-3 fatty acids on lipids and vascular function in metabolic syndrome: a randomized controlled trial. J Lipid Res. 2012 Nov;53(11):2429-2435.
- 8. Pownall HJ, Brauchi D, Kilinc C, Osmundsen K, Pao Q, Payton-Ross C, et al. Correlation of serum triglyceride and its reduction by omega-3 fatty acids with lipid transfer activity and the neutral lipid compositions of high-density and low-density lipoproteins. Atherosclerosis. 1999;143:285-97.
- McKeone BJ, Osmundsen K, Brauchi D, Pao Q, Payton-Ross C, Kilinc C, et al. Alterations in serum phosphatidylcholine fatty acyl species by eicosapentaenoic and docosahexaenoic ethyl esters in patients with severe hypertriglyceridemia. J Lipid Res. 1997;38:429-36.
- 10. Calabresi L, Donati D, Pazzucconi F, Sirtori CR, Franceschini G. Omacor in familial combined hyperlipidemia: effects on lipids and low density lipoprotein subclasses. Atherosclerosis. 2000;148:387-96.
- 11. Calabresi L, Villa B, Canavesi M, Sirtori CR, James RW, Bernini F, Franceschini G. An omega-3 polyunsaturated fatty acid concentrate increases plasma high-density lipoprotein 2 cholesterol and paraoxonase levels in patients with familial combined hyperlipidemia. Metabolism. 2004 Feb;53(2):153-8.
- 12. Bays HE, McKenney J, Maki KC, et al. Effects of prescription omega-3-acid ethyl esters on non-high-density lipoprotein cholesterol when coadministered with escalating doses of atorvastatin. Mayo Clin Proc 2010;85:122-8.
- Durrington PN, Bhatnagar D, Mackness MI, et al. An omega-3 polyunsaturated fatty acid concentrate administered for one year decreased triglycerides in simvastatin treated patients with coronary heart disease and persisting hypertriglyceridemia. Heart 2001;85:544–548.
- 14. Nordoy A, Bonaa KH, Nilsen H, et al. Effects of simvastatin and omega-3 fatty acids on plasma lipoproteins and lipid peroxidation in patients with combined hyperlipidemia. J Intern Med 1998;243:163–170.
- 15. Davidson MH, Stein EA, Bays HE, Maki KC, Doyle RT, Shalwitz RA, et al. Efficacy and tolerability of adding prescription omega-3 fatty acids 4 g/d to simvastatin 40 mg/d in hypertriglyceridemic patients: an 8-week, randomized, double-blind, placebo-controlled study. Clin Ther. 2007 Jul;29(7):1354-67.
- 16. Maki KC, Dicklin MR, Davidson MH, Doyle RT, Ballantyne CM; COMBination of prescription omega-3 with simvastatin (COMBOS) Investigators. Am J Caridol. 2010 May;105(10):1409-12.
- 17. Bays HE, Maki KC, McKenney J, et al. Long-term up to 24-month efficacy and safety of concomitant prescription omega-3-acid ethyl esters and simvastatin in hypertriglyceridemic patients. Curr Med Res Opin 2010;26:907-15.
- Maki KC, McKenney JM, Reeves MS, et al. Effects of adding prescription omega-3 acid ethyl esters to simvastatin (20 mg/day) on lipids and lipoprotein particles in men and women with mixed dyslipidemia. Am J Cardiol 2008;102:429-33.
- Peters BS, Wierzbicki AS, Moyle G, Nair D, Brockmeyer N. The effect of a 12-week course of omega-3 polyunsaturated fatty acids on lipid parameters in hypertriglyceridemic adult HIV-infected patients undergoing HAART: a randomized, placebocontrolled pilot trial. Clin Ther. 2012;34:67-76.
- 20. Roth EM, Bays HE, Forker AD, et al. Prescription omega-3 fatty acid as an adjunct to fenofibrate therapy in hypertriglyceridemic patients. J Cardiovasc Pharmacol 2009;54:196-203.





- 21. Koh KK, Quon MJ, Shin KC, Lim S, Lee Y, Sakuma I, et al. Significant differential effects of omega-3 fatty acids and fenofibrate in patients with hypertriglyceridemia. Atherosclerosis. 2012;220:537-44.
- 22. Stalenhoef AFH, de Graaf J, Wittekoek ME, Bredie SJH, Demacker PNM, Kastelein JJP. The effect of concentrated n-3 fatty acids vs gemfibrozil on plasma lipoproteins, low density lipoprotein heterogeneity and oxidizability in patients with hypertriglyceridemia. Atherosclerosis. 2000;153:129-38.
- 23. Van Dam M, Stalenhoef AFH, Wittekoek J, et al. Efficacy of concentrated omega-3 fatty acids in hypertriglyceridemia: A comparison with gemfibrozil. Clin Drug Invest 2001;21:175–181.
- 24. Eritsland L, Arnesen H, Gronseth K, et al. Effect of dietary supplementation with n-3 fatty acids on coronary artery bypass graft patency. Am J Cardiol 1996;77:31–36.
- 25. Johansen O, Brekke M, Seljeflot I, et al., Coronary Angioplasty Restenosis Trial. n-3 fatty acids do not prevent re stenosis after coronary angioplasty: Results from the CART study. J Am Coll Cardiol 1999; 33:1619-1626.
- Nilsen DWT, Albrelasen G, Landmark K, et al. Effects of a high-dose concentration of n-3 fatty acids or corn oil introduced early
  after an acute myocardial infarction on serum triacylglycerol and HDL cholesterol. Am J Clin Nutr 2001;74:50–56.
- 27. GISSI-Prevenzione Investigators. Dietary supplementation with n-3 polyunsaturated fatty acids and vitamin E after myocardial infarction: results of the GISSI-Prevenzione trial. Gruppo Italiano per lo Studio della Sopravvivenza nell'Infarto miocardico. Lancet. 1999 Aug 7;354(9177):447-55.
- 28. The American Heart Association requests that this document be cited as follows: Stone NJ, Robinson J, Lichtenstein AH, Bairey Merz CN, Blum CB, Eckel RH, Goldberg AC, Gordon D, Levy D, Lloyd-Jones DM, McBride P, Schwartz JS, Shero ST, Smith SC Jr, Watson K, Wilson PWF. 2013 ACC/AHA guideline on the treatment of blood cholesterol to reduce atherosclerotic cardiovascular risk in adults: a report of the American College of Cardiology/American Heart Association Task Force on Practice Guidelines. Circulation. 2013;00:000–000. DOI: 10.1161/01.cir.0000437738.63853.7a.
- 29. National Institutes of Health: National Cholesterol Education Program. Third report of the National Cholesterol Education Program (NCEP) Expert Panel on Detection, Evaluation, and Treatment of High Blood Cholesterol in Adults (Adult Treatment Panel III) final report. Circulation 2002;106:3143-421.
- 30. National Institute for Health and Clinical Excellence. Lipid modification: cardiovascular risk assessment: the modification of blood lipids for the primary and secondary prevention of cardiovascular disease. National Institute for Health and Clinical Excellence; London (UK): 2014 [cited 2014 Aug 15]. Available from: https://www.nice.org.uk/Guidance.
- 31. Jellinger PS, Smith DA, Mehta AE, Ganda O, Handelsman Y, Rodbard HW et al. American Association of Clinical Endocrinologists' Guidelines for Management of Dyslipidemia and Prevention of Atherosclerosis. Endocr Pract. 2012 Mar-Apr;18 Suppl 1:1-78.
- 32. Smith SC Jr, Benjamin EJ, Bonow RO, Braun LT, Creager MA, Franklin BA, et al. AHA/ACCF secondary prevention and risk reduction therapy for patients with coronary and other atherosclerotic vascular disease: 2011 update: a guideline from the American Heart Association and American College of Cardiology Foundation endorsed by the World Heart Federation and the Preventive Cardiovascular Nurses Association. J Am Coll Cardiol. 2011 Nov 29;58(23):2432-46.
- 33. Institute for Clinical Systems Improvement (ISCI). Healthcare guideline: lipid management in adults 12th ed., 2011 [guideline on the Internet]. ICSI. 2011 [cited 2013 Jul 3]. Available from: http://www.icsi.org/lipid\_management\_3/lipid\_management\_in\_adults\_4.html.
- 34. Perk J, De Backer G, Gohlke H, Graham I, Reiner Z, Verschuren WM, et al. European Guidelines on cardiovascular disease prevention in clinical practice (version 2012): The Fifth Joint Task Force of the European Society of Cardiology and Other Societies on Cardiovascular Disease Prevention in Clinical Practice (constituted by representatives of nine societies and by invited experts). Developed with the special contribution of the European Association for Cardiovascular Prevention & Rehabilitation (EACPR). Eur J Prev Cardiol. 2012 Aug;19(4):585-667.





# Therapeutic Class Overview Inhaled Anticholinergics

## **Therapeutic Class**

Overview/Summary: The inhaled anticholinergics (anticholinergics) are a class of bronchodilators primarily used in the management of chronic obstructive pulmonary disease (COPD), a condition characterized by progressive airflow restrictions that are not fully reversible. 1-3 Symptoms associated with COPD typically include dyspnea, cough, sputum production, wheezing and chest tightness. Specifically, inhaled anticholinergics work via the inhibition of acetylcholine at parasympathetic sites in bronchial smooth muscle causing bronchodilation. Meaningful increases in lung function can be achieved with the use of inhaled anticholinergics in patients with COPD. 1-3 The available single-entity inhaled anticholinergics include aclidinium (Tudorza® Pressair), ipratropium (Atrovent®, Atrovent® HFA), tiotropium (Spiriva® HandiHaler, Spiriva Respimat®) and umeclidinium (Incruse Ellipta®). Ipratropium, a short-acting bronchodilator, has a duration of action of six to eight hours and requires administration four times daily. Aclidinium and tiotropium are both considered long-acting bronchodilators. Aclidinium is dosed twice daily, while tiotropium and umeclidinium are administered once daily. Ipratropium is available as a metered dose aerosol inhaler for oral inhalation as well as a solution for nebulization. Both aclidinium and tiotropium are available as dry powder inhalers for oral inhalation. Additionally, tiotropium is formulated as a soft mist inhaler. 4.9 The combination products include ipratropium/albuterol, which is available as an inhaler (Combivent Respimat®) and solution for nebulization (DuoNeb<sup>®</sup>), and umeclidinium/vilanterol (Anoro Ellipta<sup>®</sup>), which is available as a powder inhaler for oral inhalation. <sup>10-12</sup> Aclidinium, ipratropium, tiotropium, umeclidinium and umeclidinium/vilanterol are Food and Drug Administration (FDA)-approved for the maintenance treatment of bronchospasm associated with COPD, including chronic bronchitis and emphysema. Tiotropium is the only inhaled anticholinergic that is FDA-approved for reducing exacerbations associated with COPD. Ipratropium/albuterol is indicated for the treatment of bronchospasms associated with COPD in patients who require more than one bronchodilator. Ipratropium and ipratropium/albuterol solutions for nebulization are the only inhaled anticholinergic products that are currently available generically. 11-12 According to the Global Initiative for Chronic Obstructive Lung Disease (GOLD) guidelines, inhaled bronchodilators are preferred for the management of COPD. Regular use of long-acting β<sub>2</sub>-agonists or short- or long-acting anticholinergics improves health status and long-acting anticholinergics reduce the rate of COPD exacerbations and improve the effectiveness of pulmonary rehabilitation. The choice of agent should be based on availability and individual response in terms of symptom relief and side effects. The GOLD guidelines emphasize that the use of long-acting bronchodilators is more effective and convenient than the use of short-acting bronchodilators.

Table 1. Current Medications Available in Therapeutic Class<sup>4-12</sup>

Generic (Trade Name)	Food and Drug Administration Approved Indications	Dosage Form/Strength	Generic Availability
Single Entity Ag	jents		
Aclidinium (Tudorza <sup>®</sup> )	Bronchospasm associated with COPD, maintenance treatment	Powder for oral inhalation: 400 µg	-
Ipratropium* (Atrovent HFA <sup>®</sup> )	Bronchospasm associated with COPD, maintenance treatment	Aerosol for oral inhalation (Atrovent HFA®): 17 μg	а
		Solution for nebulization: 500 µg	
Tiotropium (Spiriva <sup>®</sup>	Bronchospasm associated with COPD, maintenance treatment; reduce	Aerosol for inhalation (Spiriva Respimat®):	-





Generic (Trade Name)	Food and Drug Administration Approved Indications	Dosage Form/Strength	Generic Availability
HandiHaler,	exacerbations in patients with COPD	2.5 µg/actuation	
Spiriva		Develor for eval inhelation	
Respimat <sup>®</sup> )		Powder for oral inhalation (Spiriva® HandiHaler):	
		18 µg	
Umeclidinium	Bronchospasm associated with COPD,	Powder for oral	
(Incruse	maintenance treatment	inhalation:	-
Ellipta <sup>®</sup> )		62.5 µg	
Combination Pr			
Ipratropium/	Patients with chronic obstructive	Inhalation spray (inhaler)	
albuterol	pulmonary disease on a regular aerosol	(Combivent Respimat®):	
(Combivent®,	bronchodilator who continue to have	20/100 μg <sup>§</sup>	
DuoNeb®*)	evidence of bronchospasm and who	Colution for pobulization	
	require a second bronchodilator†; treatment of bronchospasm associated	Solution for nebulization (DuoNeb <sup>®</sup> *):	а
	with chronic obstructive pulmonary	0.5/3.0 mg (3 mL vials)	
	disease in patients requiring more than	0.0/0.0 mg (0 mz vidio)	
	one bronchodilator‡		
Umeclidinium/	Long-term, once-daily, maintenance	Powder for oral	
vilanterol	treatment of airflow obstruction in	inhalation:	
(Anoro Ellipta®)	patients with chronic obstructive	62.5/25 μg	-
	pulmonary disease, including chronic		
0000	bronchitis and/or emphysema		

COPD=chronic obstructive pulmonary disease

- The inhaled anticholinergics have demonstrated to improve lung function and/or exercise tolerance in patients with chronic obstructive pulmonary disease (COPD). 14-72
- FDA approval of tiotropium soft mist inhaler (Spiriva Respimat<sup>®</sup>) was based on five double-blind, placebo/active controlled, randomized clinical trials. Patients were ≥40 years of age with a diagnosis of COPD, FEV<sub>1</sub> ≤60% of predicted, FEV<sub>1</sub>/FVC ≤0.7 and a smoking history ≥10 pack-years. 8,15-17
  - Significant improvement in trough FEV<sub>1</sub> compared to placebo in all five confirmatory trials. Mean change from baseline in trough FEV<sub>1</sub> at end of treatment for trials one and two (12 weeks) were 0.11 L (95% CI, 0.04 to 0.18) and 0.13 L (95% CI, 0.07 to 0.18). Mean change in trough FEV<sub>1</sub> at end of treatment for trails three, four and five (48 weeks) was 0.14 (95% CI, 0.10 to 0.18), 0.11 (95% CI, 0.08 to 0.15), and 0.10 (95% CI, 0.09 to 0.12; P values not reported).<sup>8,15-17</sup>
  - o In the pooled analysis of trials three and four, tiotropium soft mist inhaler 5 μg significantly reduced the number of COPD exacerbations compared to placebo with 0.78 exacerbations per patient year compared to 1.0 exacerbations per patient year, respectively, with a rate ratio of 0.78 (95% CI, 0.67 to 0.92). Time to first exacerbation was also delayed in tiotropium soft mist inhaler patients.<sup>8,16</sup>
  - The TIOSPIR (Tiotropium Respimat Inhaler and the Risk of Death in COPD) study evaluated mortality. All-cause mortality at the end of the study was similar between the two tiotropium groups (soft mist compared to dry powder), with an estimated hazard ratio of 0.96 (95% CI, 0.84 to 1.09). 8,18
- In general, the inhaled anticholinergics have been demonstrated to improve lung function and exercise tolerance in patients with COPD. Few head-to-head trials have noted significant differences in improvements in lung function favoring tiotropium over ipratropium. 15,37-38





<sup>\*</sup> Generic available in at least one dosage form or strength.

<sup>†</sup> Combivent Respimat®.

<sup>‡</sup> DuoNeb®.

<sup>§</sup> Delivering 18 µg of ipratropium and 103 µg of albuterol (90 µg albuterol base).

- In a large study of current or former smokers with COPD (N=828), patients were randomized to receive aclidinium 200 or 400 μg twice daily or placebo over 24 weeks. The mean change from baseline in trough forced expiratory volume in one second (FEV<sub>1</sub>), the primary endpoint, was significantly higher in patients treated with aclidinium 200 or 400 μg compared to patients randomized to receive placebo (99±22 and 128±22 mL, respectively; P<0.0001).<sup>21</sup>
- In a 12-week study by Kerwin et al, patients randomized to receive aclidinium 200 or 400 μg twice daily experienced a statistically significant increase from baseline in trough FEV<sub>1</sub> compared to patients in the placebo group (86 and 124 mL, respectively; P<0.0001 for both).<sup>22</sup> Significant improvements persisted through 52 weeks in an extension study.<sup>23</sup>
- Singh and colleagues conducted a small, five-way crossover study evaluating 100, 200 and 400 μg of aclidinium, formoterol 12 μg or placebo. Following seven days of treatment, the change from baseline in FEV<sub>1</sub> area under the curve over 12 hours (FEV<sub>1</sub> area under the curve [AUC]<sub>0-12</sub>) was 154 mL in the aclidinium 100 μg group, 176 mL in the aclidinium 200 μg group, 208 mL in the aclidinium 400 μg group and 210 mL for the formoterol 12 μg group compared to placebo (P<0.0001 for all compared to placebo). The difference in FEV<sub>1</sub> AUC<sub>0-12</sub> between the aclidinium 400 μg and formoterol 12 μg treatment groups was not statistically significant (P value not reported).<sup>48</sup>
- There is inconsistent data regarding a clinical advantage of tiotropium over other long-acting bronchodilators, although in one trial, tiotropium significantly increased the time to first exacerbation by 42 days compared to salmeterol (187 vs 145 days; P<0.001).</li>
- When tiotropium is used in combination with a bronchodilator from a different pharmacologic class, a significant clinical advantage is demonstrated.<sup>61,62</sup>
- In comparison to other short-acting bronchodilators, ipratropium does not appear to offer any significant advantages. In a systematic review, there was no statistically significant difference in short-term FEV<sub>1</sub> changes (up to 90 minutes post dose) between individuals receiving ipratropium compared to a  $\beta_2$ -adrenergic agonist (P value not reported).<sup>48</sup>
- As with tiotropium, improved outcomes are achieved when ipratropium is used in combination with other bronchodilators.<sup>50,51</sup> Furthermore, ipratropium/albuterol has consistently demonstrated statistically significant improvements in FEV<sub>1</sub> and forced vital capacity in clinical studies when compared to either agent alone.<sup>41-45</sup>
- The ipratropium/albuterol (Combivent Respimat<sup>®</sup>) inhaler has demonstrated improvements in FEV<sub>1</sub> that are equivalent to the aerosol metered dose inhaler.<sup>46</sup>
- Umeclidinium/vilanterol 62.5/25 μg once daily was compared to placebo and the single agents, umeclidinium 62.5 μg once daily and vilanterol 25 μg once daily. The primary endpoint of trough FEV<sub>1</sub> on treatment day 169 was significantly improved in all treatment groups compared to placebo (P<0.001 for all). In addition, umeclidinium/vilanterol treated patients also had significant improvements compared to monotherapy with umeclidinium and vilanterol (0.052 L; P=0.004 and 0.095 L; P<0.001 respectively).</li>

- According to Current Clinical Guidelines:
  - The Global Initiative for Chronic Obstructive Lung Disease guidelines state that inhaled bronchodilators are preferred for the management of chronic obstructive pulmonary disease (COPD). Regular use of long-acting  $\beta_2$ -agonists or short- or long-acting anticholinergics improves health status and long-acting anticholinergics reduce the rate of COPD exacerbations and improve the effectiveness of pulmonary rehabilitation. The choice of agent should be based on availability and individual response in terms of symptom relief and side effects. The use of long-acting bronchodilators is more effective and convenient than short-acting bronchodilators.
  - The National Institute for Clinical Excellence states that short-acting bronchodilators should be the initial empiric treatment for the relief of breathlessness and exercise limitation while long-acting bronchodilators should be used in patients who remain symptomatic with use of short-acting agents. Once-daily long-acting anticholinergic agents are preferred compared to four-times-daily short-acting anticholinergic agents in patients with stable COPD who remain





symptomatic despite use of short-acting agents and in whom the decision has been made to begin regular maintenance therapy with an anticholinergic.<sup>2</sup>

- Other Kev Facts:
  - o Tiotropium (Spiriva® HandiHaler, Spiriva Respimat®) is the only agent within the class that is Food and Drug Adminisatrion-approved to reduce the risk of COPD exacerbations. 7.8
  - Umeclidinium/vilanterol is the first combination product containing a long-acting anticholinergic and long-acting β<sub>2</sub>-agonist. 12

- Global Initiative for Chronic Lung Disease (GOLD). Global strategy for the diagnosis, management, and prevention of chronic obstructive pulmonary disease [guideline on the internet]. Global Initiative for Chronic Lung Disease World Health Organization; 2014 [cited 2015 Jan 26]. Available from: http://www.goldcopd.org/.
- National Institute for Health and Clinical Excellence. Management of chronic obstructive pulmonary disease in adults in primary and secondary care (partial update). [guideline on the internet]. 2010 [cited 2015 Jun Jan 26]. Available from: www.nice.org.uk/guidance/CG101.
- Qaseem A, Wilt TJ, Weinberger SE, Hanania NA, Criner G, van der Molen T, et al. Diagnosis and management of stable chronic obstructive pulmonary disease: a clinical practice guideline update from the American College of Physicians, American College of Chest Physicians, American Thoracic Society, and European Respiratory Society. Ann Intern Med. 2011 Aug 2;155(3):179-91.
- Tudorza® Pressair [package insert]. St. Louis (MO): Forest Pharmaceuticals Inc.; 2014 Jul.
- Atrovent® HFA [package insert]. Ridgefield (CT): Boehringer Ingelheim Pharmaceuticals, Inc.; 2012 Aug.
- Ipratropium bromide solution [package insert]. Mylan Pharmaceuticals, Inc.; 2012 Jul.
- Spiriva® HandiHaler [package insert]. Ridgefield (CT): Boehringer Ingelheim Pharmaceuticals, Inc.; 2014 Apr. Spiriva Respimat® [package insert]. Ridgefield (CT): Boehringer Ingelheim Pharmaceuticals, Inc.; 2014 Nov.
- Incruse Ellipta® [package insert]. Research Triangle Park (NC): GlaxoSmithKline; 2014 Jun.
- Combivent Respimat® [package insert]. Ridgefield (CT): Boehringer Ingelheim Pharmaceuticals, Inc; 2014 Oct.
- DuoNeb® [package insert]. Napa (CA): Dey, L.P.; 2012 May.
- 12. Anoro Ellipta® [package insert]. Research Triangle Park (NC): GlaxoSmithKline; 2014 May.
- 13. Micromedex® Healthcare Series [database on the Internet]. Greenwood Village (CO): Thomson Micromedex; 2014 [cited 2015 Jan 26]. Available from: http://www.thomsonhc.com/.
- Caillaud D, Le Merre C, Martinat Y, Aguilaniu B, Pavia D. A dose-ranging study of tiotropium delivered via Respimat Soft Mist Inhaler or HandiHaler in COPD patients. Int J Chron Obstruct Pulmon Dis. 2007;2(4):559-65.
- Voshaar T, Lapidus R, Maleki-Yazdi R, Timmer W, Rubin E, Lowe L, et al. A randomized study of tiotropium Respimat Soft Mist inhaler vs. ipratropium pMDI in COPD. Respir Med. 2008 Jan; 102(1):32-41. Epub 2007 Nov 8.
- Bateman E, Singh D, Smith D, Disse B, Towse L, Massey D, et al. Efficacy and safety of tiotropium Respimat SMI in COPD in two 1-year randomized studies. Int J Chron Obstruct Pulmon Dis. 2010 Aug 9;5:197-208.
- 17. Bateman ED, Tashkin D, Siafakas N, Dahl R, Towse L, Massey D, et al. A one-year trial of tiotropium Respimat plus usual therapy in COPD patients. Respir Med. 2010 Oct;104(10):1460-72. doi: 10.1016/j.rmed.2010.06.004. Wise RA1, Anzueto A, Cotton D, Dahl R, Devins T, Disse B, et al; TIOSPIR Investigators. Tiotropium Respimat inhaler and the
- risk of death in COPD. N Engl J Med. 2013 Oct 17;369(16):1491-501. doi: 10.1056/NEJMoa1303342. Epub 2013 Aug 30.
- 19. Singh S, Loke Y, Furberg C. Inhaled anticholinergics and risk of major adverse cardiovascular events in patients with chronic obstructive pulmonary disease a systematic review and meta-analysis. JAMA. 2008;300(12):1439-50.
- Lee T, Pickard A, Au D, Bartle B, Weiss K. Risk for death associated with medications for recently diagnosed chronic obstructive pulmonary disease. Ann Intern Med. 2008;149:380-90.
- 21. Jones PW, Singh D, Bateman ED, Agusti A, Lamarca R, de Miquel G, et al. Efficacy and safety of twice-daily aclidinium
- bromide in COPD patients: the ATTAIN study. Eur Respir J. 2012 Oct;40(4):830-6.

  22. Kerwin EM, D'Urzo AD, Gelb AF, Lakkis H, Garcia Gil E, Caracta CF, et al. Efficacy and safety of a 12-week treatment with twice-daily aclidinium bromide in COPD patients (ACCORD COPD I). COPD. 2012 Apr;9(2):90-101.
- 23. D'Urzo A, Kerwin E, Rennard S, He T, Gil EG, Caracta C. One-Year Extension Study of ACCORD COPD I: Safety and Efficacy of Two Doses of Twice-daily Aclidinium Bromide in Patients with COPD. COPD. 2013 May 16. [Epub ahead of print].
- 24. Rennard SI, Scanlon PD, Ferguson GT, Rekeda L, Maurer BT, Garcia Gil E, et al. ACCORD COPD II: a randomized clinical trial to evaluate the 12-week efficacy and safety of twice-daily aclidinium bromide in chronic obstructive pulmonary disease patients. Clin Drug Investig. 2013 Dec;33(12):893-904. doi: 10.1007/s40261-013-0138-1.
- Ogale SS, Lee TA, Au DH, et al. Cardiovascular events with ipratropium bromide in COPD. Chest 2010;137(1):13-9.
- 26. Casaburi R, Kukafka D, Cooper CB, Witek TJ Jr, Kesten S. Improvement in exercise tolerance with the combination of tiotropium and pulmonary rehabilitation in patients with COPD. Chest. 2005;127(3):809-17.
- Tashkin D, Celli B, Senn S, Burkhart D, Ketsen S, Menjoge S, et al. A four-Year Trial of tiotropium in chronic obstructive pulmonary disease. N Engl J Med. 2008;359:1543-54.
- Decramer M, Celli B, Kesten S, Lystig T, Mehra S, Tashkin DP, et al. Effect of tiotropium on outcomes in patients with moderate chronic obstructive pulmonary disease (UPLIFT): a prespecified subgroup analysis of a randomized controlled trial. Lancet. 2009;374:1171-8.
- Troosters T, Celli B, Lystig T, Kesten S, Mehra S, Tashkin DP, et al. Tiotropium as a first maintenance drug in COPD: secondary analysis of the UPLIFT trial. Eur Respir J. 2010;36:65-73.
- 30. Celli B, Decramer M, Kesten S, Liu D, Mehra S, Tashkin DP, et al. Mortality in the four-year trial of tiotropium (UPLIFT) in patients with chronic obstructive pulmonary disease. Am J Respir Crit Care Med. 2009;180:948-55.





- 31. Singh S, Loke YK, Enright PL, Furberg CD. Mortality associated with tiotropium mist inhaler in patients with chronic obstructive pulmonary disease: systematic review and meta-analysis of randomized controlled trials. BMJ. 2011 Jun 14;342:d3215. Celli B, Decramer M, Leimer I, et al. Cardiovascular safety of tiotropium in patients with COPD. Chest 2010;137(1):20-30.
- 33. Halpin D, Menjoge S, Viel K. Patient-level pooled analysis of the effect of tiotropium on COPD exacerbations and related hospitalizations. Prim Care Resp J. 2009;18(2):106-13.
- 34. Kerstjens HA, Engel M, Dahl R, Paggiaro P, Beck E, Vandewalker M, et al. Tiotropium in asthma poorly controlled with standard combination therapy. N Engl J Med. 2012 Sep 27;367(13):1198-207.
- Canto N, Riberio J, Neder J, Chiappa G. Addition of tiotropium to formoterol improves inspiratory muscle strength after exercise in COPD. Respiratory Medicine. 2012 June;106:1404-12.
- Trivedi R, Richard N, Mehta R, Church A. Umeclidinium in patients with COPD: a randomised, placebo-controlled study. Respir J. 2014 Jan;43(1):72-81.
- 37. Beier J, Kirsten AM, Mrůz R, Segarra R, Chuecos F, Caracta C, et al. Efficacy and Safety of Aclidinium Bromide Compared to Placebo and Tiotropium in Patients with Moderate-to-Severe Chronic Obstructive Pulmonary Disease: Results from a 6-week, Randomized, Controlled Phase liib Study. COPD. 2013 Jul 2. [Epub ahead of print].
- 38. van Noord JA, Bantje TA, Eland ME, Korducki L, Cornelissen PJ. A randomized controlled comparison of tiotropium and ipratropium in the treatment of COPD. Thorax. 2000;55(4):289-94.
- Vincken W, van Noord JA, Greefhorst AP, Bantje TA, Kesten S, Korducki L, et al. Improved health outcomes in patients with COPD during one year's treatment with tiotropium. Eur Respir J. 2002;19(2):209-16.
- 40. Niewoehner DR, Lapidus R, Cote C, et al. Therapeutic conversion of the combination of ipratropium and albuterol in patients with chronic obstructive pulmonary disease. Pulm Pharmacol Ther. 2009;22(6):587-92.
- 41. Ikeda A, Nishimura K, Koyama H, Izumi T. Bronchodilating effects of combined therapy with clinical dosages of ipratropium bromide and salbutamol for stable COPD: comparison with ipratropium alone. Chest. 1995;107:401-5.
- Bone R, Boyars M, Braun S. In chronic obstructive pulmonary disease, a combination of ipratropium and albuterol is more effective than either agent alone an 85-day multicenter trial. Chest. 1994:105:1411-9.
- Dorinsky PM, Reisner C, Ferguson GT, Menjoge SS, Serby CW, Witek TJ Jr. The combination of ipratropium and albuterol optimizes pulmonary function reversibility testing in patients with COPD. Chest. 1999;115:966-71.
- Friedman M, Serby CW, Menjoge SS, Wilson JD, Hilleman DE, Witek TJ Jr. Pharmacoeconomic evaluation of a combination of ipratropium plus albuterol compared to ipratropium alone and albuterol alone in COPD. Chest. 1999;115:635-41.
- Tashkin DP, Klein GL, Colman SS, Zayed H, Schonfeld WH. Comparing COPD treatment: nebulizer, metered dose inhaler, and concomitant therapy. Amer J Med. 2007;120:435-41.
- Zuwallack R, De Salvo MC, Kaelin T, Bateman ED, Park CS, Abrahams R, et al. Efficacy and safety of ipratropium bromide/albuterol delivered via Respimat inhaler vs MDI. Respir Med. 2010 Aug;104(8):1179-88.
- Yohannes AM, Willgoss TG, Vestbo J. Tiotropium for treatment of stable COPD: a meta-analysis of clinically relevant outcomes. Respir Care. 2011 Apr;56(4):477-87.
- Singh D, Magnussen H, Kirsten A, Mindt S, Caracta C, Seoane B, et al. A randomized, placebo- and active-controlled dosefinding study of aclidinium bromide administered twice a day in COPD patients. Pulm Pharmacol Ther. 2012 Jun;25(3):248-53.
- 49. McCrory DC, Brown CD. Anticholinergic bronchodilators vs β2-sympathomimetic agents for acute exacerbations of chronic obstructive pulmonary disease. Cochrane Database of Systematic Reviews. 2002, Issue 4. Art. No.:CD003900.
- Matera MG, Caputi M, Cazzola M. A combination with clinical recommended dosages of salmeterol and ipratropium is not more effective than salmeterol alone in patients with chronic obstructive pulmonary disease. Respir Med. 1996;90(8):497-9.
- van Noord JA, de Munck DR, Bantie TA, Hop WC, Akveld ML, Bommer AM. Long-term treatment of chronic obstructive pulmonary disease with salmeterol and the additive effect of ipratropium. Eur Respir J. 2000;15(5):878-85.
- Wang J, Jin D, Zuo P, Wang T, Xu Y, Xiong W. Comparison of tiotropium plus formoterol to tiotropium alone in stable chronic obstructive pulmonary disease: a meta-analysis. Respirology. 2011 Feb;16(2):350-8.
- Barr RG, Bourbeau J, Camargo CA, Ram FS. Tiotropium for stable chronic obstructive pulmonary disease. Cochrane Database of Systematic Reviews. 2005, Issue 3. Art. No.:CD002876.
- 54. Donohue JF, Fogarty C, Lotvall J, Mahler DA, Worth H, Yorgancioglu A, et al. Once-daily bronchodilators for chronic obstructive pulmonary disease: indacaterol vs tiotropium. Am J Respir Crit Care Med. 2010;182:155-62.
- Vogelmeier C, Ramos-Barbon D, Jack D, Piggott S, Owen R, Higgins M, et al. Indacaterol provides 24-hour bronchodilation in COPD: a placebo-controlled blinded comparison with tiotropium. Respir Res. 2010 Oct 5;11:135.
- 56. Buhl R, Dunn LJ, Disdier C, Lassen C, Amos C, Henley M, et al. Blinded 12-week comparison of once-daily indacaterol and tiotropium in COPD. Eur Respir J. 2011 Oct;38(4):797-803.
- 57. Vogelmeier C, Hederer B, Glaab T, Schmidt H, Rutten-van Mölken MP, Beeh KM, et al. Tiotropium vs salmeterol for the prevention of exacerbations of COPD. N Engl J Med. 2011 Mar 24;364(12):1093-03.
- Brusasco V, Hodder R, Miravitlles M, Korducki L, Towse L, Kesten S. Health outcomes following treatment for six months with once daily tiotropium compared to twice daily salmeterol in patients with COPD. Thorax. 2003;58(5):399-404.
- Donohue JF, van Noord JA, Bateman ED, Langley SJ, Lee A, Witek TJ Jr, et al. A six-month placebo-controlled study comparing lung function and health status changes in COPD patients treated with tiotropium or salmeterol. Chest. 2002;122(1):47-55.
- 60. Kurashima K, Hara K, Yoneda K, Kanauchi T, Kagiyama N, Tokunaga D, et al. Changes in lung function and health status in patients with COPD treated with tiotropium or salmeterol plus fluticasone. Respirology. 2009;14:239-44.
- 61. Aaron S, Vanderheen K, Fegusson D, Maltais F, Bourbeau J, Goldstein R, et al. Tiotropium in combination with placebo, salmeterol, or fluticasone-salmeterol for treatment of chronic obstructive pulmonary disease. Ann Intern Med. 2007;146:545-55.
- Rabe K, Timmer W, Sagkrotis A, Viel K. Comparison of combination of tiotropium plus formoterol to salmeterol plus fluticasone in moderate COPD. Chest. 2008;143:255-62.
- 63. Decramer M, Anzueto A, Kerwin E, Kaelin T, Richard N, Crater G, Tabberer M, Harris S, Church A. Efficacy and safety of umeclidinium plus vilanterol vs tiotropium, vilanterol, or umeclidinium monotherapies over 24 weeks in patients with chronic obstructive pulmonary disease: results from two multicentre, blinded, randomised controlled trials. Lancet Respir Med. 2014 Jun;2(6):472-86.





- 64. Karner C, Cates CJ. Combination inhaled steroid and long-acting β2-agonist in addition to tiotropium vs tiotropium or combination alone for chronic obstructive pulmonary disease. Cochrane Database Syst Rev. 2011 Mar 16;(3):CD008532.
- 65. Puhan MA, Bachmann LM, Kleijnen J, Ter Riet G, Kessels AG. Inhaled drugs to reduce exacerbations in patients with chronic obstructive pulmonary disease: a network meta-analysis. BMC Med. 2009 Jan 14;7:2. doi: 10.1186/1741-7015-7-2.
- 66. Dong YH, Lin HH, Shau WY, Wu YC, Chang CH, Lai MS. Comparative safety of inhaled medications in patients with chronic obstructive pulmonary disease: systematic review and mixed treatment comparison meta-analysis of randomized controlled trials. Thorax. 2013;68:48-56.
- 67. Rodrigo J, Castro-Rodriguez JA, Nannini LJ, et al. Tiotropium and risk for fatal and nonfatal cardiovascular events in patients with chronic obstructive pulmonary disease: systematic review with meta-analysis. Respir Med. 2009;103 (10):1421-9.
- 68. Baker WL, Baker EL, Coleman Cl. Pharmacologic treatments for chronic obstructive pulmonary disease: a mixed-treatment comparison meta-analysis. Pharmacotherapy. 2009;29(8):891-905.
- 69. Lee TA, Wilke C, Joo M, et al. Outcomes associated with tiotropium use in patients with chronic obstructive pulmonary disease. Ann Intern Med. 2009;169(15):1403-10.
- 70. Celli B, Crater G, Kilbride S, Mehta R, Tabberer M, Kalberg CJ, Church A. Once-daily umeclidinium/vilanterol 125/25 mcg in COPD: a randomized, controlled study. Chest. 2014 Jan 2. doi: 10.1378/chest.13-1579.
- 71. Donohue JF, Maleki-Yazdi MR, Kilbride S, Mehta R, Kalberg C, Church A. Efficacy and safety of once-daily umeclidinium/vilanterol 62.5/25 mcg in COPD. Respir Med. 2013 Oct;107(10):1538-46.
- 72. Kew KM, Dias S, Cates CJ. Long-acting inhaled therapy (beta-agonists, anticholinergics and steroids) for COPD: a network meta-analysis. Cochrane Database Syst Rev. 2014 Mar 26;3:CD010844.





Tab: Established Drug Classes

# Therapeutic Class Overview Neuropathic Pain Agents

## **Therapeutic Class**

• Overview/Summary: The agents approved by the Food and Drug Administration (FDA) for the treatment of neuropathic pain include duloxetine (Cymbalta®), gabapentin (Neurontin®), gabapentin extended-release (Gralise®), gabapentin enacarbil (Horizant®), lidocaine patches (Lidoderm®) and pregabalin (Lyrica®). These agents and their respective FDA-approved indications are listed in Table 1. The exact mechanisms by which these agents exert their analgesic effects are unknown. Neuropathic pain arises as a consequence of a lesion or disease that affects the nervous system. Symptoms often include a burning, tingling, sharp or stabling pain and may occur at any time of day. Despite the available medications for symptomatic relief and analgesia, their effectiveness is unpredictable, dosing can be complicated, onset of action is delayed and adverse events are common.

The analgesic properties of duloxetine are believed to result from potent inhibition of neuronal serotonin and norepinephrine reuptake and a less potent inhibition of dopamine reuptake. Duloxetine is typically dosed once daily for the treatment of diabetic neuropathy. 1 Gabapentin is structurally related to the inhibitory neurotransmitter gamma-aminobutyric acid (GABA) but has no effect on GABA binding, uptake or degradation.<sup>2</sup> Gabapentin is administered three times daily, while the extended-release formulation is administered once daily. Gabapentin enacarbil, a prodrug of gabapentin, is rapidly hydrolyzed to gabapentin in the gastrointestinal tract and is dosed twice daily for the management of postherpetic neuralgia. Gabapentin enacarbil does not demonstrate saturable absorption, resulting in a higher bioavailability and less variability in serum levels compared to gabapentin. Due to pharmacokinetic differences, the three gabapentin products are not interchangeable with one another.<sup>2-4</sup> Lidocaine is an amide-type local anesthetic that stabilizes neuronal membranes by inhibiting the ionic fluxes required for conduction of impulses. Topical application of the lidocaine patch is sufficient to produce analgesia, but results in minimal absorption.<sup>5</sup> The lidocaine topical patch should be applied to the painful area for 12 hours and then removed for the following 12 hours. 5 Pregabalin may produce anti-nociceptive effects through its high affinity binding to the  $\alpha 2\Delta$  subunit of voltage-gated sodium channels. As with gabapentin, pregabalin is structurally similar to GABA but does not directly bind to or augment the response of GABA. 6 Only gabapentin immediate-release is currently available generically.

Table 1. Current Medications Available in the Therapeutic Class<sup>1-6</sup>

Food and Drug Administration Approved Indications	Dosage Form/Strength	Generic Availability
Management of chronic musculoskeletal pain.	Delayed-release capsule: 20 mg	
Management of fibromyalgia.	30 mg   60 mg	
Management of neuropathic pain associated with diabetic peripheral neuropathy.	Č	а
Treatment of generalized anxiety disorder.		
Treatment of major depressive disorder.		
Adjunctive therapy in the treatment of partial seizures with and without secondary generalization in patients >12 years of age with epilepsy.	Capsule: 100 mg 300 mg 400 mg	а
	Indications  Management of chronic musculoskeletal pain.  Management of fibromyalgia.  Management of neuropathic pain associated with diabetic peripheral neuropathy.  Treatment of generalized anxiety disorder.  Treatment of major depressive disorder.  Adjunctive therapy in the treatment of partial seizures with and without secondary generalization in patients >12 years of age	Indications  Management of chronic musculoskeletal pain.  Management of fibromyalgia.  Management of neuropathic pain associated with diabetic peripheral neuropathy.  Treatment of generalized anxiety disorder.  Treatment of major depressive disorder.  Adjunctive therapy in the treatment of partial seizures with and without secondary generalization in patients >12 years of age  Delayed-release capsule: 20 mg 30 mg 60 mg  Capsule: 100 mg 300 mg





Generic (Trade Name)	Food and Drug Administration Approved Indications	Dosage Form/Strength	Generic Availability
	Adjunctive therapy in the treatment of partial seizures in patients 3 to 12 years of age.	Solution: 250 mg/5 mL	
	Management of postherpetic neuralgia.	Tablet: 600 mg 800 mg	
Gabapentin extended- release (Gralise <sup>®</sup> )	Management of postherpetic neuralgia.	Extended-release tablet: 300 mg 600 mg	-
Gabapentin enacarbil (Horizant <sup>®</sup> )	Management of postherpetic neuralgia.  Moderate-to-severe primary restless legs syndrome.	Extended-release tablet: 300 mg 600 mg	-
Lidocaine patch (Lidoderm®)	Management of postherpetic neuralgia.	Topical patch: 5%	а
Pregabalin (Lyrica®)	Adjunctive therapy for adult patients with partial onset seizures.  Management of fibromyalgia.  Management of neuropathic pain associated with diabetic peripheral neuropathy.  Management of neuropathic pain associated with spinal cord injury.	Capsule: 25 mg 50 mg 75 mg 100 mg 150 mg 200 mg 225 mg 300 mg Oral solution:	-
	Management of postherpetic neuralgia.	20 mg/mL	

<sup>\*</sup>Generic available in one dosage form or strength.

- All of the agents Food and Drug Administration (FDA)-approve for the treatment of neuropathic pain have demonstrated safety and efficacy in clinical studies when compared to placebo.
- Patients with postherpetic neuralgia who were transitioned from gabapentin to pregabalin demonstrated no significant difference in pain scores, based on a visual analog scale, with pregabalin compared to gabapentin. In a subset of patients who required an increase in the dosage of pregabalin to improve the analgesic effect after the transition, significant improvement in pain scores was observed.<sup>32</sup>
- In a 52-week, open-label study comparing duloxetine to routine care (gabapentin, amitriptyline or venlafaxine) for the treatment of diabetic peripheral neuropathic pain, there were no significant treatment-group differences observed in Euro Quality of Life assessment questionnaire scores; however, results differed with regard to short form (SF)-36 subscale scores. In one study, there were no significant treatment-group differences in SF-36 subscale scores, but other subscale scores for physical functioning, bodily pain, mental health and vitality favored duloxetine.
- A second head-to-head study demonstrated duloxetine to be non-inferior to pregabalin for the treatment of pain in patients with diabetic peripheral neuropathy who had experienced an inadequate pain response to gabapentin.<sup>35</sup>





- Several large meta-analyses and systematic reviews have been conducted that further support the safety and efficacy of these agents in their FDA-approved indications.<sup>36-43</sup>
- In a meta-analysis by Quilici et al, limited available clinical study data suitable for indirect comparison, demonstrated that duloxetine provides comparable efficacy and tolerability to that of gabapentin and pregabalin for the treatment of diabetic peripheral neuropathic pain.<sup>43</sup>

- According to Current Clinical Guidelines:
  - First-line treatments for postherpetic neuralgia include a tricyclic antidepressant, gabapentin, pregabalin or topical lidocaine patches.
  - Topical lidocaine may be considered first-line in the elderly, especially if there are concerns of adverse events with oral medications.
  - o For the treatment of diabetic neuropathy, the American Association of Clinical Endocrinology and American Academy of Neurology (AAN) recommend tricyclic antidepressants, anticonvulsants and topical capsaicin to provide symptomatic relief. Moreover, the AAN states that the use of duloxetine or venlafaxine should be considered. There is insufficient evidence to recommend one agent over another.
- Other Kev Facts:
  - o Immediate-release gabapentin (Neurontin®), duloxetine, and topical lidocaine patches are the agents within the class that are available generically.
  - Pregabalin (Lyrica<sup>®</sup>) is the only neuropathic pain agent that is classified as a controlled substance (Schedule V).

- 1. Cymbalta ® [package insert]. Indianapolis (IN): Eli Lilly and Company; 2014 Jul.
- 2. Neurontin® [package insert]. New York (NY): Pfizer Inc.; 2013 May.
- 3. Gralise® [package insert]. Menlo Park (CA): Depomed Inc.; 2012 Dec.
- 4. Horizant® [package insert]. Research Triangle Park (NC): GlaxoSmithKline; 2013 Jul.
- 5. Lidoderm® [package insert]. Chadds Ford (PA): Endo Pharmaceuticals Inc.; 2014 Jul.
- 6. Lyrica® [package insert]. New York (NY): Pfizer Inc.; 2013 Dec.
- 7. International Association for the Study of Pain (IASP). Pain: Clinical Updates, Pharmacological Management of Neuropathic Pain. Seattle, Washington: International Association for the Study of Pain; 2010 [cited 2013 Jun 24]. Available from: http://www.iasp
  - pain.org/AM/Template.cfm?Section=Clinical\_Updates&Template=/TaggedPage/TaggedPageDisplay.cfm&TPLID=5&ContentID =1566
- 8. Katz N, Gammaitoni A, Davis MW, Dworkin RH; Lidoderm Patch Study. Lidocaine patch 5% reduces pain intensity and interference with quality of life in patients with postherpetic neuralgia: an effectiveness trial. Pain Medicine. 2002;3(4):324-32.
- 9. Yan G, Guang N, Wei-ping J, Zhi-guang Z, Zhang-rong X, Zhi-min L, et al. Duloxetine vs placebo in the treatment of patients with diabetic neuropathic pain in China. Chin Med J. 2010;123(22):3184-92.
- 10. Armstrong DG, Chappell AS, Le TK, Kajdasz DK, Backonja M, D'Souza DN, et al. Duloxetine for the management of diabetic peripheral neuropathic pain: evaluation of functional outcomes. Pain Med. 2007 Jul-Aug;8(5):410-8.
- 11. Kajdasz DK, Iyengar S, Desaiah D, Backonja MM, Farrar JT, Fishbain DA, et al. Duloxetine for the management of diabetic peripheral neuropathic pain: evidence-based findings from post hoc analysis of three multicenter, randomized, double-blind, placebo-controlled, parallel-group studies. Clin Ther. 2007;29:2536-46.
- 12. Galer B, Jensen M, Ma T, Davies P, Rowbotham MC. The lidocaine patch 5% effectively treats all neuropathic pain qualities: results of a randomized, double-blind, vehicle-controlled, three-week efficacy study with use of the neuropathic pain scale. Clin J Pain. 2002;18(5):297-301.
- 13. Galer B, Rowbotham M, Perander J, Friedman E. Topical lidocaine patch relieves postherpetic neuralgia more effectively than a vehicle topical patch: results of an enriched enrollment study. Pain. 1999;80:533-8.
- 14. Meier T, Wasner G, Faust M, Kuntzer T, Ochsner F, Hueppe M, et al. Efficacy of lidocaine patch 5% in the treatment of focal peripheral neuropathic pain syndromes: a randomized, double-blind, placebo-controlled study. Pain. 2003;106:151-8.
- 15. Rowbotham M, Harden N, Stacey B, Bernstein P, Magnus-Miller L; Gabapentin Postherpetic Neuralgia Study Group. Gabapentin for the treatment of postherpetic neuralgia. A randomized controlled trial. JAMA. 1998;280:1837-42.
- 16. Rice ASC, Maton S; Postherpetic Neuralgia Study Group. Gabapentin in postherpetic neuralgia: a randomized, double blind, placebo controlled study. Pain. 2001;94:215-24.
- 17. Irving G, Jensen M, Cramer M, Wu J, Chiang YK, Tark M, et al. Efficacy and tolerability of gastric-retentive gabapentin for the treatment of postherpetic neuralgia: results of a double-blind, randomized, placebo-controlled clinical trial (abstract). Clin J Pain. 2009 Mar-Apr;25(3):185-92.
- 18. Wallace MS, Irving G, Crowles VE. Gabapentin extended-release tablets for the treatment of patients with postherpetic neuralgia: a randomized, double-blind, placebo-controlled, multicentre study (abstract). Clin Drug Investig. 2010;30(11):765-76.





- 19. Jensen MP, Chiang YK, Wu J. Assessment of pain quality in a clinical trial of gabapentin extended release for postherpetic neuralgia (abstract). Clin J Pain. 2009 May;25(4)286-92.
- 20. Rosenstock J, Tuchman M, LaMoreaux L, Sharma U. Pregabalin for the treatment of painful diabetic peripheral neuropathy: a double-blind, placebo-controlled trial. Pain. 2004;110:628-38.
- 21. Sabatowski R, Galvez R, Cherry DA, Jacquot F, Vincent E, Maisonobe P, et al. Pregabalin reduces pain and improves sleep and mood disturbances in patients with postherpetic neuralgia: results of a randomized, placebo-controlled clinical trial. Pain. 2004;109:26-35.
- 22. Guan Y, Ding X, Cheng Y, Fan D, Tan L, Wang Y, et al. Efficacy of pregabalin for peripheral neuropathic pain: results of an eight-week, flexible-dose, double-blind, placebo-controlled study conducted in China. Clin Ther. 2011;33:159-66.
- Moon DE, Lee DI, Lee SC, Song SO, Yoon DM, Yoon MH, et al. Efficacy and tolerability of pregabalin using a flexible, optimized dose schedule in Korean patients with peripheral neuropathic pain: a 10-week, randomized, double-blind, placebocontrolled, multicenter study. Clin Ther. 2010;32:2370-85.
- 24. Richter RW, Portenoy R, Sharma U, Lamoreaux L, Bockbrader H, Knapp LE. Relief of painful diabetic peripheral neuropathy with pregabalin: a randomized, placebo-controlled trial (abstract). J Pain. 2005;6(4):253-60.
- 25. Dworkin RH, Corbin AE, Young JP Jr, Sharma U, LaMoreaux L, Bockbrader H, et al. Pregabalin for the treatment of postherpetic neuralgia: a randomized, placebo-controlled trial. Neurology. 2003;60:1274-83.
- Lesser H, Sharma U, LaMoreaux L, Poole RM. Pregabalin relieves symptoms of painful diabetic neuropathy. Neurology. 2004;63:2104-10.
- Freynhagen R, Strojek K, Griesing T, Whalen E, Balkenhol M. Efficacy of pregabalin in neuropathic pain evaluated in a 12week, randomized, double-blind, multicentre, placebo-controlled trial of flexible- and fixed-dose regimens. Pain. 2005;115:254-63
- 28. Skvarc NK, Kamenik M. Effects of pregabalin on acute herpetic pain and postherpetic neuralgia incidence. Wien Klin Wochenschr. 2010;122(Suppl 2):49-53.
- 29. Roth T, van Seventer R, Murphy TK. The effect of pregabalin on pain-related sleep interference in diabetic peripheral neuropathy or postherpetic neuralgia: a review of nine clinical trials. Clin Med Res & Opin. 2010;26(10):2411-9.
- Sharma U, Griesing T, Emir B, Young JP. Time to onset of neuropathic pain reduction: a retrospective analysis of data from nine controlled trials of pregabalin for painful diabetic peripheral neuropathy and postherpetic neuralgia. Am J Ther. 2010;17:577-85.
- 31. Semel D, Murphy TK, Zlateva G, Cheung R, Emir B. Evaluation of the safety and efficacy of pregabalin in older patients with neuropathic pain: results from a pooled analysis of 11 clinical studies. BMC Family Practice. 2010;11:85.
- 32. Ifuku M, Iseki M, Hidaka I, Morita Y, Komatus S, Inada E. Replacement of gabapentin with pregabalin in postherpetic neuralgia therapy. Pain Medicine. 2011;12:1112-6.
- 33. Raskin J, Smith TR, Wong K, Pritchett YL, D'Souza DN, Iyengar S, et al. Duloxetine vs routine care in the long-term management of diabetic peripheral neuropathic pain. J Palliative Med. 2006;9(1):29-40.
- 34. Wernicke JF, Wang F, Pritchett YL, Smith TR, Raskin J, D'Souza DN, et al. An open-label 52-week clinical extension comparing duloxetine with routine care in patients with diabetic peripheral neuropathic pain. Pain Medicine. 2007;8(6):503-13.
- 35. Tanenberg RJ, Irving GA, Risser RC, Ahl J, Robinson MJ, Skljarevski V, et al. Duloxetine, pregabalin, and duloxetine plus gabapentin for diabetic peripheral neuropathic pain management in patients with inadequate pain response to gabapentin: an open-label, randomized, non-inferiority comparison. Mayo Clin Proc. 2011;86(7):615-24.
- 36. Wernicke J, Lledo A, Raskin J, Kajdasz DK, Wang F. An evaluation of the cardiovascular safety profile of duloxetine. Drug Safety. 2007;30(5):437-55.
- 37. Lunn MPT, Hughes RAC, Wiffen PJ. Duloxetine for treating painful neuropathy or chronic pain. Cochrane Database of Systematic Reviews 2009, Issue 4. Art. No.: CD007115. DOI: 10.1002/14651858.CD007115.pub2.
- 38. Wiffen PJ, McQuay HJ, Edwards JE, Moore RA. Gabapentin for acute and chronic pain. Cochrane Database Syst Rev. 2005 Jul 20;(3):CD005452.
- 39. Moore RA, Wiffen PJ, Derry S, McQuay HJ. Gabapentin for chronic neuropathic pain and fibromyalgia in adults. Cochrane Database of Systematic Reviews 2011. Issue 3. Art. No.: CD007938. DOI: 10.1002/14651858.CD007938.pub2.
- 40. Chou R, Carson S, Chan BK. Gabapentin vs tricyclic antidepressants for diabetic neuropathy and postherpetic neuralgia: discrepancies between direct and indirect meta-analyses of randomized controlled trials. J Gen Intern Med. 2009 Feb;24(2):178-88.
- 41. Moore RA, Straube S, Wiffen PJ, Derry S, McQuay HJ. Pregabalin for acute and chronic pain in adults. Cochrane Database Syst Rev. 2009 Jul 8;(3):CD007076. DOI: 10.1002/14651858.CD007076.pub2.
- 42. Edelsberg JS, Lord C, Oster G. Systematic review and meta-analysis of efficacy, safety, and tolerability data from randomized controlled trials of drugs used to treat postherpetic neuralgia. Ann Pharmacother. 2011;45:1483-90.
- 43. Quilici S, Chancellor J, Lothgren M, Simon D, Said G, Le TK, et al. Meta-analysis of duloxetine vs. pregabalin and gabapentin in the treatment of diabetic peripheral neuropathic pain. BMC Neurology. 2009;9:6-19.
- 44. Dubinsky RM, Kabbani H, El-Chami, et al. Practice parameter: treatment of postherpetic neuralgia: an evidence-based report of the Quality Standards Subcommittee of the American Academy of Neurology. Neurology. 2004;63:959.
- 45. Attal N, Cruccu G, Baron R, Haanpaa M, Hansson P, Jensen TS, et al. EFNS guidelines on the pharmacological treatment of neuropathic pain: 2010 revision. Eur J Neurol. 2010 Sep;17)9):1113-e88.
- 46. Bril V, England J, Franklin GM, Backonja M, Cohen J, Del Toro D, et al. Evidence-based guideline: treatment of pain diabetic neuropathy: report of the American Academy of Neurology, the American Association of Neuromuscular and Electrodiagnostic Medicine, and the American Academy of Physical Medicine and Rehabilitation. Neurology. 2011 May 17:76(20):1758-65.
- 47. Handelsman Y, Mechanick JI, Blonde L, Grunberger G, Bloomgarden ZT, Bray GA, et al. American Association of Clinical Endocrinologists Medical Guidelines for Clinical Practice for developing a diabetes mellitus comprehensive care plan. Endocr Pract. 2011 Mar-Apr;17 Suppl 2:1-53.





# Therapeutic Class Overview Long-acting Opioids

## **Therapeutic Class**

**Overview/Summary:** As a class, opioid analgesics encompass a group of naturally occurring, semisynthetic, and synthetic drugs that stimulate opiate receptors and effectively relieve pain without producing loss of consciousness. The long-acting opioids and their Food and Drug Administration (FDA)-approved indications are outlined in Table 2. Previously, they were prescribed for the management of moderate to severe chronic pain; however, starting in March 2014, the FDA's required label changes were made for most of the agents, updating their indication. Currently, long-acting opioids are indicated for the management of pain severe enough to require daily, around-the-clock, long-term opioid treatment and for which alternative treatment options are inadequate. This change was made for all long-acting opioids in an effort to help prescribers and patients make better decisions about who benefits from opioids and also to help prevent problems associated with their use. In addition to indication changes, the long-acting opioid label must include statements that the long-acting opioid is not for "as needed" use, that it has an innate risk of addiction, abuse and misuse even at recommended doses, and finally it must include an update to the black box warning for increased risk of neonatal opioid withdrawal syndrome (NOWS). Long-acting opioids are available in a variety of different dosage forms, and currently several agents are available generically.

Pain is one of the most common and debilitating patient complaints, with persistent pain having the potentially to lead to functional impairment and disability, psychological distress, and sleep deprivation. Two broad categories of pain include adaptive and maladaptive. Adaptive pain contributes to survival by protecting individuals from injury and/or promoting healing when injury has occurred. Maladaptive, or chronic pain, is pain as a disease and represents pathologic functioning of the nervous system. Various definitions of chronic pain currently exist and may be based on a specified duration of pain; however, in general, the condition can be defined as pain which lasts beyond the ordinary duration of time that an insult or injury to the body needs to heal. Pain can also be categorized as being either nociceptive or neuropathic, and treatments for each are specific. Nociceptive pain is caused by damage to tissue and can further be divided into somatic (pain arising from injury to body tissues) and visceral pain (pain arising from the internal organs). Visceral pain is often described as poorly localized, deep, dull, and cramping. In contrast, neuropathic pain arises from abnormal neural activity secondary to disease, injury, or dysfunction of the nervous system.

Several mechanisms are thought to be involved in the promotion and/or facilitation of chronic pain, and include peripheral and central sensitization, ectopic excitability, structural reorganization/phenotypic switch of neurons, primary sensory degeneration, and disinhibition. Patients not responding to traditional pain treatments may require individualized and supplemental conventional treatment approaches that target different mechanisms. 20 Several pharmacologic and nonpharmacologic options are currently available for the management of chronic pain. Available treatment options make up six major categories: pharmacologic, physical medicine, behavioral medicine, neuromodulation, interventional, and surgical approaches. As stated previously, some patients may require multiple treatment approaches in order to achieve adequate control of their chronic pain. Pharmacologic therapy should not be the sole focus of pain treatment; however, it is the most widely utilized option to manage chronic pain. Major pharmacologic categories used in the management of pain include nonopioid analgesics, tramadol, opioid analgesics, α-2 adrenergic agonists, antidepressants, anticonvulsants, muscle relaxants, N-methyl-d-aspartate receptor antagonists, and topical analgesics. Combining pharmacologic therapies may result in improved analgesia, and because lower doses of each agent can be used, patients may experience fewer treatment-emergent adverse events. Response to pharmacologic therapies will vary between individual patients, and currently no one approach has been demonstrated to be appropriate for all patients. Treatment decisions are largely based on the type of pain (e.g., neuropathic, nociceptive), comorbidities, concurrent medications, pharmacokinetic/pharmacodynamic properties of the agent, and anticipated adverse events.21





For the treatment of neuropathic pain, generally accepted first line therapies include calcium channel  $\alpha$  2-detla ligand anticonvulsants (e.g., gabapentin, pregabalin) and tricyclic antidepressants. Serotonin norepinephrine reuptake inhibitors should be utilized second line, and opioids should be considered as a second or third line option for most patients. Ideally, nociceptive pain is primarily managed with the use of non-opioid analgesics, with acetaminophen and nonsteroidal anti-inflammatory drugs utilized first line in the management of mild to moderate pain. Opioids are associated with a risk of abuse and overdose, and the evidence for the effectiveness of long term opioid therapy in providing pain relief and improving functional outcomes is limited. Use of opioids in the management of chronic noncancer pain remains controversial, and consideration for their use in this clinical setting should be weighed carefully. Opioids should be reserved for the treatment of pain of any severity not adequately controlled with non-opioid analgesics or antidepressants, more severe forms of acute pain, and cancer pain. If being considered for the treatment of chronic noncancer pain, opioids should be further reserved for patients with moderate to severe chronic pain that is adversely affecting patient function and/or quality of life.  $^{21}$ 

The long-acting opioid agents primarily produce intense analgesia via their agonist actions at mu receptors, which are found in large numbers within the central nervous system. The binding of these agents to mu receptors produces a variety of other effects including bradycardia, sedation, euphoria, physical dependence, and respiratory depression. Key safety concerns associated with the opioid analgesics include respiratory depression, and to a lesser degree, circulatory depression.<sup>21,22</sup>

All of the long-acting opioids are classified as Schedule II controlled substances by the FDA, with the exception of buprenorphine transdermal systems which are a Schedule III controlled substance. Buprenorphine is a partial opiate agonist, and the transdermal system is the first and only seven day transdermal opioid approved by the FDA. On July 9, 2012, the FDA approved a Risk Evaluation and Mitigation Strategy (REMS) for all long-acting opioids. The program requires companies who manufacture long-acting opioids to make training regarding proper prescribing practices available for health care professionals who prescribe these agents, as well as distribute educational materials to both prescribers and patients on the safe use of these agents. The new REMS program is part of the national prescription drug abuse plan announced by the Obama Administration in 2011 to combat prescription drug misuse and abuse. <sup>23</sup>

On March 11, 2014, the FDA approved a new combination product Xartemis XR<sup>®</sup> (oxycodone/acetaminophen), which contains oxycodone and acetaminophen. It has a bilayer formulation which has an immediate- and extended-release portion allowing for rapid analgesia with prolonged effects. This product, although new, is not formulated as an abuse-deterrent product. It has the unique indication of management of acute, severe pain, which is not shared with any of the other long-acting opioids. Due to the acetaminophen component use of this medication is limited, as a maximum of 4,000 mg/day is recommended by the manufacturer.<sup>18</sup>

There are currently four abuse deterrent formulations of extended-release (ER), long acting opioids approved by the FDA. The abuse deterrent products are Oxycodone ER (OxyContin<sup>®</sup>), morphine sulfate/naltrexone (Embeda) and two hydrocodone ER products (Zohydro ER<sup>®</sup> and Hysingla ER<sup>®</sup>).

Even though OxyContin® (oxycodone extended-release [ER]) has received increased attention regarding overuse, abuse, and diversion, oxycodone itself does not appear to have a greater dependence or abuse liability compared to the other available opioids. <sup>24</sup> In April of 2010, the FDA approved a new formulation of OxyContin® that was designed to help discourage misuse and abuse of the medication. Specifically, the reformulated OxyContin® is intended to prevent the opioid medication from being cut, broken, chewed, crushed, or dissolved to release more medication. The FDA states that the new formulation may be an improvement that may result in less risk of overdosage due to tampering, and will likely result in less abuse by snorting or injection, but the agent can still be abused or misused by simply ingesting larger doses than are recommended. The manufacturers of the medication will be required by the FDA to conduct a postmarket study to evaluate the extent to which this new formulation reduces abuse and misuse of the medication. <sup>25</sup>





Similarly, a new, crush-resistant formulation of Opana ER<sup>®</sup> (oxymorphone) was approved in December 2011; however, the manufacturer notes that it has not been established that the new formulation is less subject to misuse, abuse, diversion, overdose, or addiction.<sup>26</sup>

In October 2013, the FDA approved the first sole entity hydrocodone product in an ER formulation known as Zohydro ER<sup>®</sup> (hydrocodone) for the treatment of pain severe enough to require daily, around-the-clock, long-term opioid treatment and for which alternative treatments are inadequate.<sup>3</sup> The approval of Zohydro ER® (hydrocodone) was somewhat controversial for a number of reasons. The advisory panel to the FDA voted 11 to 2 against the approval of Zohydro ER® (hydrocodone), due in large part to growing concerns regarding opioid abuse and the product's lack of an abuse deterrent mechanism. Despite the advisory committee vote, Zohydro ER® (hydrocodone ER) was approved based on an FDA Division Director's rationale that the benefit-risk balance for Zohydro ER® (hydrocodone ER) and other non-abuse deterrent opioid analgesics is still favorable for patients requiring chronic opioid therapy. In addition, the case was made for having another alternative longacting opioid for patients that cannot tolerate other options or who are on an opioid rotation. 11 As of February 2015, two abuse-deterrent formulations of hydrocodone ER have been FDA-approved. Hysingla ER<sup>®</sup> (hydrocodone ER) was approved on November 20, 2014 and the reformulated Zohydro ER<sup>®</sup> was FDA approved January 30, 2015. 3,4,27 It is important to note that the FDA does not require updates to drug labels that have already been approved for manufacturing changes. Thus, the FDAapproved label for Zohydro ER® did not require any changes and does not specifically mention a change in formulation. 3,2

Embeda® (morphine sulfate/naltrexone) was the first long-acting opioid to become available. This particular agent combines an opioid agonist with an opioid antagonist to deter abuse. The combination product contains ER morphine sulfate with sequestered naltrexone; therefore, if crushed the naltrexone is released and the euphoric effects of morphine are reduced. On March 16, 2011 it was announced that King Pharmaceuticals Inc., a wholly owned subsidiary of Pfizer, has voluntarily recalled from United States wholesalers and retailers all dosage forms of Embeda® due to a prespecified stability requirement that was not met during routine testing. According to a press release, on October 17, 2014, the FDA-approved label for Embeda® has been updated to include abusedeterrent studies and is once again available. Overall, while these new long-acting opioid formulations intended to deter abuse may be promising, there is no evidence demonstrating that they truly prevent abuse.

Table 1. Current Medications Available in the Therapeutic Class 1-18

Generic	Food and Drug Administration Approved	Dosage	Generic
(Trade Name)	Indications	Form/Strength	Availability
Single-Entity Age		<del>_</del>	
Buprenorphine	The management of pain severe enough to	Transdermal	
(Butrans®)	require daily, around-the-clock, long-term	patch:	
	opioid treatment and for which alternative	5 μg/hour	
	treatment options are inadequate.	7.5 µg/hour	-
		10 μg/hour	
		15 μg/hour	
		20 μg/hour	
Fentanyl	The management of pain in opioid-tolerant	Transdermal	
(Duragesic <sup>®</sup> *)	patients, severe enough to require daily,	system <sup>‡</sup> :	
	around-the-clock, long-term opioid treatment	12 μg/hour <sup>§</sup>	
	and for which alternative treatment options are	25 μg/hour	а
	inadequate. <sup>†</sup>	50 μg/hour	
		75 μg/hour	
		100 μg/hour	
Hydrocodone	The management of pain severe enough to	Capsule, extended	
(Hysingla ER <sup>®</sup> ,	require daily, around-the-clock, long-term	release (Zohydro	-
Zohydro ER <sup>®</sup> )	opioid treatment and for which alternative	ER®):	





Generic	Food and Drug Administration Approved	Dosage	Generic
(Trade Name)	Indications	Form/Strength	Availability
	treatment options are inadequate.	10 mg 15 mg 20 mg 30 mg 40 mg 50 mg <sup>‡</sup> Tablet, extended release (Hysingla ER <sup>®</sup> ): 20 mg 30 mg 40 mg 60 mg	
		80 mg <sup>‡</sup> 100 mg <sup>‡</sup> 120 mg <sup>‡</sup>	
Hydromorphone (Exalgo <sup>®</sup> *)	The management of pain in opioid-tolerant patients severe enough to require daily, around-the-clock, long-term opioid treatment and for which alternative treatment options are inadequate. <sup>†</sup>	Tablet, extended release: 8 mg <sup>‡</sup> 12 mg <sup>‡</sup> 16 mg <sup>‡</sup> 32 mg <sup>‡</sup>	а
Methadone (Dolophine <sup>®</sup> *, Methadose <sup>®</sup> *)	Management of pain severe enough to require daily, around-the-clock, long-term opioid treatment and for which alternative treatment options are inadequate. (solution, tablet).  For detoxification treatment of opioid addiction (heroin or other morphine-like drugs) (concentrate solution, dispersible tablet, solution, tablet).  For maintenance treatment of opioid addiction (heroin or other morphine-like drugs), in conjunction with appropriate social and medical services (concentrate solution, dispersible tablet, solution, tablet).	Concentrate solution, oral (sugar-free available): 10 mg/mL  Solution, oral: 5 mg/5 mL 10 mg/5 mL  Tablet, extended release: 5 mg 10 mg  Tablet for oral suspension:	a
Morphine sulfate (Avinza®*, Kadian®*, MS Contin®*)	For the management of pain severe enough to require daily, around-the-clock, long-term opioid treatment and for which alternative treatment options are inadequate (biphasic capsule, capsule, tablet).	40 mg  Capsule, biphasic extended release: 30 mg 45 mg 60 mg 75 mg 90 mg <sup>‡</sup> 120 mg <sup>‡</sup> Capsule, extended release: 10 mg	а





Generic	Food and Drug Administration Approved	Doorgo	Generic	
(Trade Name)	Food and Drug Administration Approved Indications	Dosage Form/Strength	Availability	
(Trade Name)	inuications	20 mg 30 mg 40 mg 50 mg 80 mg 100 mg <sup>‡</sup> 200 mg <sup>‡</sup> Tablet, extended release: 15 mg 30 mg 60 mg 100 mg <sup>‡</sup> 200 mg <sup>‡</sup>	Availability	
Oxycodone (OxyContin <sup>®</sup> *)	For the management of pain severe enough to require daily, around-the-clock, long-term opioid treatment and for which alternative treatment options are inadequate. ¶	Tablet, extended release: 10 mg 15 mg 20 mg 30 mg 40 mg 60 mg <sup>‡</sup> 80 mg <sup>‡</sup>	a#	
Oxymorphone (Opana® ER*)	For the management of pain severe enough to require daily, around-the-clock, long-term opioid treatment and for which alternative treatment options are inadequate.	Tablet extended release: 5 mg 7.5 mg 10 mg 15 mg 20 mg 30 mg 40 mg	а	
Tapentadol (Nucynta ER <sup>®</sup> )	Pain severe enough to require daily, around-the-clock, long-term opioid treatment and for which alternative treatment options are inadequate.  Neuropathic pain associated with diabetic peripheral neuropathy (DPN) in adults severe enough to require daily, around-the-clock, long-term opioid treatment and for which alternative treatment options are inadequate.	Tablet, extended release: 50 mg 100 mg 150 mg 200 mg 250 mg	-	
Combination Products				
Morphine sulfate/ naltrexone (Embeda <sup>®</sup> )	Pain severe enough to require daily, around-the-clock, long-term opioid treatment and for which alternative treatment options are inadequate. <sup>‡</sup>	Capsule, extended release: 20 mg/0.8 mg 30 mg/1.2 mg 50 mg/2 mg 60 mg/2.4 mg 80 mg/3.2 mg 100 mg/4 mg <sup>‡</sup>	_	
Oxycodone/	For the management of acute pain severe	Biphasic tablet,	-	





Generic (Trade Name)	Food and Drug Administration Approved Indications	Dosage Form/Strength	Generic Availability
Acetaminophen (Xartemis XR <sup>®</sup> )	enough to require opioid treatment and for which alternative treatment options are inadequate	extended release: 7.5 mg/325 mg	

<sup>\*</sup>Generic is available in at least one dosage form or strength.

- Food and Drug Administration (FDA) approval of hydrocodone ER tablets (Hysingla ER®) was evaluated in an unpublished randomized double-blind, placebo controlled, multi-center, 12-week clinical trial in both opioid-experienced and opioid-naïve patients with moderate to severe chronic low back pain. Patients received either hydrocodone ER 20 to 120 mg tablets or matching placebo in a 1:1 ratio. There was a statistically significant difference in the weekly average pain scores at week 12 between the hydrocodone ER and placebo groups with a least square mean (standard deviation [SD]) difference of -0.53 (0.180) (95% confidence interval [CI], -0.882 to -0.178; P=0.0016). There were also significant improvements in proportion of responders, and Patient's Global Impression of Change scores.<sup>4,31</sup>
- The effectiveness of fentanyl in relieving pain appears to be similar to that of morphine sulfate sustained-release for the treatment of cancer and noncancer pain, and chronic lower back pain. Compared to morphine sulfate sustained-release, fentanyl transdermal systems appear to be associated with less constipation.
- A trial comparing hydrocodone ER capsules to placebo in patients with moderate to severe chronic low back pain demonstrated hydrocodone ER had a lower mean change from baseline in pain intensity scores compared to placebo at 12 weeks (P=0.008). In addition, there was a significantly higher amount of treatment responders in the hydrocodone ER group compared to the placebo group (P<0.001) at the end of treatment, and subject global assessment of medication scores increased from baseline significantly in the hydrocodone ER group compared to placebo (P<0.0001).<sup>35</sup>
- In one trial, hydromorphone ER demonstrated greater efficacy in the treatment of lower back pain with regard to reducing pain intensity (P<0.001) and pain scores (P<0.01) compared to placebo.<sup>36</sup> In a noninferiority analysis of a hydromorphone ER compared to oxycodone ER, two agents provided similar pain relief in the management of osteoarthritic pain.<sup>37</sup>
- Methadone has demonstrated a greater efficacy over placebo for the treatment of nonmalignant neuropathic pain and similar efficacy compared to slow-release morphine sulfate for the treatment of cancer pain.<sup>38,39</sup>
- A trial comparing different long-acting formulations of morphine sulfate for the treatment of osteoarthritis pain demonstrated that both Avinza<sup>®</sup> (morphine sulfate ER) and MS Contin<sup>®</sup> (morphine sulfate ER) significantly reduced pain from baseline (P≤0.05 for both). Both treatments also reduced overall arthritis pain intensity, and achieved comparable improvements in physical functioning and stiffness. Each treatment significantly improved certain sleep parameters compared to placebo.<sup>39</sup> In a crossover trial, morphine sulfate (MS Contin<sup>®</sup>) was compared to fentanyl transdermal systems, and more patients preferred fentanyl transdermal systems (P<0.001), and reported on average, lower pain intensity scores than morphine sulfate phase (P<0.001).<sup>41</sup>
- Clinical trial data evaluating the combination long acting opioid agent morphine/naltrexone is limited.
   As mentioned previously, this product was recalled by the manufacturer due to not meeting a prespecified stability requirement during routine testing in March 2011.<sup>29</sup>
- Morphine/naltrexone has demonstrated significantly better pain control compared to placebo in patients with osteoarthritis pain.
- Oxycodone ER has demonstrated significantly greater efficacy compared to placebo for the treatment of neuropathic pain and chronic refractory neck pain. For the treatment of cancer pain, no significant differences were observed between oxycodone ER and morphine sulfate ER in reducing





<sup>†</sup>Opioid-tolerant are those who are taking, for one week or longer, at least 60 mg of morphine daily, or at least 30 mg of oral oxycodone daily, or at least 8 mg of oral hydromorphone daily, 25 mcg fentanyl/hr, or an equianalgesic dose of another opioid. ‡Specific dosage form or strength should only be used in patients with opioid tolerance.

<sup>\$</sup>Actual fentanyl dose is 12.5 µg/hour, but it is listed as 12 µg/hr to avoid confusion with a 125 µg dose.

<sup>#</sup>Generic availability is sporadic and does not include all strengths.

<sup>¶</sup>A single dose of OxyContin® >40 mg or a total daily dose of 80 mg are only for use in patients who are tolerant to opioids.

- pain intensity. The average number of rescue doses used within a 24 hour period was significantly less with morphine sulfate ER (P=0.01), and the incidence of nausea and sedation were similar between treatments. 46
- Oxymorphone ER has produced similar mean daily pain intensity scores compared to both morphine sulfate and oxycodone ER for the treatment of chronic cancer pain. 47,48 The average scheduled daily dose of study drug and average total daily dose decreased after patients crossed over to oxymorphone ER from morphine sulfate or oxycodone ER. No significant changes were observed in visual analog pain scores, quality of life domains, or quality of sleep in any of the treatment groups. In another trial, oxymorphone ER demonstrated greater efficacy for the relief of osteoarthritis pain compared to placebo. 49
- In a 12-week active comparator and placebo-controlled trial, significant pain relief was achieved with tapentadol ER compared to placebo (least squares mean difference, 0.7; 95% CI, -1.04 to -0.33) at week 12. The average pain intensity rating at endpoint with oxycodone ER was reduced significantly compared to placebo for the overall maintenance period (least squares mean difference vs placebo, 0.3), but was not significantly lower at week 12 (least squares mean, -0.3; P values not reported). In a, placebo-controlled and active comparator trial in adults with moderate to severe low back pain, improvements in average pain intensity scores occurred with tapentadol ER and oxycodone ER relative to placebo (P<0.001). Schwartz et al evaluated tapentadol ER among adults with painful diabetic peripheral neuropathy. The least squares mean change in average pain intensity at week 12 was 1.4 in the placebo group, indicating a worsening in pain intensity, and 0.0 in the tapentadol ER group, indicating no change in pain intensity, (least squares mean difference, -1.3; 95% CI, -1.70 to -0.92; P<0.001). CI, -1.70 to -0.92; P<0.001).
- The combination product oxycodone/acetaminophen's efficacy was established in a clinical trial evaluating its effectiveness at treating pain over the 48 hours after surgery. Singla et al concluded that pain, evaluated by the summed pain intensity difference (SPID) score, was significantly higher in the oxycodone/acetaminophen group (P<0.001) through that time period. Mean total pain relief values for oxycodone/APAP XR and placebo from 0 to 48 hours were 91.3 and 70.9, respectively, resulting in a treatment difference of 20.5 (95% CI, 11.0 to 30.0; P<0.001). The median time to perceptible pain relief for oxycodone/APAP XR was 33.56 minutes vs 43.63 minutes for placebo (P=0.002). The median times to confirmed pain relief and meaningful pain relief for the oxycodone/APAP XR group were 47.95 minutes and 92.25 minutes; however, neither of these metrics could be determined for the placebo group (P<0.001). The percentage of patients reporting at least a 30% reduction in PI after 2 hours was 63.1% for oxycodone/APAP XR versus 27.2% for placebo (P<0.0001). The percentage of patients reporting at least a 30% reduction in PI after 2 hours was 63.1% for oxycodone/APAP XR versus 27.2% for placebo (P<0.0001).
- Methadone is the only long-acting narcotic that is Food and Drug Administration-approved for the management of opioid addiction; however, in one study slow-release morphine sulfate demonstrated noninferiority to methadone in terms of completion rate for the treatment of opioid addiction (51 vs 49%).<sup>54</sup>

- According to Current Clinical Guidelines:
  - Patients with pain should be started on acetaminophen or a nonsteroidal anti-inflammatory drug (NSAID). If sufficient pain relief is not achieved, patients should be escalated to a "weak opioid" and then to a "strong opioid", such as morphine.<sup>55,56</sup>
  - Opioid selection, initial dosing, and titration should be individualized according to the patient's health status, previous exposure to opioids, attainment of therapeutic goals, and predicted or observed harms. There is insufficient evidence to recommend short-acting vs long-acting opioids, or as needed vs around-the-clock dosing of opioids.<sup>56</sup>
  - Patients with chronic persistent pain controlled by stable doses of short-acting opioids should be provided with round-the-clock ER or long-acting formulation opioids with provision of a 'rescue dose' to manage break-through or transient exacerbations of pain. 55
  - Opioids with rapid onset and short duration are preferred as rescue doses. The repeated need for rescue doses per day may indicate the necessity to adjust the baseline treatment. 55,56





- In a patient who has not been exposed to opioids in the past, morphine is generally considered the standard starting drug of choice.<sup>55</sup>
- Pure agonists (such as codeine, fentanyl, oxycodone, and oxymorphone) are the most commonly used medications in the management of cancer pain. Opioid agonists with a short half-life are preferred and include fentanyl, hydromorphone, morphine, and oxycodone.
- Meperidine, mixed agonist-antagonists, and placebos are not recommended for cancer patients. Meperidine is contraindicated for chronic pain especially in patients with impaired renal function or dehydration.<sup>55</sup>
- In patients who require relatively high doses of chronic opioid therapy, clinicians should evaluate for unique opioid-related adverse events, changes in health status, and adherence to the chronic opioid therapy treatment plan on an ongoing basis, and consider more frequent follow-up visits.<sup>55,56</sup>

## Other Key Facts:

- There are currently four abuse deterrent formulations of extended-release, long acting opioids approved by the FDA. These include oxycodone ER (OxyContin®), morphine sulfate/naltrexone (Embeda) and two hydrocodone ER products (Zohydro ER® and Hysingla ER®).
- o All long-acting opioids are pregnancy category C, with the exception of oxycodone.
- o Only fentanyl transdermal system is approved in children (age 2 to 17 years).
- o Tapentadol is contraindicated with monoamine oxidase inhibitors; although, caution should be used when used in combination with any long-acting opioid.
- o Only oxymorphone is contraindicated in severe hepatic disease.
- o Methadone and buprenorphine have been implicated in QT prolongation and serious arrhythmias, use caution in patients at increased risk of QT prolongation.
- Besides the two transdermal agents, almost all long-acting opioids are dosed twice daily. Buprenorphine patches are applied once every seven days, while fentanyl transdermal systems are applied every 72 hours. <sup>1,2</sup> Exalgo ER (hydromorphone) and Hysingla ER (hydrocodone) tablets and Avinza (morphine) capsules are dosed once daily. <sup>4,5,10</sup> Kadian (morphine) capsules and Embeda (morphine/naltrexone) capsules can to be administered once or twice daily. <sup>12,17</sup> MS Contin (morphine) tablets or all methadone formulations are dosed twice or three times daily. <sup>6-10,13</sup> The remaining long-acting agents are dosed twice daily only (oxycodone, oxymorphone, tapentadol, oxycodone/acetaminophen). <sup>3,15,16,18</sup> Avinza (morphine) and Xartemis XR (oxycodone/acetaminophen) are the only long-acting opioids with a maximum daily dose. Avinza (morphine) has a max dose of 1,600 mg/day due to the capsules being formulated with fumaric acid, which at that dose has not been shown to be safe and effective and may cause renal toxicity <sup>11</sup>. Xartemis XR (oxycodone/acetaminophen) is limited to four tablets per day, and/or if taking other acetaminophen products, a maximum of 4,000 mg/day. <sup>18</sup>
- O Buprenorphine patch and fentanyl transdermal systems are intended for transdermal use only and should be applied to intact, nonirritated, nonirradiated skin on a flat surface. The application site should be hairless, or nearly hairless, and if required hair should be clipped not shaven. Fentanyl may be applied to the chest, back, flank or upper arm while buprenorphine should be applied to the right or left outer arm, upper chest, upper back or side of chest.<sup>1,2</sup>
- Most solid, long-acting opioid formulations (e.g., tablets, capsules) should be swallowed whole and should not be broken, chewed, cut, crushed, or dissolved before swallowing. The only exceptions are the morphine-containing capsules (Avinza®, Kadian®, and Embeda®); all can be opened and the pellets sprinkled on applesauce and then swallowed whole. Addian® pellets can also be placed in 10 mL of water and used through a 16 French gastrostomy tube. Neither Avinza®, Kadian®, nor Embeda® pellets may be used thorough a nasogastric tube. Neither Avinza®, Kadian®, nor Embeda® pellets may be used thorough a nasogastric tube. It is recommended to only swallow one Zohydro ER® (hydrocodone) capsule, or one OxyContin® (oxycodone), Opana® ER (oxymorphone), and Nucynta® ER (tapentadol) tablet at a time.
- Differences in pharmacokinetics result in differences in how often the dose of an opioid may be titrated upward. Each long-acting opioid has a certain time period before which a dose





titration can occur. The amount of time required before dose titration can occur can range from one to seven days. The specific times required for titration are listed in Table 10.1 When switching between agents, an appropriate dose conversion table must be used. When discontinuing any long-acting opioid without starting another, always use a slow taper to prevent severe withdrawal symptoms.

- Butrans® [package insert]. Stamford (CT): Purdue Pharma L.P.; 2014 Jun.

- Duragesic® [package insert]. Titusville (NJ): Janssen Pharmaceuticals, Inc.; 2014 Apr. Zohydro ER® [package insert]. San Diego (CA): Zogenix, Inc.; 2013 Oct Hysingla ER® [package insert]. Stamford (CT): Purdue Pharma L.P.; 2014 Nov.
- Exalgo® [package insert]. Mallinckrodt Brand Pharmaceuticals, Inc., Hazelwood (MO): 2014 Apr.
- Dolophine® tablet [package insert]. Columbus (OH): Roxane Laboratories, Inc.; 2014 Apr.
- Methadose® tablet [package insert]. Hazelwood (MO): Mallinckrodt Inc; 2004 Apr.
  Methadone solution [package insert]. Columbus (OH): Roxane Laboratories, Inc., 2014 Apr.
- Methadose® concentrate [package insert]. Hazelwood (MO): Mallinckrodt Brand Pharmaceuticals Inc; 2012 Jul.
- Methadose® dispersible tablet [package insert]. Hazelwood (MO): Mallinckrodt Brand Pharmaceuticals Inc; 2013 Aug.
- Avinza® [package insert]. Bristol (TN): King Pharmaceuticals; 2014 May. Kadian® [package insert]. Morristown (NJ): Actavis LLC; 2014 Apr.
- 12.
- MS Contin<sup>®</sup> [package insert]. Purdue Pharma LP, Stamford (CT): 2014 Jun. 13
- 15
- OxyContin<sup>®</sup> [package insert]. Stamford (CT): Purdue Pharma L.P.; 2014 Apr.
  Opana ER<sup>®</sup> [package insert]. Endo Pharmaceuticals Inc., Malvern (PA): 2014 Apr.
  Nucynta<sup>®</sup> ER [package insert]. Titusville (NJ): Janssen Pharmaceuticals, Inc.; 2014 Apr. 16
- 17. Embeda® [package insert]. Bristol (TN): King Pharmaceuticals, Inc., 2014 Oct.
- Xartemis XR® [package insert]. Hazelwood (MO): Mallinckrodt Brand Pharmaceuticals, Inc., 2014 Mar.
- Goal of Labeling Changes: Better Prescribing, Safer Use of Opioids. FDA Consumer Health Information. 2013 Sep: 1-2. 19
- Rosenquist EWK. Definition and pathogenesis of chronic pain. In: Aronson MD (Ed). UpToDate [database on the internet]. Waltham (MA): UpToDate; 2014 Jul [cited 2014 Aug 22]. Available from: http://www.utdol.com/utd/index.do.
- 21. Rosenquist EWK. Overview of the treatment of chronic pain. In: Aronson MD (Ed). UpToDate [database on the internet]. Waltham (MA): UpToDate; 2014 Jul [cited 2014 Aug 22]. Available from: http://www.utdol.com/utd/index.do.
- 22. Central nervous system agents 28:00, analgesics and antipyretics 28:08, opiate agonists 28:08.08. In: McEvoy GK, editor; American Hospital Formulary Service. AHFS drug information 2014 [monograph on the Internet]. Bethesda (MD): American Society of Health-System Pharmacists; 2014 [cited 2014 Apr 11]. Available from: http://online.statref.com.
- 23. Questions and answers: FDA approves a risk evaluation and mitigation strategy (REMS) for extended-release and long-acting (ER/LA) opioid analgesics [press release on the internet]. Rockville (MD): Food and Drug Administration (US); 2013 Mar 1 [cited 2014 Apr 11]. Available from: http://www.fda.gov/Drugs/DrugSafety/InformationbyDrugClass/ucm309742.htm.
- Medical Letter, Inc. Treatment guidelines from the Medical Letter: Drugs for Pain. 2013;11(128):31-42.
- 25. FDA Approves New Formulation for OxyContin [press release on the internet]. Rockville (MD): Food and Drug Administration (US): 2010 Apr [cited 2013 Jun 11]. Available from: http://www.fda.gov/newsevents/newsroom/PressAnnouncements/ucm207480.htm.
- 26. Endo announces FDA approval of a new formulation of Opana® ER designed to be crush-resistant [press release on the internet]. Newark (DE): Endo Pharmaceuticals (US); 2011 Dec 12 [cited 2013 Jun 11]. Available from: http://www.prnewswire.com/news-releases/endo-announces-fda-approval-of-a-new-formulation-of-opana-er-designed-to-becrush-resistant-135431073.html.
- 27. Drugs@FDA [database on the Internet]. Rockville (MD): Food and Drug Administration (US), Center for Drug Evaluation and Research; 2015 [cited 2015 Mar 2]. Available from http://www.accessdata.fda.gov/scripts/cder/drugsatfda/index.cfm.
- 28. Lavine G. FDA panel debates merits of next-generation opioid formulations. Am J Health-Syst Pharm. 2009; 66:8-11.
- 29. FDA Approves Abuse Deterrent Labeling for EMBEDA® (morphine sulfate and naltrexone hydrochloride) Extended-Release (ER) Capsules CII [press release on the internet]. New York (NY): Pfizer: 2014 Oct 17 [cited 2015 May 4]. Available at: http://www.pfizer.com/news/press-release/press-release.
- 30. Raffa RB, Pergolizzi JV Jr. Opioid formulations designed to resist/deter abuse. Drugs. 2010;70(13):1657-75.
- 31. Purdue Pharma L.P. Data on file. Study # HYD3002. Wen W, Sitar S, Lynch SY, He E, Ripa SR. A randomized double-blind, placebo-controlled, multi-center, 12-week clinical trial to determine the efficacy and safety of Hysingla ER in both opioidexperienced and opioid-naïve patients with moderate to severe chronic low back pain [abstract]. Presented at: PAINWeek 2014; September; Las Vegas, NV. p.64-66.
- 32. Ahmedzai S, Brooks D. Transdermal fentanyl vs sustained-release oral morphine in cancer pain; preference, efficacy, and quality of life. J Pain Symptom Manage. 1997;13:254-61.
- 33. Allan L, Richarz U, Simpson K, Slappendel R. Transdermal fentanyl vs sustained release oral morphine in strong-opioid naïve patients with chronic low back pain. Spine. 2005;30(22):2484-90.
- 34. Clark AJ, Ahmedzai SH, Allan LG, Camacho F, Horbay GL, Richarz U, et al. Efficacy and safety of transdermal fentanyl and sustained-release oral morphine in patients with cancer and chronic non-cancer pain. Current Medical Research and Ópinion. 2004;20(9):1419-28.
- 35. Rauck RL, Srinivas N, Wild JE, Walker GS, Robinson CY, Davis CS, et al. Single-Entity Hydrocodone Extended-Release Capsules in Opioid-Tolerant Subjects with Moderate-to-Severe Chronic Low Back Pain: A Randomized Double-Blind, Placebo-Controlled Study. Pain Medicine. 2014 Feb 12. doi: 10.1111/pme.12377. [Epub ahead of print]
- 36. Hale M, Khan A, Kutch M, Li S. Once-daily OROS hydromorphone ER compared to placebo in opioid-tolerant patients with chronic low back pain. Curr Med Res Opin. 2010;26(6):1505-18.





- 37. Hale M, Tudor IC, Khannas, Thipphawong J. Efficacy and tolerability of once-daily OROS® hydromorphone and twice-daily extended-release oxycodone in patients with chronic, moderate to severe osteoarthritis pain: results of a six-week, randomized, open-label, noninferiority analysis. Clin Ther. 2007;29(5):874-88.
- 38. Morley JS, Bridson J, Nash TP, Miles JB, White S, Makin MK. Low-dose methadone has an analgesic effect in neuropathic pain: a double-blind randomized controlled crossover trial. Palliative Medicine. 2003;17:576-87.
- 39. Bruera E, et al. Methadone vs morphine as a first-line strong opioid for cancer pain: a randomized, double-blind study. J Clin Oncol. 2004;22(1):185-92.
- 40. Caldwell JR, et al. Efficacy and safety of a once-daily morphine formulation in chronic, moderate-to-severe osteoarthritis pain: results from a randomized, placebo-controlled, double-blind trial and an open label extension trial. J Pain Symptom Manage. 2002;23:278-91.
- Allan L, Hays H, et al. Randomized crossover trial of transdermal fentanyl and sustained release oral morphine for treating chronic non-cancer pain. BMJ. 2001;322:1-7.
- 42. Katz N, Hale M, Morris D, Stauffer J. Morphine sulfate and naltrexone hydrochloride extended release capsules in patients with chronic osteoarthritis pain. Postgrad Med. 2010 Jul;122(4):112-28.
- 43. Gimbel JS, Richards P, Portenoy RK. Controlled-release oxycodone for pain in diabetic neuropathy. Neurology. 2003;60:927-34
- 44. Ma K, Jiang W, Zhou Q, Du DP. The efficacy of oxycodone for management of acute pain episodes in chronic neck pain patients. Int J Clin Pract. 2008;62(2):241-7.
- 45. Watson CPN, Moulin D, Watt-Watson J, Gordon A, Eisenhoffer J. Controlled-release oxycodone relieves neuropathic pain: a randomized controlled trial in painful diabetic neuropathy. Pain. 2003;105:71-8.
- 46. Bruera E, et al. Randomized, double-blind, cross-over trial comparing safety and efficacy of oral controlled-release oxycodone with controlled-release morphine in patients with cancer pain. Journal of Clinical Oncology. 1998;16:3222-9.
- 47. Slatkin NE, Rhiner MI, Gould EM, Ma T, Ahdieh H. Long-term tolerability and effectiveness of oxymorphone extended release in patients with cancer (abstract). J Opioid Manag. 2010;6(3):181-91.
- 48. Sloan P, Slatkin N, Ahdieh H. Effectiveness and safety of oral extended-release oxymorphone for the treatment of cancer pain: a pilot study. Support Care Cancer. 2005;13:57-65.
- 49. Kivitz A, Má C, Ahdieh H, Galer BS. A two-week, multicenter, randomized, double-blind, placebo-controlled, dose-ranging, phase III trial comparing the efficacy of oxymorphone extended release and placebo in adults with pain associated with osteoarthritis of the hip or knee. Clinical Therapeutics. 2006;38(3):352-64.
- Afilalo M, Etropolski MS, Kuperwasser B, Kelly K, Okamoto A, Van Hove I, et al. Efficacy and safety of tapentadol extended release compared to oxycodone controlled release for the management of moderate to severe chronic pain related to osteoarthritis of the knee: a randomized, double-blind, placebo- and active-controlled phase III study. Clin Drug Investig. 2010;30(8):489-505.
- 51. Buynak R, Shapiro DY, Okamoto A, Van Hove I, Rauschkolb C, Steup A, et al. Efficacy and safety of tapentadol extended release for the management of chronic low back pain: results of a prospective, randomized, double-blind, placebo- and active-controlled Phase III study. Expert Opin Pharmacother. 2010 Aug;11(11):1787-804.
- 52. Schwartz S, Etropolski M, Shapiro DY, Okamoto A, Lange R, Haeussler J, et al. Safety and efficacy of tapentadol ER in patients with painful diabetic peripheral neuropathy: results of a randomized-withdrawal, placebo-controlled trial. Curr Med Res Opin. 2011 Jan;27(1):151-62.
- 53. Singla N, Barrett T, Sisk L, Kostenbader K, Young J, Giuliani M. A randomized, double-blind, placebo-controlled study of the efficacy and safety of MNK-795, a dual-layer, biphasic, immediate-release and extended-release combination analgesic for acute pain. Current Medical Research and Opinion. 2014 Mar;30(3):349-359.
- 54. Madlung-Kratzer E, Spitzer B, Brosch R, Dunkel D, Haring C. A double-blind, randomized, parallel group study to compare the efficacy, safety and tolerability of slow-release morphine vs methadone in opioid-dependent in-patients willing to undergo detoxification. Addiction. 2009;104:1,549-57.
- National Comprehensive Cancer Network (NCCN). NCCN clinical practice guidelines in oncology: adult cancer pain. Fort Washington (PA): 2014.version 1 [cited 2014 Apr 14]. Available from: http://www.nccn.org/professionals/physician\_gls/pdf/pain.pdf.
- 56. Chou R, Fanciullo GJ, Fine PG, Adler JA, Ballantyne JC, Davies P, et al. Clinical guidelines for the use of chronic opioid therapy in chronic noncancer pain. J Pain. 2008 Feb;10(2):113-30.





# Therapeutic Class Overview Multiple Sclerosis Agents

# **Therapeutic Class**

- Overview/Summary: Several biologic response modifiers are Food and Drug Administration (FDA)approved for the treatment of relapsing-remitting multiple sclerosis (RRMS) including alemtuzumab (Lemtrada $^{\text{@}}$ ), dimethyl fumarate (Tecfidera $^{\text{@}}$ ), fingolimod (Gilenya $^{\text{@}}$ ), glatiramer acetate (Copaxone $^{\text{@}}$ ), interferon  $\beta$  (IFN $\beta$ )-1b (Betaseron $^{\text{@}}$ , Extavia $^{\text{@}}$ ), intramuscular (IM) IFN $\beta$ -1a (Avonex $^{\text{@}}$ ), subcutaneous (SC) IFNβ-1a (Rebif®), SC peginterferon β-1a (Plegridy®) and teriflunomide (Aubagio®). 1-11 In addition, glatiramer acetate, IFNβ-1b and IM IFNβ-1a are FDA-approved for the treatment of patients experiencing a first clinical episode with magnetic resonance imaging evidence of multiple sclerosis (MS), referred to as a clinically isolated syndrome. 4-7,9,10 The exact mechanisms of dimethyl fumarate, glatiramer acetate, the IFNBs and teriflunomide have not been fully established; however, they are likely due to their antiproliferative and immunomodulatory effects. <sup>2,4-10</sup> Glatiramer acetate is a polymer containing four amino acids that are found in the myelin basic protein. <sup>4</sup> The IFNβ products are produced by recombinant deoxyribonucleic acid technology in different cell systems, resulting in differences in amino acid sequence, molecular weight and degree of glycosylation. 12 Three orally administered agents are currently available including fingolimod, a first-in-class sphingosine 1phosphate receptor modulator, dimethyl fumarate and teriflunomide. Fingolimod and teriflunomide are administered once daily, while dimethyl fumarate should be administered twice daily. <sup>2,3,10</sup> Each IFNβ has a different FDA-approved dosing and administration schedule. Avonex® is administered IM once weekly, while Rebif<sup>®</sup> is administered SC three times weekly and Betaseron<sup>®</sup> and Extavia<sup>®</sup> are administered SC every other day. <sup>5-7,9</sup> Alemtuzumab must be administered in a health care setting via intravenous infusion over four hours. Patients receive two courses of alemtuzumab with the second course given 12 months after the first.8
- MS is a chronic and potentially disabling neurological disease characterized by repeated episodes of inflammation within the nervous tissue of the brain and spinal cord, resulting in injury to the myelin sheaths and subsequently the nerve cell axons. 12 Of the four clinical subtypes of MS (primary progressive, progressive relapsing, RRMS and secondary progressive), RRMS is the most common and is characterized by acute relapses followed by partial or full recovery. 12-14 The most common adverse events associated with IFNβ therapy are influenza-type symptoms, injection site reactions, headache, nausea and musculoskeletal pain. Hepatotoxicity has rarely been reported in patients treated with IFN\$ therapy. 5-7,9 Therapy with IFN\$ should be used cautiously in patients with depression or other mood disorders. Patients receiving glatiramer acetate therapy may experience a transient, self-limiting, post-injection systemic reaction immediately following drug administration consisting of flushing, chest pain, palpitations, anxiety, dyspnea, throat constriction and urticaria.<sup>3</sup> Substantial cardiac monitoring is required when initiating treatment with fingolimod as post-marketing cases of cardiac-related death have been reported. In addition, fingolimod is contraindicated in patients with certain pre-existing cardiovascular conditions.<sup>3</sup> The labeling of teriflunomide contains two black box warnings regarding the risk of hepatotoxicity and teratogenicity. 10 Dimethyl fumarate, although it has limited post-marketing data, appears to have the most mild adverse event profile with flushing and gastrointestinal effects reported most frequently.2

Table 1. Current Medications Available in the Therapeutic Class 1-10

Generic	Food and Drug Administration-	Dosage	Generic
(Trade Name)	Approved Indications	Form/Strength	Availability
Alemtuzumab	Relapsing-remitting multiple sclerosis*		
(Lemtrada)			
Dimethyl fumarate	Relapsing-remitting multiple sclerosis*	Delayed-release	
(Tecfidera <sup>®</sup> )		capsule:	
		120 mg	-
		240 mg	
Fingolimod (Gilenya®)	Relapsing-remitting multiple sclerosis <sup>†</sup>	Capsule:	-





Generic (Trade Name)	Food and Drug Administration- Approved Indications	Dosage Form/Strength	Generic Availability
		0.5 mg	
Glatiramer acetate (Copaxone®)	Relapsing-remitting multiple sclerosis <sup>‡</sup> , treatment of first clinical episode with magnetic resonance imaging features consistent with multiple sclerosis	Prefilled syringe: 20 mg	-
Interferon β-1b (Betaseron <sup>®</sup> , Extavia <sup>®</sup> )	Relapsing-remitting multiple sclerosis <sup>§</sup> , treatment of first clinical episode with magnetic resonance imaging features consistent with multiple sclerosis	Single use vial: 0.3 mg lyophilized powder	-
Interferon β-1a (Rebif <sup>®</sup> )	Relapsing-remitting multiple sclerosis	Prefilled syringe: 8.8 µg 22 µg 44 µg	-
Interferon β-1a (Avonex <sup>®</sup> , Avonex Administration Pack <sup>®</sup> )	Relapsing-remitting multiple sclerosis <sup>11</sup> , treatment of first clinical episode with magnetic resonance imaging features consistent with multiple sclerosis	Prefilled syringe: 30 µg Single use vial: 30 µg lyophilized powder	-
Peginterferon β-1a (Plegridy <sup>®</sup> )	Relapsing-remitting multiple sclerosis*		
Teriflunomide (Aubagio <sup>®</sup> )	Relapsing-remitting multiple sclerosis*	Tablet: 7 mg 14 mg	-

<sup>\*</sup>Treatment of patients with relapsing forms of multiple sclerosis.

- The safety and efficacy of glatiramer acetate and interferon (IFNβ) products are well established.
   Recent clinical trials have not produced clinically different results compared to trials published previously.
- In two large, randomized trials with dimethyl fumarate 240 mg twice-daily or three times daily compared to placebo, there were statistically significant reductions in the annualized relapse rate (ARR) with both dimethyl fumarate regimens compared to placebo (P≤0.001 for both). <sup>15,16</sup> Fox et al also included an open-label glatiramer acetate comparator group. In a post-hoc analysis, there were significant improvements favoring dimethyl fumarate over glatiramer acetate with regard to ARR (three times daily group only), new or enlarging T2 hyperintense lesions and new T1 hypointense lesions (three times daily group only). <sup>16</sup>
- In the 24-month, placebo-controlled FREEDOMS trial, treatment with fingolimod 0.5 or 1.25 mg once daily significantly reduced ARR compared to placebo (54 and 60%, respectively; P<0.001 for both). 15
- The FREEDOMS II trial had similar results, with fingolimod providing a lower ARR over 24 months compared to placebo.<sup>18</sup>
- In the 12-month TRANSFORMS trial, fingolimod 0.5 or 1.25 mg once-daily significantly reduced ARR by 52 and 40%, respectively, compared to IFNβ-1a 30 μg intramuscularly (IM) once-weekly (P<0.001 for both). <sup>19</sup> In a 12-month extension of TRANSFORMS, patients initially randomized to IM IFNβ-1a





<sup>†</sup>Treatment of patients with relapsing forms of multiple sclerosis to reduce the frequency of clinical exacerbations and to delay the accumulation of physical disability.

<sup>‡</sup>Reduction of the frequency of relapses in patients with relapsing-remitting multiple sclerosis.

<sup>§</sup>Treatment of relapsing forms of multiple sclerosis to reduce the frequency of clinical exacerbations.

Treatment of patients with relapsing forms of multiple sclerosis to decrease the frequency of clinical exacerbations and delay the accumulation of physical disability.

<sup>¶</sup> Treatment of patients with relapsing forms of multiple sclerosis to slow the accumulation of physical disability and decrease the frequency of clinical exacerbations.

- were switched to either dose of fingolimod for 12 additional months and experienced significant reductions in ARR compared to initial treatment with IM IFN $\beta$ -1a. <sup>20</sup>
- In the TEMSO trial, treatment with teriflunomide 7 or 14 mg was associated with significantly greater relative reductions in ARR compared to placebo (31.2 and 31.5%. respectively; P<0.001).<sup>21</sup> In an unpublished extension study, ARR remained low after five years and the adverse event rates were similar to those reported in previous trials.<sup>22,23</sup>
- The TOWER study showed that over one year teriflunomide had a lower ARR than placebo.<sup>24</sup>
- The ComiRX trial, evaluated the combination of IFNβ-1a and glatiramer acetate versus IFNβ-1a alone versus glatiramer acetate alone. After three years, the ARR of the combination was not statistically significantly improved to the better of the two single-agent arms when adjusting for baseline age. Glatiramer acetate provided statistically significant greater reduction in risk of exacerbation compared to interferon by 31%, and the combination group provided statistically significant greater reduction in risk of exacerbation compared to interferon by 25% (P=0.027, P=0.022 respectively).<sup>25</sup>
- Two phase III clinical trials evaluated treatment outcomes with IFNβ-1a 44 μg SC three times weekly and alemtuzumab 12 mg. One trial evaluated a study population of treatment-experienced MS patients and the second study evaluated treatment outcomes in treatment-naive patients. In both trials, treatment with alemtuzumab resulted in a statistically significant reduction in the annualized relapse rate compared to treatment with IFNβ-1a. Time to onset of six-month disability progression was only significantly delayed in treatment-experience patients.<sup>26,27</sup>
- The safety and efficacy of peginterferon β-1a, was established in a single, randomized, double-blind, placebo controlled study. Annualized relapse rate was 0.26 in the peginterferon β-1a group compared to 0.40 with placebo (P=0.007). This represented a hazard ratio of 0.61 (95% CI, 0.47 to 0.80; P=0.0003). The proportion of patients with a relapse was also significantly lower with the peginterferon β-1a group compared to placebo (0.19 vs 0.29; P=0.003).

- According to Current Clinical Guidelines:
  - o The American Academy of Neurology and the National Multiple Sclerosis (MS) Society guidelines recommend the use of interferon β (IFNβ) products or glatiramer acetate as first-line therapy in all patients with clinically definite relapsing-remitting MS (RRMS) and in select patients with clinically isolated syndrome. <sup>29</sup>
  - The most appropriate agent may be selected on an individual basis and monitored for clinical response and tolerability.<sup>29</sup>
  - $\circ$  Consensus guidelines have not been updated to address the role of alemtuzumab, dimethyl fumarate, peginterferon  $\beta$ -1a or teriflunomide in the treatment of MS.<sup>29</sup>
  - The National Institute for Clinical Excellence has recommended that due to its adverse event profile, fingolimod be reserved as an option for highly active RRMS in adults, only if patients have an unchanged or increased relapse rate or ongoing severe relapses compared to the previous year despite treatment with IFNβ.
- Other Key Facts:
  - o No generic products are currently available.
  - The safety and efficacy of retreatment with alemtuzumab after the initial standard treatment cycles remains uncertain. There is no information regarding retreatment in alemtuzumab's FDA-approved label.<sup>1</sup>
  - There are no head-to-head trials comparing IFNβ-1b products (Betaseron<sup>®</sup> and Extavia<sup>®</sup>) and the drugs are not interchangeable despite Extavia<sup>®</sup> being approved with the same active ingredient and registration trials as Betaseron<sup>®</sup> 4,5
  - Extavia<sup>®</sup> comes with a 27-gauge needle, packaged with 15 vials for a 30 day supply, while the Betaseron<sup>®</sup> has 30-gauge needles, packaged with 14 vials for a 28 day supply.<sup>4,5</sup>

- 1. Lemtrada® [package insert]. Cambridge (MA): Genzyme Corp.; 2014 Nov.
- 2. Tecfidera® [package insert]. Cambridge (MA): Biogen Idec Inc; 2013 Mar.
- 3. Gilenya® [package insert]. East Hanover (NJ): Novartis Pharmaceuticals Corporation; 2014 Apr.
- Copaxone<sup>®</sup> [package insert]. Kansas City (MO): Teva Neuroscience, Inc.; 2014 Jan.





- 5. Betaseron® [package insert]. Whippany (NJ): Bayer Healthcare Pharmaceuticals. Inc.; 2014 Jan.
- Extavia<sup>®</sup> [package insert]. East Hanover (NJ): Novartis Pharmaceuticals; 2014 Dec.
- 7. Rebif® [package insert on the Internet]. Rockland (MA): EMD Serono; 2015 Mar.
- 8. Plegridy® [package insert]. Cambridge (MA): Biogen Idec Inc.; 2014 Aug.
- 9. Avonex<sup>®</sup> [package insert]. Cambridge (MA): Biogen Idec, Inc.; 2014 Aug.
- 10. Aubagio® [package insert]. Cambridge (MA): Genzyme Corporation; 2014 Oct.
- 11. Kappos L. Interferons in multiple sclerosis. Neurol Clin. 2005;23:189-214.
- 12. Olek MJ. Treatment of relapsing-remitting multiple sclerosis in adults. In: Gonzalez-Scarane F (Ed). UpToDate [database on the internet]. Waltham (MA): UpToDate; 2014 Aug [cited 2014 Aug 25]. Available from: http://www.utdol.com/utd/index.do.
- 13. Olek MJ. Treatment of progressive multiple sclerosis in adults. In: Gonzalez-Scarane F (Ed). UpToDate [database on the internet]. Waltham (MA): UpToDate; 2014 Jul [cited 2014 Aug 25]. Available from: http://www.utdol.com/utd/index.do.
- Goodin DS, Frohman EM, Garmany GP. Disease modifying therapies in multiple sclerosis: report of the Therapeutics and Technology Assessment Subcommittee of the American Academy of Neurology and the MS Council for Clinical Practice Guidelines. Neurology. 2002;58(2):169-78.
- 15. Gold R, Kappos L, Arnold DL, Bar-Or A, Giovannoni G, Selmaj K, et al. Placebo-controlled phase 3 study of oral BG-12 for relapsing multiple sclerosis. N
- 16. Engl J Med. 2012 Sep 20;367(12):1098-107.
- 17. Fox RJ, Miller DH, Phillips JT, Hutchinson M, Havrdova E, Kita M, et al. Placebo-controlled phase 3 study of oral BG-12 or glatiramer in multiple sclerosis. N Engl J Med. 2012 Sep 20;367(12):1087-97.
- 18. Kappos L, Radue EW, O'Connor P, Polman C, Hohlfeld R, Calabresi P, et al. A placebo-controlled trial of oral fingolimod in relapsing multiple sclerosis. N Engl J Med. 2010;362(5):387-401.
- 77. Calabresi PA, Radue EW, Goodin D, Jeffery D, Rammohan KW, et al. Safety and efficacy of fingolimod in patients with relapsing-remitting multiple sclerosis (FREEDOMS II): a double-blind, randomised, placebo-controlled, phase 3 trial. Lancet Neurol. 2014 Jun;13(6):545-56. doi: 10.1016/S1474-4422(14)70049-3. Epub 2014 Mar 28.
- 20. Cohen JA, Barkhof F, Comi G, Hartung P, Khatri BO, Montalban X, et al. Oral fingolimod or intramuscular interferon for relapsing multiple sclerosis. N Engl J Med. 2010;362:402-15.
- 21. Khatri B, Barkhof F, Comi G, Hartung HP, Kappos L, Montalban X, et al. Comparison of fingolimod with interferon beta-1a in relapsing-remitting multiple sclerosis: a randomized extension of the TRANSFORMS study. Lancet Neurol. 2011 Jun;10(6):520-9.
- O'Connor P, Wolinsky JS, Confavreux C, Comi G, Kappos L, Olsson TP. Randomized trial of oral teriflunomide for relapsing multiple sclerosis. N Engl J Med. 2011 Oct;365:1293-303.
- O'Connor PW, Wolinsky JS, Confavreux C, et al. Extension of a phase III trial (TEMSO) of oral teriflunomide in multiple sclerosis with relapses: clinical and MRI data 5 years after initial randomization. ECTRIMS/ACTRIMS. Amsterdam, Netherlands. P9242011.
- 24. Comi G et al. Extension of a phase III trial (TEMSO) of oral teriflunomide in multiple sclerosis with relapses: safety outcomes with up to 4 years of follow-up. ECTRIMS/ACTRIMS. Amsterdam, Netherlands. P4392011.
- 25. Confavreux C, O'Connor P, Comi G, Freedman MS, Miller AE, et al. Oral teriflunomide for patients with relapsing multiple sclerosis (TOWER): a randomised, double-blind, placebo-controlled, phase 3 trial. Lancet Neurol. 2014 Mar;13(3):247-56. doi: 10.1016/S1474-4422(13)70308-9. Epub 2014 Jan 23.
- 26. Cohen JA, Coles AJ, Arnold DL, Confavreux C, Fox EJ, Hartung HP, et al. Alemtuzumab versus interferon beta 1a as first-line treatment for patients with relapsing-remitting multiple sclerosis: a randomized controlled phase 3 trial. Lancet. 2012 Nov 24; 380(9856):1819-28.
- 27. Coles AJ, Compston DA, Selmaj KW, Lake SL, Moran S, Margolin DH, et al. Alemtuzumab versus interferon beta-1a in early multiple sclerosis. New England Journal of Medicine. 2008 Oct 23; 359 (17):1786-801.
- 28. Calabresi PA, Kieseier BC, Arnold DL, Balcer LJ, Boyko A, Pelletier J, et al. Pegylated interferon β-1a for relapsing-remitting multiple sclerosis (ADVANCE): a randomised, phase 3, double-blind study. Lancet Neurol. 2014 Jul;13(7):657-65. doi: 10.1016/S1474-4422(14)70068-7. Epub 2014 Apr 30.
- 29. National Clinical Advisory Board of the National Multiple Sclerosis Society. Expert Opinion Paper: Disease Management Consensus Statement. National Multiple Sclerosis Society, 2008 [cited 2014 Aug 25]. Available from: http://www.nationalmssociety.org/about-multiple-sclerosis/what-we-know-about-ms/treatments/index.aspx.
- National Institute for Health and Clinical Excellence (NICE). Fingolimod for the treatment of highly active relapsing-remitting
  multiple sclerosis. London (UK): National Institute for Health and Clinical Excellence (NICE); 2012 Apr. 55 p. (Technology
  appraisal guidance; no. 254).





# Therapeutic Class Overview Pulmonary Arterial Hypertension Agents

# **Therapeutic Class**

Overview/Summary: The oral pulmonary hypertension agents are Food and Drug Administration (FDA)-approved for the treatment of patients with World Health Organization (WHO) Group I pulmonary arterial hypertension (PAH); however, there are differences in the study populations for which their FDA-approvals were based. 1-9 Typically, PAH is characterized by an elevated pulmonary arterial pressure and an increased pulmonary vascular resistance leading to right-sided heart failure. The prevalence of PAH is estimated to be 15 cases/million adults. The disease has a poor prognosis and an approximate mortality rate of 15% within one year on therapy. 10 The WHO classifies pulmonary hypertension into five groups. WHO Group I encompasses PAH, including idiopathic PAH, familial PAH, and PAH associated with connective tissue disorders, portal hypertension, human immunodeficiency virus infection, drugs and toxins and other disorders that affect the small pulmonary muscular arterioles. Patients with PAH are assessed based on the WHO and New York Heart Association (NYHA) functional classes that describe the disease severity from little (class I) to significant (class IV) impact on patient physical activity. 11 Four classes of medications are currently FDA-approved for the treatment of WHO Group I PAH: prostanoids, endothelin receptor antagonists (ERAs), phosphodiesterase (PDE)-5 inhibitors and soluble guanylate cyclase stimulators. 12 In PAH, prostacyclin synthase is reduced resulting in inadequate production of prostacyclin I2, a potent vasodilator with antiproliferative effects and an inhibitor of platelet aggregation. The prostanoids act as vasodilators and platelet aggregation inhibitors. Currently, iloprost (Ventavis<sup>®</sup>) and treprostinil (Tyvaso®) inhaled formulations and treprostinil (Orenitram®) extended-release tablets are the only prostanoids available orally; however, other products are available for intravenous or subcutaneous administration. 1,4,9 Endothelial dysfunction in PAH causes increased production of endothelin-1 resulting in vasoconstriction, which is mediated by the endothelin receptors,  ${\rm ET_A}$  and  ${\rm ET_B}^{2,3,7,10}$ Stimulation of ET<sub>A</sub> causes vasoconstriction and cell proliferation, while stimulation of ET<sub>B</sub> results in vasodilatation, antiproliferation and endothelin-1 clearance.<sup>2,3</sup> The ERAs, ambrisentan (Letairis<sup>®</sup>), bosentan (Tracleer®) and macitentan (Opsumit®) competitively bind to both receptors with different affinities. Ambrisentan is highly selective for the ETA receptor, while bosentan is slightly more selective for the ET<sub>A</sub> receptor than the ET<sub>B</sub> receptor. Macitentan is associated with a high affinity and sustained occupancy of both ET receptors. However, the clinical significance of receptor affinities of the ERAs has not been established.<sup>2,3</sup> In patients with PAH there is also an impaired release of nitric oxide by the vascular endothelium thereby reducing cyclic guanosine monophosphate (cGMP) concentrations. The PDE-5 enzyme is the predominant phosphodiesterase in the pulmonary vasculature and is responsible for the degradation of cGMP. 10 The PDE-5 inhibitors, sildenafil (Revatio<sup>®</sup>) and tadalafil (Adcirca<sup>®</sup>), increase the concentrations of cGMP resulting in relaxation of pulmonary vascular bed.<sup>5,6</sup> Currently, sildenafil tablets are the only oral PAH agent available generically. Soluble guanylate cyclase (sGC) is an enzyme present in the cardiopulmonary system and is the receptor for nitric oxide. When bound to nitric oxide, sGC catalyzes synthesis of cGMP, which plays a role in the regulating processes that influence vascular tone, proliferation, fibrosis and inflammation. Riociguat (Adempas®) stimulation of this nitric oxide-sGC-cGMP pathway leads to increased generation of cGMP and thus, vasodilation.

Table 1. Current Medications Available in Therapeutic Class 1-9,12

Generic (Trade Name)	Food and Drug Administration Approved Indications	Dosage Form/Strength	Generic Availability
Ambrisentan	Treatment of PAH (WHO Group I) to improve	Tablet:	
(Letairis®)	exercise ability and delay clinical worsening.*	5 mg	-
		10 mg	
Bosentan	Treatment of PAH (WHO Group I) to improve	Tablet:	
(Tracleer®)	exercise ability and delay clinical worsening. <sup>†</sup>	62.5 mg	-
		125 mg	
lloprost	Treatment of PAH (WHO Group I) to improve a	Ampule for	-





Generic (Trade Name)	Food and Drug Administration Approved Indications	Dosage Form/Strength	Generic Availability
(Ventavis®)	composite endpoint consisting of exercise	inhalation:	
	tolerance symptoms (NYHA class) and lack of	10 μg/mL	
	deterioration. <sup>‡</sup>	20 μg/mL	
Macitentan	Treatment of PAH (WHO Group I) to delay disease progression. #	Tablet:	_
(Opsumit <sup>®</sup> )	disease progression. II#	10 mg	_
Riociguat	Treatment of PAH (WHO Group I) to improve	Tablet:	
(Adempas <sup>®</sup> )	exercise ability, improve WHO functional class	0.5 mg	
	and delay clinical worsening and treatment of	1 mg	_
	persistent/recurrent CTEPH after surgical	1.5 mg	
	treatment or inoperable CTEPH to improve	2 mg	
	exercise capacity.	2.5 mg	
Sildenafil	Treatment of PAH (WHO Group I) to improve	Tablet:	
(Revatio <sup>®</sup> )	exercise ability and delay clinical worsening.§	20 mg	
		Vial for injection:	
		0.8 mg/mL	а
		Powder for oral	
		suspension:	
		10 mg/mL	
Tadalafil	Treatment of PAH (WHO Group I) to improve	Tablet:	_
(Adcirca <sup>®</sup> )	exercise ability. <sup>¶</sup>	20 mg	_
Treprostinil	Treatment of PAH (WHO Group I) to improve	Ampule for	
(Tyvaso <sup>®</sup> )	exercise ability. **	inhalation:	-
		0.6 mg/mL	
Treprostinil	Treatment of PAH (WHO Group I) to improve	Extended-release	
(Orenitram®)	exercise ability. ††	tablet:	
		0.125 mg	
		0.25 mg	_
		1 mg	
		2.5 mg	

CTEPH=Chronic Thromboembolic Pulmonary Hypertension, NYHA=New York Heart Association, PAH=pulmonary arterial hypertension, WHO=World Health Organization

‡Studies establishing effectiveness included predominately patients with NYHA Functional Class III to IV symptoms and etiologies of idiopathic or heritable PAH (65%), PAH associated with connective tissue diseases (23%).

§Studies included predominately patients with NYHA class II or III symptoms and etiologies of primary pulmonary hypertension (71%) or pulmonary hypertension associated with connective tissue disease (25%).

| Approved for use in adults only.

Studies included predominately patients with NYHA class II or III symptoms and etiologies of idiopathic or heritable PAH (61%) or PAH associated with connective tissue diseases (23%).

#Disease progression included death, initiation of intravenous or subcutaneous prostanoids or clinical worsening of PAH (decreased 6-minute walk distance, worsened PAH symptoms and need for additional PAH treatment).

\*\* Studies included predominantly patients with NYHA class III symptoms and etiologies of idiopathic or heritable PAH (56%) or PAH associated with connective tissue diseases (33%).

††Studies included predominately patients with NYHA class II or III symptoms and etiologies of idiopathic or heritable PAH (75%) or PAH associated with connective tissue diseases (19%).





<sup>\*</sup>Studies establishing effectiveness included predominantly patients with World Health Organization (WHO) Functional Class II to III symptoms and etiologies of idiopathic or heritable pulmonary arterial hypertension (PAH) (64%) or PAH associated with connective tissue diseases (32%).

<sup>†</sup>Studies establishing effectiveness included predominately patients with New York Heart Association (NYHA) Functional Class II to IV symptoms and etiologies of idiopathic or heritable PAH (60%), PAH associated with connective tissue diseases (21%), and PAH associated with congenital systemic-to-pulmonary shunts (18%).

- Randomized controlled trials have demonstrated the efficacy of the oral pulmonary arterial hypertension agents in increasing exercise capacity and improving World Health Organization and New York Heart Association functional class; however, no head to head trials have been
- Only small studies evaluating the effect of combination therapy have been conducted, and statistically significant improvements have not consistently been demonstrated. 10,22,33,34,39, 41,43
- Common adverse events in the prostanoids class are jaw pain, diarrhea, headache and flushing. 12 Endothelin receptor antagonists are associated with peripheral edema and elevated liver function tests. 12 The phosphodiesterase-5 inhibitors are generally well tolerated and common adverse effects include headache, flushing, and dyspepsia. <sup>12</sup> The most common adverse events associated with the soluble guanylate cyclase stimulators can be ascribed to the vasodilatory mechanism of action, including headache, dizziness, nausea and hypotension.8

## **Key Points within the Medication Class**

- According to Current Clinical Guidelines:
  - Oral calcium-channel blockers (CCB) are recommended only for patients with positive acute vasodilator response to testing.
  - Oral therapy with either a phosphodiesterase-5 inhibitor or an endothelin receptor antagonist or riociguat is recommended as first-line treatment in patients who are considered lower risk and are not candidates for CCBs. 10,13,14
  - Use of inhaled or parenteral prostanoids should not be chosen as initial therapy for treatment naïve PAH patients with WHO functional class II symptoms or as second line agents for PAH patients with WHO functional class II symptoms who have not met their treatment goals. 13
  - For WHO class III patients, addition of a parenteral or inhaled prostanoid to mono- or dualoral therapy is recommended if rapid progression occurs, or there is poor clinical prognosis. 10,13
  - Intravenous prostanoids are the preferred treatment in patients at higher risk and poor prognostic indexes. 10,13
  - If a patient cannot or does not wish to use intravenous medications, they may use inhaled prostanoids and an endothelin receptor antagonist for higher risk or poorer prognostic indexes. 13

## Other Key Facts:

- o Ámbrisentan, bosentan, macitentan and riociguat are distributed through a restricted distribution program. <sup>2,3,7,8</sup>
- Sildenafil tablets are the only oral pulmonary arterial hypertension agent that are available generically.
- In August 2012, the prescribing information for sildenafil was updated to include a warning against the use of sildenafil in pediatric patients. This was due to increased mortality seen in long-term clinical trials that included pediatric patients.<sup>5</sup>

- Tyvaso® [package insert]. Research Triangle Park (NC): United Therapeutics Corp.; 2014 Aug.
- Letairis® [package insert]. Foster City (CA): Gilead Sciences Inc.; 2014 May.
- Tracleer® [package insert]. South San Francisco (CA): Actelion Pharmaceuticals US, Inc.; 2013 July. Ventavis® [package insert]. South San Francisco (CA): Actelion Pharmaceuticals, Inc.; 2013 Nov. Revatio® [package insert]. New York (NY): Pfizer Inc.; 2014 Mar.

- Adcirca® [package insert]. Indianapolis (IN): Eli Lilly and Company; 2014 April.

- Adulta [package insert]. Indianapolis (IN). Eli Elily and Company, 2014 April.
   Opsumit [package insert]. San Francisco (CA): Actelion Pharmaceuticals US, Inc.; 2013 Oct.
   Adempas [package insert]. Whippany (NJ): Bayer HealthCare Pharmaceuticals Inc.; 2014 Sep.
   Orenitram [package insert]. Research Triangle Park (NC): United Therapeutics Corp; 2014 Oct.
   McLaughlin VV, Archer SL, Badesch DB, Barst RJ, Farber HW, Lindner JR, et al. ACCF/AHA 2009 expert consensus document on pulmonary hypertension: a report of the American College of Cardiology Foundation Task Force on Expert Consensus Documents and the American Heart Association: developed in collaboration with the American College of Chest Physicians, American Thoracic Society, Inc., and the Pulmonary Hypertension Association. Circulation. 2009 Apr 28;119(16):2250-94.





- Simonneau G, Robbins IM, Beghetti M, Channick RN, Delcroix M, Denton CP, et al. Updated clinical classification of pulmonary hypertension. J Am Coll Cardiol. 2009 Jun 30;54(1 Suppl):S43-54.
- 12. Micromedex Healthcare Series [database on the Internet]. Greenwood Village (CO): Thomson Reuters (Healthcare) Inc.; Updated periodically [Accessed 2015 Jan 12]. Available from: http://www.thomsonhc.com/.
- 13. Taichman DB, Ornelas J, Chung L, Klinger J et al. Pharmacological Therapy for Pulmonary Arterial Hypertension in Adults: CHEST Guideline. Chest. 2014 July. Published online http://journal.publications.chestnet.org/
- 14. Galiè N, Hoeper MM, Humbert M, Torbicki A, Vachiery JL, Barbera JA, et al. Guidelines for the diagnosis and treatment of pulmonary hypertension: the Task Force for the Diagnosis and Treatment of Pulmonary Hypertension of the European Society of Cardiology (ESC) and the European Respiratory Society (ERS), endorsed by the International Society of Heart and Lung Transplantation (ISHLT). Eur Heart J. 2009 Oct;30(20):2493-537.
- 15. Galiè N, Olschewski H, Oudiz RJ, Torres F, Frost A, Ghofrani HA, et al. Ambrisentan in Pulmonary Arterial Hypertension, Randomized, Double-Blind, Placebo-Controlled, Multicenter, Efficacy Studies (ARIES) Group. Ambrisentan for the treatment of pulmonary arterial hypertension: results of the ambrisentan in pulmonary arterial hypertension, randomized, double-blind, placebo-controlled, multicenter, efficacy (ARIES) study 1 and 2. Circulation. 2008 Jun 10;117(23):3010-9.
- 16. Badesch DB, Feldman J, Keogh A, Mathier MA, Oudiz RJ, Shapiro S, et al. ARIES-3: ambrisentan therapy in a diverse population of patients with pulmonary hypertension. Cardiovasc Ther. 2012 Apr;30(2):93-9.
- 17. Oudiz RJ, Galiè N, Olschewski H, Torres F, Frost A, Ghofrani HA, et al. Long-term ambrisentan therapy for the treatment of pulmonary arterial hypertension. J Am Coll Cardiol. 2009 Nov 17;54(21):1971-81.
- 18. Fox B, Langleben D, Hirsch AM, Schlesinger RD, Eisenberg MJ, Joyal D, et al. Hemodynamic Stability After Transitioning Between Endothelin Receptor Antagonists in Patients With Pulmonary Arterial Hypertension. Can J Cardiol. 2012 Jul 20. [Epub ahead of print]
- 19. Yoshida S, Shirato K, Shimamura R, Iwase T, Aoyagi N, Nakajima H. Long-term safety and efficacy of ambrisentan in Japanese adults with pulmonary arterial hypertension. Curr Med Res Opin. 2012 Jun;28(6):1069-76.
- Channick RN, Simonneau G, Sitbon O, Robbins IM, Frost A, Tapson VF, et al. Effects of the dual endothelin-receptor antagonist bosentan in patients with pulmonary hypertension: a randomized placebo-controlled study. Lancet. 2001 Oct 6;358(9288):1119-23.
- 21. Rubin LJ, Badesch DB, Barst RJ, Galie N, Black CM, Keogh A, et al. Bosentan therapy for pulmonary arterial hypertension. N Engl J Med. 2002 Mar 21;346(12):896-903.
- 22. McLaughlin VV, Oudiz RJ, Frost A, Tapson VF, Murali S, Channick RN, et al. Randomized study of adding inhaled iloprost to existing bosentan in pulmonary arterial hypertension. Am J Respir Crit Care Med. 2006 Dec 1;174(11):1257-63.
- 23. Olschewski H, Simonneau G, Galie N, Higenbottam T, Naeije R, Rubin LJ, et al. Aerosolized Iloprost Randomized Study Group. Inhaled iloprost for severe pulmonary hypertension. N Engl J Med. 2002 Aug 1;347(5):322-9.
- 24. Galie N, Rubin LJ, Hoeper M, Jansa P, Al-Hiti H, Meyer G, et al. Treatment of patients with mildly symptomatic pulmonary arterial hypertension with bosentan (EARLY study): a double-blind, randomised controlled trial. Lancet. 2008 Jun 21;371(9630):2093-100.
- 25. Pulido T, Adzerikho I, Channick RN, Delcroix M, Galiè N, Ghofrani HA, et al. Macitentan and morbidity and mortality in pulmonary arterial hypertension. N Engl J Med. 2013 Aug 29;369(9):809-18.
- Channick RN, Delcroix M, Galie N, Ghofrani HA, Hunsche E, Jansa P, et al. Macitentan Reduces Pah-Related Hospitalizations: Results From The Randomized Controlled Seraphin Trial. American Journal of Respiratory and Critical Care Medicine [abstract]. 2013 May 20;187:A3527.
- 27. Mehta S, Channick RN, Delcroix M, Galie N, Ghofrani HA, Hunsche E, et al. Macitentan Improves Health-Related Quality of Life in Pulmonary Arterial Hypertension: Results from The Randomized Controlled Seraphin Trial. American Journal of Respiratory and Respiratory and Critical Care Medicine [abstract]. 2013 May 20;187:A3269.
- 28. Ghofrani HA, D'Armini AM, Grimminger FG, Hoeper MM, Jansa P, Kim NH et al. Riociguat for the treatment of chronic thromboembolic pulmonary hypertension. NEJM. 2013 Jul; 369(4):319-29.
- 29. Ghofrani HA, Galie N, Grimminger F, Grunig E, Humbert M, Jing ZC. Riociguat for the Treatment of pulmonary arterial hypertension. NEJM. 2013 Jul; 369(4):330-40.
- 30. Galie N, Ghofrani HA, Torbicki A, Barst RJ, Rubin LJ, Badesch D, et al. Sildenafil Use in Pulmonary Arterial Hypertension (SUPER) Study Group. Sildenafil citrate therapy for pulmonary arterial hypertension. N Engl J Med. 2005 Nov 17;353(20):2148-57.
- 31. Rubin LJ, Badesch DB, Fleming TR, Galiè N, Simonneau G, Ghofrani HA, et al. Long-term treatment with sildenafil citrate in pulmonary arterial hypertension: the SUPER-2 study. Chest. 2011 Nov;140(5):1274-83.
- 32. Simonneau G, Rubin LJ, Galiè N, Barst RJ, Fleming TR, Frost AE, et al. Addition of sildenafil to long-term intravenous epoprostenol therapy in patients with pulmonary arterial hypertension: a randomized trial. Ann Intern Med. 2008 Oct 21;149(8):521-30.
- 33. Yanagisawa R, Kataoka M, Taguchi H, Kawakami T, Tamura Y, Fukuda K, et al. Impact of first-line sildenafil mono treatment for pulmonary arterial hypertension. Circ J. 2012 Apr 25;76(5):1245-52.
- 34. Galie N, Brundage BH, Ghofrani HA, Oudiz RJ, Simonneau G, Safdar Z, et al. Pulmonary Arterial Hypertension and Response to Tadalafil (PHIRST) Study Group. Tadalafil therapy for pulmonary arterial hypertension. Circulation. 2009 Jun 9:119(22):2894-903.
- 35. Oudiz RJ, Brundage BH, Galiè N, Ghofrani HA, Simonneau G, Botros FT, et al. Tadalafil for the treatment of pulmonary arterial hypertension: a double-blind 52-week uncontrolled extension study. J Am Coll Cardiol. 2012 Aug 21;60(8):768-74.
- 36. Barst RJ, Oudiz RJ, Beardsworth A, Brundage BH, Simonneau G, Ghofrani HA, et al. Tadalafil monotherapy and as add-on to background bosentan in patients with pulmonary arterial hypertension. J Heart Lung Transplant. 2011 Jun;30(6):632-43.
- 37. Jing ŽC, Parikh K, Pulido T, Jerjes-Sanchew C, White J, Allen R et al. FREEDOM-M: Efficacy and safety of oral treprostinil diethanolamine as monotherapy in patients with pulmonary arterial hypertension. Circulation. 2013 Jan;127:624-33.
- 38. Tapson VF, Torres F, Kermeen F, Keogh AM, Allen RP, Frantz RP, et al. Oral treprostinil for the treatment of pulmonary arterial hypertension in patients on background endothelin receptor antagonist and/or phosphodiesterase type 5 inhibitor therapy (the FREEDOM-C study). Chest. 2012;142(6):1383-90.





- 39. Tapson VF, Jing ZC, Xu, KF, Pan L, Feldman J, Kiely DG, et al. Oral treprostinil for the treatment of pulmonary arterial hypertension in patients receiving background endothelin receptor antagonist and phosphodiesterase type 5 inhibitor therapy (the FREEDOM-C2 study). Chest. 2013;144(3):952-8.
- McLaughlin VV, Benza ŘĹ, Rubin LJ, Channick RN, Voswinckel R, Tapson VF, et al. Addition of inhaled treprostinil to oral therapy for pulmonary arterial hypertension: a randomized controlled clinical trial. J Am Coll Cardiol. 2010 May 4;55(18):1915-22.
- 41. Benza RL, Seeger W, McLaughlin VV, Channick RN, Voswinckel R, Tapson VF, et al. Long-term effects of inhaled treprostinil in patients with pulmonary arterial hypertension: the Treprostinil Sodium Inhalation Used in the Management of Pulmonary Arterial Hypertension (TRIUMPH) study open-label extension. J Heart Lung Transplant. 2011 Dec;30(12):1327-33.
- 42. Perez VA, Rosenzweig E, Rubin LJ, Poch D, Bajwa A, Park M, et al. Safety and Efficacy of Transition from Systemic Prostanoids to Inhaled Treprostinil in Pulmonary Arterial Hypertension. Am J Cardiol. 2012 Nov 15;110(10):1546-50.
- 43. Benza RL, Rayburn BK, Tallaj JA, Pamboukian SV, Bourge RC. Treprostinil-based therapy in the treatment of moderate-to-severe pulmonary arterial hypertension: long-term efficacy and combination with bosentan. Chest. 2008 Jul;134(1):139-45.
- 44. Urbanowicz T, Straburzyńska-Migaj E, Katyńska I, Araszkiewicz A, Oko-Sarnowska Z, Grajek S, et al. Sustained improvement of clinical status and pulmonary hypertension in patients with severe heart failure treated with sildenafil. Ann Transplant. 2014 Jul 9:19:325-30. doi: 10.12659/AOT.890657.
- 45. Corte TJ, Keir GJ, Dimopoulos K, Howard L, Corris PA, Parfitt L, et al. Bosentan in pulmonary hypertension associated with fibrotic idiopathic interstitial pneumonia. Am J Respir Crit Care Med. 2014 Jul 15;190(2):208-17. doi: 10.1164/rccm.201403-0446OC.





# Therapeutic Class Overview Phosphorus Depleters

## **Therapeutic Class**

Overview/Summary: Hyperphosphatemia, an important and inevitable clinical consequence of advanced stages of chronic kidney disease (CKD), requires appropriate management due to the risk for secondary hyperparathyroidism and cardiovascular disease. Persistent or chronic hyperphosphatemia, along with an elevated calcium times phosphorus (CaxP) product, is associated with an increased risk of vascular, valvular and other soft-tissue calcification in patients with CKD. The two principal modalities used to control serum phosphorus levels in patients with CKD include restricting dietary phosphorus intake and the administration of phosphorus binders (or phosphorus depleters). When dietary phosphorus restriction is inadequate in controlling serum phosphorus levels, the administration of phosphorus binders is recommended. There are several different phosphorus binders that are currently available; however, the class can be divided into two subcategories; calcium- and non-calcium-containing products. <sup>1-4</sup> In general, calcium-containing phosphorus binders (Eliphos<sup>®</sup>, PhosLo<sup>®</sup>, Phoslyra<sup>®</sup>) are associated with higher serum calcium and lower serum parathyroid hormone levels compared to the non-calcium-containing products.<sup>5-7</sup> Increased serum calcium levels leads to hypercalcemia and also increases the risk of vascular calcification and arterial disease in CKD patients. As a result, these products are typically avoided in CKD patients with hypercalcemia or severe vascular calcification. The available non-calcium-containing phosphorus binders include sevelamer, available in two salt forms (hydrochloride [Renagel®] and carbonate [Renvela®]), lanthanum carbonate (Fosrenol®), ferric citrate (Auryxia®) and sucroferric oxyhydroxide (Velphoro®). 8-10 These products are typically reserved for use in CKD patients with hypercalcemia, or as adjunct to a regimen supplying the maximum allotted dose of elemental calcium from calcium-containing phosphorus binders. The sevelamer hydrochloride salt was the initial sevelamer formulation developed; however, because of the incidence of metabolic acidosis associated with its use, a new, buffered formulation was created. The newer, sevelamer carbonate formulation will most likely be thought of as the preferred formulation of sevelamer because it does not lower a patient's bicarbonate level and does not result in the development of metabolic acidosis. An advantage to the use of lanthanum carbonate is a decrease in the pill burden compared to other products.4

Table 1. Current Medications Available in the Class<sup>5-12</sup>

Generic (Trade Name)	Food and Drug Administration Approved Indications	Dosage Form/Strength	Generic Availability
Calcium acetate	Control hyperphosphatemia in end	Capsule:	
(Eliphos <sup>®</sup> *, PhosLo <sup>®</sup> *,	stage renal failure.	667 mg	
Phoslyra®)	Reduce Phosphate with End Stage	Oral solution:	
	renal disease (Phoslyra <sup>®</sup> ).	667 mg/5 mL	а
		Tablet:	
		667 mg	
Ferric citrate	Control serum phosphorus in patients	Tablet:	
(Auryxia <sup>®</sup> )	with chronic kidney disease on dialysis.	1 gram	
Lanthanum	Reduce phosphate with end stage	Tablet, chewable:	
carbonate	renal disease.	250 mg	
(Fosrenol®)		500 mg	-
		750 mg	
		1,000 mg	
Sevelamer	Control serum phosphorus in patients	Powder for oral suspension:	
carbonate	with chronic kidney disease on	0.8 g	а
(Renvela <sup>®*</sup> )	dialysis.	2.4 g	





Generic (Trade Name)	Food and Drug Administration Approved Indications	Dosage Form/Strength	Generic Availability
		Tablet:	
		800 mg	
Sevelamer	Control serum phosphorus in patients	Tablet:	
hydrochloride	with chronic kidney disease on	400 mg	-
(Renagel®)	dialysis. <sup>†</sup>	800 mg	
Sucroferric	Control serum phosphorus in patients	Tablet, chewable:	
oxyhydroxide	with chronic kidney disease on	500 mg	
(Velphoro®)	dialysis.	_	

<sup>\*</sup>Generic available in at least one dosage form or strength.

- The available evidence supports the hypothesis that all of the phosphorus binders (or phosphorus depleters) are efficacious in controlling serum phosphorus levels. <sup>13-54</sup> In general, the true benefits of phosphorus lowering with respect to hard clinical outcomes have not been established, and most clinical trials evaluate surrogate endpoints. In addition, due to ethical concerns regarding a prolonged lack of appropriate treatment, most trials evaluating the newer phosphorus binders against placebo have been short term, with longer trials using calcium-containing binders as the comparator. <sup>1</sup>
- No prospective trials have specifically examined the benefits of targeting different phosphorus levels to determine the effect on patient-level endpoints. Epidemiological data suggests that phosphorus levels above the normal range are associated with increased morbidity and mortality.<sup>1</sup>
- The results of a recent Cochrane Systematic Review by Navaneethan and colleagues demonstrated that there was no statistically significant reduction in all-cause mortality when patients received sevelamer hydrochloride compared to those receiving calcium-based phosphate binders (relative risk, 0.73; 95% confidence interval, 0.46 to 1.16). No comparison of lanthanum carbonate to calcium-containing salts was made.<sup>47</sup>
- Two meta-analysis have been published reviewing the clinical trials of the phosphate binders. Tonelli et al compared sevelamer products to any other therapy or placebo in patients with ESRD, on dialysis or who had had a kidney transplant. The pooled analysis showed that phosphate levels with sevelamer was similar or slightly higher than with calcium-based phosphate binders by 0.12 mmol/L (95% CI, 0.05 to 0.19). However, the overall weighted mean difference in serum calcium was significantly lower with sevelamer therapy (0.10 mmol/L; 95% CI, -0.12 to -0.07). Jamal et al evaluated all-cause mortality and compared calcium-based phosphate binders to non-calcium phosphate binders in patients with chronic kidney disease. The results of this meta-analysis showed that patients randomly assigned to non-calcium-based phosphate binders had a statistically significant 22% reduction in all-cause mortality compared with those randomly assigned to calcium-based phosphate binders (RR,0.78; 95% CI, 0.61 to 0.98). When non-randomized trials were added to the pooled analysis, the reduction in all-cause mortality was 13% (RR,0.87; 0.77 to 0.97) in favor of non-calcium-based phosphate binders.
- The safety and efficacy of ferric citrate was established in two clinical trials. 50,51
  - The demonstrated reductions from baseline to week four in mean serum phosphorus were significantly greater with 6 and 8 grams/day than with 1 gram/day dose (-1.3 mg/dL and -1.5 mg/dL placebo-corrected differences, respectively; P<0.0001).<sup>50</sup>
  - Patients were eligible to enter a four-week, placebo-controlled withdrawal phase if they had been receiving ferric citrate during the 52-week study. During the placebo-controlled period, the serum phosphorus concentration rose by 2.2 mg/dL in patients receiving placebo compared to patients who remained on ferric citrate (-0.24 mg/dL vs 1.79 mg/dL; P<0.001).<sup>51</sup>





<sup>†</sup> The safety and efficacy of sevelamer hydrochloride in chronic kidney disease patients who are not on dialysis have not been studied

- The safety and efficacy of sucroferric oxyhydroxide was demonstrated in two randomized clinical trials, one six-week, open label, active controlled dose-finding study and one 55-week, active controlled, parallel group, dose-titration and extension study. 12,52-54
  - In the phase II, dose-finding study, at six weeks, sucroferric oxyhydroxide decreased serum phosphorus compared to baseline in the 5.0, 7.5, 10.0 and 12.5 grams/day arms but not the 1.25 grams/day arm (P≤0.016). A similar decrease to sevelamer hydrochloride was seen in the 5.0 and 7.5 grams/day arms. 1,52
  - In the after the dose-titration study, serum phosphorus control was maintained with both sucroferric oxyhydroxide and sevelamer throughout the extension study and the difference between groups was not statistically significant (P=0.14). 53,54

- According to Current Clinical Guidelines:
  - Currently available evidence supports the hypothesis that all of the phosphorus binders are efficacious in controlling serum phosphorus levels. Furthermore, it is generally accepted that no one product is effective and acceptable to every patient.<sup>2,3</sup>
  - Although treatment guidelines recommend serum phosphorus levels to be maintained within or slightly above the normal range (depending on chronic kidney disease [CKD] Stage), there is currently no evidence to demonstrate that lowering phosphorus to a specific target range results in improved clinical outcomes in patients with CKD.
  - It is still reasonable to use phosphorus binders to lower phosphorus levels in CKD patients with hyperphosphatemia to prevent the development of secondary hyperparathyroidism and cardiovascular disease.
  - Combination therapy, with multiple binders, may also be an option in order to control serum phosphorus levels while minimizing the side effects associated with any specific binder. 2.3
  - Phosphorus binders should be utilized in patients with CKD Stages 3 to 5D who cannot adequately maintain serum phosphorus levels within the normal range with dietary phosphorus restriction.1
  - Choice of product should take into account the Stage of CKD, the presence of other components of CKD-Mineral and Bone Disorder, concomitant therapies and adverse event profiles. 1
- Other Kev Facts:
  - Currently, the calcium-containing products (Eliphos<sup>®</sup>, PhosLo<sup>®</sup>) are available generically in tablet and capsule formulations along with sevelamer carbonate tablets.
  - Calcium acetate (Phoslyra<sup>®</sup>) is available as an oral solution, and sevelamer carbonate (Renvela<sup>®</sup>) is available as oral powder for suspension.<sup>7,10</sup>
  - Lanthanum, and sevelamer carbonate/hydrochloride are contraindicated in patients with bowel obstruction, while calcium acetate is contraindicated in hypercalcemia 9-11
  - Ferric citrate is contraindicated in iron overload syndromes.8

- Kidney Disease: Improving Global Outcomes (KDIGO) CKD-MBD Work Group. KDIGO clinical practice guideline for the diagnosis, evaluation, prevention, and treatment of chronic kidney disease-mineral and bone disorder (CKD-MBD). Kidney Int. 2009;76(Suppl 113):S1-130.
- 2. National Kidney Foundation. K/DOQI clinical practice guidelines for bone metabolism and disease in chronic kidney disease. Am J Kidney Dis. 2003;42(Suppl 3):S1-202.
- 3. National Institute for Health and Clinical Excellence. Hyperphosphataemia in chronic kidney disease: management of hyperphosphataemia in patients with stage 4 or 5 chronic kidney disease. National Institute for Health and Clinical Excellence; London (UK): 2013 Mar. [cited 2014 Aug 18]. Available from: https://www.nice.org.uk/Guidance
- Quarles LD. Treatment of hyperphosphatemia in chronic kidney disease. In: Bernes JS (Ed). UpToDate [database on the internet]. Waltham (MA): UpToDate; 2014 [cited 2014 Aug 25]. Available from: http://www.utdol.com/utd/index.do.
- Eliphos® [package insert]. Madison (MS): Hawthorn Pharmaceuticals, Inc.; 2011 Sept. PhosLo® [package insert]. Waltham (MA): Fresenius Medical Care; 2014 Aug. Phoslyra® [package insert]. Waltham (MA): Fresenius Medical Care; 2014 Aug. Auryxia® [package insert]. New York (NY): Keryx Biopharmaceuticals, Inc.; 2014 Nov.

- Fosrenol® [package insert]. Wayne (PA): Shire US Inc.; 2014 Sep.
- 10. Renvela® [package insert]. Cambridge (MA): Genzyme Corporation; 2015 Jan.





- Renagel<sup>®</sup> [package insert]. Cambridge (MA): Genzyme Corporation; 2015 Jan.
   Velphoro<sup>®</sup> [package insert]. Waltham (MA): Fresenius Medical Care; 2014 Sep.
- 13. Shigematsu T. One year efficacy and safety of lanthanum carbonate for hyperphosphatemia in Japanese chronic kidney disease patients undergoing hemodialysis. Ther Apher Dial. 2010;14(1):12-9.
- 14. Vemuri N, Michelis MF, Matalon A. Conversion to lanthanum carbonate monotherapy effectively controls serum phosphorus with a reduced tablet burden: a multicenter open-label study. BMC Nephrol. 2011 Sep 30;12:49.
- 15. Almirall J, Betancourt L, Esteve V, Valenzuela MP, López T, Ruiz A, et al. Clinical usefulness of lanthanum carbonate for serum phosphate control in difficult patients. Int Urol Nephrol. 2012 Feb;44(1):231-6.
- 16. Finn WF, Joy MS. A long-term, open-label extension study on the safety of treatment with lanthanum carbonate, a new
- phosphate binder, in patients receiving hemodialysis. Curr Med Res Opin. 2005;21(5):657-64.

  Hutchison AJ, Barnett ME, Krause R, Kwan JTC, Siami GA. Long-term efficacy and safety profile of lanthanum carbonate: results for up to six years of treatment. Nephron Clin Pract. 2008;110:c15-23.
- 18. Hutchison AJ, Maes B, Vanwalleghem J, Asmus G, Mohamed E, Schmieder R, et al. Efficacy, tolerability, and safety of lanthanum carbonate in hyperphosphatemia: a six-month, randomized, comparative trial vs calcium carbonate. Nephron Clin Pract. 2005:100:c8-19.
- 19. Finn WF, Joy MS, Hladik G, Lanthanum Study Group. Efficacy and safety of lanthanum carbonate for reduction of serum phosphorus in patients with chronic renal failure receiving hemodialysis (abstract). Clin Nephrol. 2004;62(3):193-201.
- Joy MS, Finn WF. Randomized, double-blind, placebo-controlled, dose-titration, Phase III study assessing the efficacy and tolerability of lanthanum carbonate: a new phosphate binder for the treatment of hyperphosphatemia. Am J Kid Dis.
- 21. Sprague SM, Abboud H, Qiu P, Dauphin M, Zhang P, Finn W. Lanthanum carbonate reduces phosphorus burden in patients with CKD Stages 3 and 4: a randomized trial. Clin J Am Soc Nephrol. 2009;4:178-85.
- 22. Shigematsu T. Lanthanum carbonate effectively controls serum phosphate without affecting serum calcium levels in patients undergoing hemodialysis. Ther Apher Dial. 2008:12(1):55-61.
- 23. Al-Baaj F, Speake M, Hutchison AJ. Control of serum phosphate by oral lanthanum carbonate in patients undergoing haemodialysis and continuous ambulatory peritoneal dialysis in a short-term, placebo-controlled study. Nephrol Dial Transplant. 2005;20:775-82.
- 24. Mehrotra R, Martin KJ, Fishbane S, Sprague SM, Zeig S, Anger M, et al. Higher strength lanthanum carbonate provides serum phosphorus control with a low tablet burden and is preferred by patients and physicians: a multicenter study. Clin J Am Soc Nephrol. 2008;3:1437-45.
- 25. Ketteler M, Rix M, Fan S, Pritchard N, Oestergaard O, Chasan-Taber S, et al. Efficacy and tolerability of sevelamer carbonate in hyperphosphatemic patients who have chronic kidney disease and are not on dialysis. Clin J Am Soc Nephrol. 2008;3:1125-
- Fischer D, Cline K, Plone MA, Dillon M, Burke AK, Blair AT. Results of a randomized crossover study comparing once-daily and thrice-daily sevelamer dosing. Am J Kidney Dis. 2006;48:437-44.
- Ouellet G, Cardinal H, Mailhot M, Ste-Marie LG, Roy L. Does concomitant administration of sevelamer and calcium carbonate modify the control of phosphatemia? Ther Apher Dial. 2009;14(2):172-7.

  Iwasaki Y, Takami H, Tani M, Yamaguchi Y, Goto H, Goto Y, et al. Efficacy of combined sevelamer and calcium carbonate
- therapy for hyperphosphatemia in Japanese hemodialysis patients. Ther Apher Dial. 2005;9(4):347-51.
- Qunibi WY, Hootkins RE, McDowell LL, Meyer MS, Simon M, Garza RO, et al. Treatment of hyperphosphatemia in hemodialysis patients: the Calcium Acetate Renagel Evaluation (CARE Study). Kidney Int. 2004;65:1914-26.
- Finn WF, SPD 405-307 Lanthanum Study Group. Lanthanum carbonate vs standard therapy for the treatment of hyperphosphatemia: safety and efficacy in chronic maintenance hemodialysis patients (abstract). Clin Nephrol. 2006;65(3):191-202.
- 31. Wilson R, Zhang P, Smyth M, Pratt R. Assessment of survival in a two-year comparative study of lanthanum carbonate vs standard therapy. Current Medical Research & Opinion. 2009;25(12):3021-8.
- 32. Hutchison AJ, Maes B, Vanwallegham J, Asmus G, Mohamed E, Schmieder R, Backs W, Jamar R, Vosskuhler A. Long-term efficacy and tolerability of lanthanum carbonate: results from a three-year study. Nephron Clin Pract. 2006;102:c61-71.
- Kasai Ś, Sato K, Murata Y, Kinoshita Y. Randomized crossover study of the efficacy and safety of sevelamer hydrochloride and lanthanum carbonate in Japanese patients undergoing hemodialysis. Ther Apher Dial. 2012 Aug;16(4):341-9.
- 34. Delmez J. Block G. Robertson J. Chasan-Taber S. Blair A. Dillon M. et al. A randomized, double-blind, crossover design study of sevelamer hydrochloride and sevelamer carbonate in patients on hemodialysis (abstract). Clin Nephrol. 2007;68(6):386-91.
- 35. Fan S, Ross C, Mitra S, Kalra P, Heaton J, Hunter J, et al. A randomized, crossover design study of sevelamer carbonate powder and sevelamer hydrochloride tablets in chronic kidney disease in patients on haemodialysis. Nephrol Dial Transplant. 2009;24:3794-9.
- 36. Fishbane S, Delmez J, Suki WN, Hariachar SK, Heaton J, Chasan-Taber S, et al. A randomized, parallel, open-label study to compare once-daily sevelamer carbonate powder dosing with thrice-daily sevelamer hydrochloride tablet dosing in CKD patients on hemodialysis. Am J Kidney Dis. 2010;55:307-15.
- 37. Suki WN, Zabaneh R, Cangiano JL, Reed J, Fischer D, Garrett L, et al. Effects of sevelamer and calcium-based phosphate binders on morality in hemodialysis patients. Kidney Int. 2007;72:1130-7.
- 38. St. Peter WL, Liu J, Weinhandl E, Fan Q. A comparison of sevelamer and calcium-based phosphate binders on mortality, hospitalization, and morbidity in hemodialysis: a secondary analysis of the Dialysis Clinical Outcomes Revisited (DCOR) randomized trial using claims data. Am J Kidney Dis. 2008;51:445-54.
- Pieper AK, Haffner D, Hoppe B, Dittrich K, Offner G, Bonzel KE, et al. A randomized crossover trial comparing sevelamer with calcium acetate in children with CKD. Am J Kidney Dis. 2006;47:625-35.
- Evenepoel P, Selgas R, Caputo F, Foggensteiner L, Heaf JG, Ortiz A, et al. Efficacy and safety of sevelamer hydrochloride and calcium acetate in patients on peritoneal dialysis. Nerphrol Dial Transplant. 2009;24:278-85.





- 41. Hervas JG, Prados D, Cerezo S. Treatment of hyperphosphatemia with sevelamer hydrochloride in hemodialysis patients: a comparison with calcium acetate. Kidney Int. 2003;63(85):S69-72.
- 42. Bleyer AJ, Burke SK, Dillon M, Garrett B, Kant KS, Lynch D, et al. A comparison of the calcium-free phosphate binder sevelamer hydrochloride with calcium acetate in the treatment of hyperphosphatemia in haemodialysis patients. Am J Kidney Dis. 1999;33(4):694-701.
- Xu J, Zhang YX, Yu XQ, Liu ZH, Wang LN, et al. Lanthanum carbonate for the treatment of hyperphosphatemia in CKD 5D: multicenter, double blind, randomized, controlled trial in mainland China. BMC Nephrol. 2013 Feb 4;14:29. doi: 10.1186/1471-2369-14-29.
- 44. Ando R, Kimura H, Sato H, Iwamoto S, Yoshizaki Y, et al. Multicenter study of long-term (two-year) efficacy of lanthanum carbonate. Ther Apher Dial. 2013 Apr;17 Suppl 1:2-8. doi: 10.1111/1744-9987.12046.
- 45. Gotoh J, Kukita K, Tsuchihashi S, Hattori M, Iida J, et al. Study of prolonged administration of lanthanum carbonate in dialysis patients. Ther Apher Dial. 2013 Apr:17 Suppl 1:9-14. doi: 10.1111/1744-9987.12043.
- 46. Takeuchi K, Matsuda E, Sekino M, Hasegawa Y, Kamo Y, et al. Three-year follow-up of lanthanum carbonate therapy in hemodialysis patients. Ther Apher Dial. 2013 Apr;17 Suppl 1:15-21. doi: 10.1111/1744-9987.12045.
- 47. Navaneethan SD, Palmer SC, Vecchio M, Craig JC, Elder GJ, Strippoli GF. Phosphate binders for preventing and treating bone disease in chronic kidney disease patients. Cochrane Database Syst Rev. 2011 Feb 16;(2):CD006023.
- 48. Tonelli M, Wiebe N, Culleton B, Lee H, Klarenbach S, et al. Systematic review of the clinical efficacy and safety of sevelamer in dialysis patients. Nephrol Dial Transplant. 2007 Oct;22(10):2856-66.
- Jamal SA, Vandermeer B, Raggi P, Mendelssohn DC, Chatterley T, et al. Effect of calcium-based versus non-calcium-based phosphate binders on mortality in patients with chronic kidney disease: an updated systematic review and meta-analysis. Lancet. 2013 Oct 12;382(9900):1268-77. doi: 10.1016/S0140-6736(13)60897-1. Epub 2013 Jul 19.
- 50. Dwyer JP, Sika M, Schulman G, Chang IJ, Anger M, Smith M, et al. Dose-response and efficacy of ferric citrate to treat hyperphosphatemia in hemodialysis patients: a short-term randomized trial. Am J Kidney Dis. 2013 May;61(5):759-66. doi: 10.1053/j.ajkd.2012.11.041. Epub 2013 Jan 29.
- 51. Lewis JB, Sika M, Koury MJ, Chuang P, Schulman G, Smith MT et al. Ferric Citrate Controls Phosphorus and Delivers Iron in Patients on Dialysis. J Am Soc Nephrol. 2015 Feb;26(2):493-503. doi: 10.1681/ASN.2014020212. Epub 2014 Jul 24.
- Wüthrich RP, Chonchol M, Covic A, Gaillard S, Chong É, Tumlin JA. Randomized clinical trial of the iron-based phosphate binder PA21 in hemodialysis patients. Clin J Am Soc Nephrol. 2013 Feb;8(2):280-9. doi: 10.2215/CJN.08230811. Epub 2012 Nov 2.
- 53. Floege J, Covic AC, Ketteler M, Rastogi A, Chong EM, Gaillard S et al. A phase III study of the efficacy and safety of a novel iron-based phosphate binder in dialysis patients. Kidney Int. 2014 Mar 19. doi: 10.1038/ki.2014.58.
- 54. Floege J, Covic AC, Ketteler M, Mann JF, Rastogi A, Spinowitz B, et al. Long-term effects of iron-based phosphate binder, sucroferric oxyhydroxide, in dialysis patients. Nephrol Dial Transplant. 2015 Feb 16. pii: gfv006. [Epub ahead of print]





# Therapeutic Class Overview Incretin Mimetics

#### **Therapeutic Class**

Overview/Summary: The glucagon-like peptide-1 (GLP-1) receptor agonists, or incretin mimetics, are one of two incretin-based therapies currently available for the management of type 2 diabetes. Specifically, albiglutide (Tanzeum®), dulaglutide (Trulicity®), exenatide (Bydureon®, Byetta®), and liraglutide (Victoza<sup>®</sup>) are Food and Drug Administration-approved as an adjunct therapy to diet and exercise to improve glycemic control in adults with type 2 diabetes. 1-5 This medication class was developed to mimic the effects of endogenous GLP-1, a hormone that maintains glucose homeostasis through several different mechanisms. The incretin mimetics work by stimulating insulin secretion, inhibiting glucagon secretion, improving  $\beta$  cell responsiveness to glucose, delaying gastric emptying, and enhancing satiety. In addition, these agents increase insulin secretion from pancreatic β cells in the presence of elevated glucose concentrations. Therefore, due to the glucose-dependent manner in which the incretin mimetics work, the medication class is associated with a low risk of hypoglycemia compared to other antidiabetic agents. The incretin mimetics are most commonly associated with gastrointestinal-related adverse events and all agents are associated with the risk of developing pancreatitis. Only albiglutide, dulaglutide, exenatide extended-release, and liraglutide have boxed warnings regarding the risk of thyroid C-cell tumors. The incretin mimetics are available as subcutaneous injections. Albiglutide, dulaglutide and exenatide ER is administered once-weekly (independent of meals), exenatide IR is administered twice-daily (60 minutes before meals) and liraglutide is administered once-daily (independent of meals). 1-5 There are currently no generic increting mimetics available.

Table 1. Current Medications Available in Therapeutic Class<sup>1-4</sup>

	Medications Available in Therapeutic C	วเ <b>ด</b> ออ	
Generic (Trade Name)	Food and Drug Administration Approved Indications*	Dosage Form/Strength	Generic Availability
Albiglutide (Tanzeum <sup>®</sup> )	Adjunct to diet and exercise to improve glycemic control in adults with type 2 diabetes mellitus	Pre-filled pen powder (solution) for Injection: 30 mg 50 mg	-
Dulaglutide (Trulicity <sup>®</sup> )	Adjunct to diet and exercise to improve glycemic control in adults with type 2 diabetes mellitus	Solution for injection (pen or syringe): 0.75 mg/0.5 mL 1.5 mg/0.5 mL	-
Exenatide (Bydureon <sup>®</sup> , Byetta <sup>®</sup> )	Adjunct to diet and exercise to improve glycemic control in adults with type 2 diabetes mellitus	Extended-release powder (suspension) for injection (Bydureon®; pen or dual chamber pen): 2 mg  Solution for injection (Byetta®; pen): 250 µg/mL	-
Liraglutide (Victoza <sup>®</sup> )	Adjunct to diet and exercise to improve glycemic control in adults with type 2 diabetes mellitus	Solution for Injection (pen): 6 mg/mL	-

<sup>\*</sup> Consider reducing the dosage of concomitantly administered insulin secretagogues (e.g., sulfonylureas) and/or insulin to reduce the risk of hypoglycemia.





- In general, the incretin mimetics have been evaluated in clinical trials as add-on therapy to treatment regimens of established antidiabetic agents. Data consistently demonstrate that incretin mimetics are associated with positive effects on glycosylated hemoglobin (HbA<sub>1c</sub>), fasting plasma glucose (FPG), post-prandial glucose (PPG), and body weight. In addition, glycemic goals were consistently achieved when an incretin mimetic was added to existing treatment regimens.<sup>7-59</sup>
- When compared to other antidiabetic agents (metformin, sulfonylureas, thiazolidinediones, dipeptidyl peptidase-4 inhibitors, insulin therapy), efficacy data are not consistent, with the incretin mimetics achieving superiority or comparable benefits in glycemic outcomes. However, in general, all incretin-based therapies, including the incretin mimetics, consistently demonstrate a beneficial effect on body weight compared to other antidiabetic agents.
- Safety and efficacy of dulaglutide has been evaluated in an extensive clinical trials program including monotherapy trials, add-on therapy to metformin, metformin and sulfonylurea, pioglitazone and insulin (with or without metformin).
  - The 52-week double-blind AWARD-3 study of patients inadequately treated with diet and exercise, or with diet and exercise and one anti-diabetic agent used at submaximal dose (N=807). At week 26, noninferiority in reduction of hemoglobin A1c (HbA<sub>1c</sub>) was demonstrated between dulaglutide and metformin for both the 0.75 mg weekly and 1.5 mg weekly doses (-0.7% and -0.8% vs. -0.6%, respectively).<sup>7</sup>
  - o AWARD-1 was a 52-week placebo-controlled study that evaluated dulaglutide safety and efficacy as an add-on to maximally tolerated doses of metformin (≥1500 mg per day) and pioglitazone (up to 45 mg per day) (N=976). At 26 weeks, treatment with dulaglutide 0.75 mg and 1.5 mg once weekly resulted in a statistically significant reduction in HbA<sub>1c</sub> compared to placebo (-0.8% and -1.1 placebo corrected difference, respectively; P<0.001 for both comparisons) and compared to exenatide (-0.3% and -0.5 exenatide-corrected difference, respectively; P<0.001 for both comparisons).
- Albiglutide was compared in a non-inferiority trial with liraglutide. Albiglutide effectively reduced HbA<sub>1c</sub>; however, based upon the prespecified non-inferiority parameters, the criteria for non-inferiority of albiglutide were not met. The HbA<sub>1c</sub> treatment goal of <7.0% was achieved by 42% of albiglutide-treated patients and 52% of liraglutide-treated patients (P=0.0023), while the goal of HbA<sub>1c</sub> lower than 6.5% was achieved by 20% of albiglutide-treated patients and 28% of liraglutide-treated patients (P=0.0009).<sup>11</sup>
- Few head-to-head clinical trials within the class have been conducted. Compared to exenatide, exenatide extended-release significantly decreased HbA<sub>1c</sub>, and achieved similar decreases in body weight.<sup>26, 32</sup> In a single trial, liraglutide significantly decreased HbA<sub>1c</sub> compared to exenatide. Furthermore, liraglutide significantly decreased FPG while exenatide significantly decreased PPG.<sup>40</sup>
- In a 26-week open-label trial, there was a significantly greater reduction from baseline in HbA<sub>1c</sub> at 26 weeks for patients treated with liraglutide compared to exenatide extended-release (-0.21%; 95% confidence interval [CI], -0.08 to -0.33). In addition, significantly more patients receiving liraglutide achieved an HbA<sub>1c</sub> <7.0% compared to patients treated with exenatide extended-release (60 vs 53%; P=0.0011). Reductions in bodyweight also favored treatment with liraglutide (-0.90 kg; 95% CI, -0.39 to -1.40).</p>

- · According to Current Clinical Guidelines:
  - Type 2 diabetes: <sup>52-5</sup>
    - Metformin remains the cornerstone to most antidiabetic treatment regimens.
    - **§** Patients with high glycosylated hemoglobin will most likely require combination or triple therapy in order to achieve glycemic goals.
    - The incretin mimetics are recommended as a potential second-line treatment option to be added to or used in combination with metformin in patients not achieving glycemic goals.





- A lower rate of hypoglycemia, established efficacy and safety profile when used in combination with metformin, demonstrated effectiveness in reducing post-prandial glucose, and the potential for weight loss are noted as advantages associated with the incretin mimetics compared to other classes of antidiabetic agents. <sup>52-57</sup>
  - No one incretin mimetic is recommended or preferred over another. 52-57
- Other Key Facts:
  - Albiglutide, dulaglutide and exenatide ER is administered once-weekly (independent of meals).<sup>1-3</sup>
  - Exenatide IR is administered twice-daily (60 minutes before meals).<sup>4</sup>
  - Liraglutide is administered once-daily (independent of meals).
  - No generic incretin mimetics are available.

- Tanzeum<sup>®</sup> [package insert]. Research Triangle (NC): GlaxoSmithKline, LLC; 2014 Jun.
- 2. Trulicity® [package insert]. Indianapolis (IN): Eli Lilly and Company; 2014 Oct.
- 3. Bydureon® [package insert]. San Diego (CA): Amylin Pharmaceuticals, Inc.; 2014 Oct.
- 4. Byetta® [package insert]. San Diego (CA): Amylin Pharmaceuticals, Inc.; 2014 Aug.
- 5. Victoza [package insert]. Princeton (NJ): Novo Nordisk Inc.; 2013 Apr.
- Bagger Jİ, Knop FK, Lund A, Vestergaard H, Holst JJ, Vilsbøll T. Impaired regulation of the incretin effect in patients with type 2 diabetes. J Clin Endocrinol Metab. 2011 Mar;96(3):737-45.
- Umpierrez G, Tofé Povedano S, Pérez Manghi F, Shurzinske L, Pechtner V. Efficacy and safety of dulaglutide monotherapy versus metformin in type 2 diabetes in a randomized controlled trial (AWARD-3). Diabetes Care. 2014 Aug;37(8):2168-76. doi: 10.2337/dc13-2759.
- 8. Nauck M, Weinstock RS, Umpierrez GE, Guerci B, Skrivanek Z, Milicevic Z. Efficacy and safety of dulaglutide versus sitagliptin after 52 weeks in type 2 diabetes in a randomized controlled trial (AWARD-5). Diabetes Care. 2014 Aug;37(8):2149-58. doi: 10.2337/dc13-2761.
- 9. Dungan KM, Povedano ST, Forst T, González JG, Atisso C, Sealls W et al. Once-weekly dulaglutide versus once-daily liraglutide in metformin-treated patients with type 2 diabetes (AWARD-6): a randomized, open-label, phase 3, non-inferiority trial. Lancet. 2014 Oct 11:384(9951):1349-57. doi: 10.1016/S0140-6736(14)60976-4.
- Wysham C, Blevins T, Arakaki R, Colon G, Garcia P, Atisso C et al. Efficacy and safety of dulaglutide added onto pioglitazone and metformin versus exenatide in type 2 diabetes in a randomized controlled trial (AWARD-1). Diabetes Care. 2014 Aug;37(8):2159-67. doi: 10.2337/dc13-2760.
- 11. Pratley RE, Nauck MA, Barnett AH, Feinglos MN, Ovalle F, Harman-Boehm I, et al. Once weekly albiglutide vs once-daily liraglutide in patients with type 2 diabetes inadequately controlled on oral drugs (HARMONY 7): a randomized, open-label, multicentre, non-inferiority phase 3 study. Lancet Diabetes Endocrinol. 2014 Apr(4):289-97.
- 12. Moretto TJ, Milton DR, Ridge TD, Macconell LA, Okerson T, Wolka AM, et al. Efficacy and tolerability of exenatide monotherapy over 24 weeks in antidiabetic drug-naïve patients with type 2 diabetes: a randomized, double-blind, placebo-controlled, parallel-group study. Clin Ther. 2008;30(8):1448-60.
- 13. DeFronzo RA, Ratner RE, Han J, Kim DD, Fineman MS, Baron AD. Effects of exenatide (exendin-4) on glycemic control and weight over 30 weeks in metformin-treated patients with type 2 diabetes. Diabetes Care. 2005 May;28(5):1092-100.
- 14. Ratner RE, Maggs D, Nielson LL, Stonehouse AH, Poon T, Zhang B, et al. Long-term effects of exenatide therapy over 82 weeks on glycemic control and weight in over-weight metformin-treated patients with type 2 diabetes mellitus. Diabetes Obes Metab. 2006 Jul;8(4):419-28.
- Kendall DM, Riddle MC, Rosenstock J, Zhuang D, Kim DD, Fineman MS, et al. Effects of exenatide (exendin-4) on glycemic control over 30 weeks in patients with type 2 diabetes treated with metformin and a sulfonylurea. Diabetes Care. 2005 May;28(5):1083-91.
- Buse JB, Henry RR, Han J, Kim DD, Fineman MS, Baron AD. Exenatide-113 Clinical Study Group. Effects of exenatide (exendin-4) on glycemic control over 30 weeks in sulfonylurea-treated patients with type 2 diabetes. Diabetes Care. 2004 Nov;27(11):2628-35.
- 17. Riddle MC, Henry RR, Poon TH, Zhang B, Mac SM, Holcombe JH, et al. Exenatide elicits sustained glycemic control and progressive reduction of body weight in patients with type 2 diabetes inadequately controlled by sulfonylureas with or without metformin. Diabetes Metab Res Rev. 2006 Nov-Dec;22:483-91.
- 18. Blonde L, Klein EJ, Han J, Zhang B, Mac SM, Poon TH, et al. Interim analysis of the effects of exenatide treatment on A1C, weight, and cardiovascular risk factors over 82 weeks in 314 overweight patients with type 2 diabetes. Diabetes Obes Metab. 2006 Jul;8(4):436-47.
- 19. Buse JB, Klonoff DC, Nielsen LL, Guan X, Bowlus CL, Holcombe JH, et al. Metabolic effects of two years of exenatide treatment on diabetes, obesity, and hepatic biomarkers in patients with type 2 diabetes: an interim analysis of data from the open-label, uncontrolled extension of three double-blind, placebo-controlled trials. Clin Ther. 2007;29(1):139-53.
- Klonoff DC, Buse JB, Nielsen LL, Guan X, Bowlus CL, Holcombe JH, et al. Exenatide effects on diabetes, obesity, cardiovascular risk factors and hepatic biomarkers in patients with type 2 diabetes treated for at least three years. Curr Med Res Opin. 2008 Jan;24(1):275-86.





- 21. Viswanathan P, Chaudhuri A, Bhatia R, Al-Atrash F, Mohanty P, Dandona P. Exenatide therapy in obese patients with type 2 diabetes mellitus treated with insulin. Endocr Pract. 2007;13:444-50.
- 22. Zinman B, Hoogwerf BJ, Duran Garcia S, Milton DR, Giaconia JM, Kim DD, et al. The effect of adding exenatide to a thiazolidinedione in suboptimally controlled type 2 diabetes. Ann Intern Med. 2007;146:477-85.
- 23. Buse JB, Bergenstal RM, Glass LC, Heilmann CR, Lewis MS, Kwan AY, et al. Use of twice-daily exenatide in basal insulintreated patients with type 2 diabetes: a randomized, controlled trial. Ann Intern Med. 2011 Jan 18;154(2):103-12.
- Rosenstock J, Shenouda SK, Bergenstal RM, Buse JB, Glass LC, Heilmann CR, et al. Baseline factors associated with glycemic control and weight loss when exenatide twice daily is added to optimized insulin glargine in patients with type 2 diabetes. Diabetes Care. 2012;35:955-8.
- 25. Okerson T, Yan P, Stonehouse A, Brodows R. Effects of exenatide on systolic blood pressure in subjects with type 2 diabetes. Am J Hypertens. 2010;23:334-9.
- 26. Drucker D, Buse JB, Taylor K, Kendall DM, Trautmann M, Zhuang D, et al. Exenatide once weekly vs twice daily for the treatment of type 2 diabetes: a randomized, open-label, non-inferiority study. Lancet. 2008;372:1240-50.
- 27. Buse JB, Drucker DJ, Taylor KL, Kim T, Walsh B, Hu H, et al. DURATION-1: exenatide once weekly produces sustained glycemic control and weight loss over 52 weeks. Diabetes Care. 2010;33:1255-61.
- 28. Bergenstal RM, Wysham C, MacConell L, Malloy J, Walsh B, Yan P, et al. Efficacy and safety of exenatide once weekly vs sitagliptin or pioglitazone as an adjunct to metformin for treatment of type 2 diabetes (DURATION-2): a randomized trial. Lancet. 2010;376:431-9.
- 29. Wysham C, Bergenstal R, Malloy J, Yan P, Walsh B, Malone J, et al. DURATION-2: efficacy and safety of switching from maximum daily sitagliptin or pioglitazone to once-weekly exenatide. Diabet Met. 2011;28:705-14.
- 30. Diamant M, Van Gaal L, Stranks S, Northrup J, Cao D, Taylor K, et al. Once weekly exenatide compared to insulin glargine titrated to target in patients with type 2 diabetes (DURATION-3): an open-label randomized trial. Lancet. 2010;375:2234-43.
- 31. Diamant M, Van Gaal L, Stranks S, Guerci B, MacConell L, Haber H, et al. Safety and efficacy of once-weekly exenatide compared to insulin glargine titrated to target in patients with type 2 diabetes over 84 weeks. Diabetes Care. 2012;35:683-9.
- 32. Russell-Jones D, Cuddihy RM, Hanefeld M, Kumar A, Gonzolez JG, Chan M, et al. Efficacy and safety of exenatide once weekly vs metformin, pioglitazone, and sitagliptin used as monotherapy in drug-naive patients with type 2 diabetes (DURATION-4). Diabetes Care. 2012;35:252-8.
- 33. Blevins T, Pullman J, Malloy J, Yan P, Taylor K, Schulteis C, et al. DURATION-5: exenatide once weekly resulted in greater improvements in glycemic control compared to exenatide twice daily in patients with type 2 diabetes. J Clin Endocrinol Metab. 2011;96:1301-10.
- 34. Buse JB, Nauck M, Forst T, Sheu WH, Shenouda SK, Heilmann CR, et al. Exenatide once weekly vs liraglutide once daily in patients with type 2 diabetes (DURATION-6): a randomised, open-label study. Lancet. 2013 Jan 12;381(9861):117-24.
- 35. Marre M, Shaw J, Brandle M, Bebakar WMW, Kamaruddin NA, Strand J, et al. Liraglutide, a once-daily human GLP-1 analogue, added to a sulphonylurea over 26 weeks produces greater improvements in glycemic and weight control compared to adding rosiglitazone or placebo in subjects with Type 2 diabetes (LEAD-1 SU). Diabet Med. 2009;26:268-78.
- 36. Nauck M, Frid A, Hermansen K, Shah NS, Tankova T, Mitha IS, et al. Efficacy and safety comparison of liraglutide glimepiride, and placebo, all in combination with metformin, in type 2 diabetes. Diabetes Care. 2009;32:84-90.
- 37. Garber A, Henry R, Ratner R, Garcia-Hernandez PA, Rodriguez-Pattzi H, et al. Liraglutide vs glimepiride monotherapy for type 2 diabetes (LEAD-3 Mono): a randomized, 52-weeks, phase III, double-blind, parallel-treatment trial. Lancet. 2009;373:473-81.
- 38. Garber A, Henry RR, Ratner R, Hale P, Chang CT, Bode B, et al. Liraglutide, a once-daily human glucagon-like peptide 1 analogue, provides sustained improvements in glycemic control and weight for two years as monotherapy compared to glimepiride in patients with type 2 diabetes. Diabetes Obes Metab. 2011 Apr;13(4):348-56.
- 39. Bode BW, Testa MA, Magwire M, Hale PM, Hammer M, Blonde L, et al. Patient-reported outcomes following treatment with the human GLP-1 analogue liraglutide or glimepiride in monotherapy: results from a randomized controlled trial in patients with type 2 diabetes. Diabetes Obes Metab. 2010;12:604-12.
- 40. Zinman B, Gerich J, Buse JB, Lewin A, Schwartz S, Raskin P, et al. Efficacy and safety of the human glucagon-like peptide-1 analog liraglutide in combination with metformin and thiazolidinedione in patients with type 2 diabetes (LEAD-4 Met+TZD). Diabetes Care. 2009 Jul;32(7):1224-30.
- 41. Russell-Jones D, Vaag A, Schmitz O, Sethi BK, Lalic N, Antic S, et al. Liraglutide vs insulin glargine and placebo in combination with metformin and sulfonylurea therapy in type 2 diabetes mellitus (LEAD-5 met+SU): a randomized controlled trial. Diabetologia. 2009;52:2046-55.
- Buse JB, Rosenstock J, Sesti G, Schmidt WE, Montanya E, Brett JH, et al. Liraglutide once a day vs exenatide twice a day for type 2 diabetes: a 26-week randomized, parallel-group, multinational, open-label trial (LEAD-6). Lancet. 2009;374:39-47.
   Buse JB, Sesti G, Schmidt WE, Montanya E, Chang CT, Xu Y, et al. Switching to once-daily liraglutide from twice-daily
- 43. Buse JB, Sesti G, Schmidt WE, Montanya E, Chang CT, Xu Y, et al. Switching to once-daily liraglutide from twice-daily exenatide further improves glycemic control in patients with type 2 diabetes using oral agents. Diabetes Care. 2010;33:1,300-3.
- 44. Kaku K, Rasmussen MF, Clauson P, Seino Y. İmproved glycemic control with minimal hypoglycemia and no weight change with the once-daily human glucagon-like peptide-1 analogue liraglutide as add-on to sulphonylurea in Japanese patients with type 2 patients. Diabetes Obes Metab. 2010;12:341-7.
- 45. Pinelli NR, Cha R, Brown MB, Jaber LA. Addition of thiazolidinedione or exenatide to oral agents in type 2 diabetes: a meta-analysis. Ann Pharmacother. 2008;42(11):1541-51.
- 46. Fakhoury WKH, LeReun C, Wright D. A meta-analysis of placebo-controlled clinical trials assessing the efficacy and safety of incretin-based medications in patients with type 2 diabetes. Pharmacology. 2010;86(1):44-57.
- 47. Monami M, Cremasco F, Lamanna C, Colombi C, Desideri CM, Iacomelli I, et al. Glucagon-like peptide-1 receptor agonists and cardiovascular events: a meta-analysis of randomized clinical trials. Exp Diabetes Res. 2011;2011:215764.
- 48. Amori RE, Lau J, Pittas AG. Efficacy and safety of incretin therapy in type 2 diabetes. JAMA. 2007;298(2):194-206.
- 49. Pinelli NR, Hurren KM. Efficacy and safety of long-acting glucagon-like peptide-1 receptor agonists compared to exenatide twice daily and sitagliptin in type 2 diabetes mellitus: a systematic review and meta-analysis. Ann Pharmacother. 2011;45:850-60.





- 50. Shyangdan DS, Royle P, Clar C, Sharma P, Waugh N, Snaith A. Glucagon-like peptide analogues for type 2 diabetes mellitus. Cochrane Database of Systematic Reviews 2011, Issue 10. Art. No.: CD006423. DOI: 10.1002/14651858.CD006423.pub2.
- 51. Monami M, Lamanna C, Marchionni N, Mannucci E. Comparison of different drugs as add-on treatments to metformin in type 2 diabetes: a meta-analysis. Diabetes Res Clin Pract. 2008 Feb;79(2):196-203.
- 52. American Diabetes Association. Standards of medical care in diabetes-2014. Diabetes Care. 2014 Jan;37(Suppl 1):S14-80.
- 53. Inzucchi SE, Bergenstal RM, Buse JB, Diamant M, Ferrannini E, Nauck M, et al. Management of hyperglycemia in type 2 diabetes: a patient-centered approach. Position statement of the American Diabetes Association (ADA) and the European Association for the Study of Diabetes (EASD). Diabetes Care. 2012 Jun;35(6):1364-79.
- 54. Qaseem A, Humphrey LL, Sweet DE, Starkey M, Shekelle P; Clinical Guidelines Committee of the American College of Physicians. Oral pharmacologic treatment of type 2 diabetes mellitus: a clinical practice guideline from the American College of Physicians. Ann Intern Med. 2012;156:218-31.
- 55. Handelsman Y, Mechanick JI, Blonde L, Grunberger G, Bloomgarden ZT, Bray GA, et al. American Association of Clinical Endocrinologists Medical Guidelines for clinical practice for developing a diabetes mellitus comprehensive care plan: executive summary. Endocr Pract. 2011;17:287-302.
- 56. Garber AJ, Abrahamson MJ, Barzilay JI, Blonde L, Bloomgarden ZT, Bush MA et al. American Association of Clinical Endocrinologists Comprehensive Diabetes Management Algorithm 2013. Endocr Pract. 2013;19(2):327-36.
- 57. Rodbard HW, Blonde L, Braithwaite SS, Brett EM, Cobin RH, Handelsman Y, et al. American Association of Clinical Endocrinologists medical guidelines for clinical practice for the management of diabetes mellitus. Endocr Pract. 2007 May-Jun;13(Suppl 1):S1-68.
- 58. Micromedex® Healthcare Series [database on the Internet]. Greenwood Village (CO): Thomson Reuters (Healthcare) Inc.; Updated periodically [cited 2014 Dec 10]. Available from: http://www.thomsonhc.com/.
- 59. Drug Facts and Comparisons 4.0 [database on the Internet]. St. Louis: Wolters Kluwer Health, Inc.; 2010 [cited 2014 Dec 10]. Available from: http://online.factsandcomparisons.com.





# Therapeutic Class Overview Sodium-glucose co-transporter 2 (SGLT2) Inhibitors

## **Therapeutic Class**

Overview/Summary: Sodium-glucose co-transporter 2 (SGLT2) inhibitors are a class of oral antidiabetic agents approved by the Food and Drug Association (FDA) as an adjunct to diet and exercise to improve glycemic control in adults with type 2 diabetes. 1-7 The kidneys play a pivotal role in controlling plasma glucose concentration; reabsorbing nearly all plasma glucose in the proximal tubules and preventing glucose excretion in patients with normal glucose-tolerance. Approximately 90% of the filtered renal glucose is done in the early convoluted segment of the proximal tubule and is facilitated by the SGLT2 transporter. The remaining 10% of filtered glucose is reabsorbed in the distal straight segment of the proximal tube by the SGLT1 transporter. In diabetic patients, the SGLT transporter system is often overwhelmed and unable to reabsorb all filtered plasma glucose due to hyperglycemic conditions. Once this threshold capacity is reached and surpassed, excess glucose that is not reabsorbed is excreted into the urine. In addition, a chronic elevated plasma glucose concentration provides the stimulus that ultimately leads to increased SGLT2 expression by the renal proximal tubular cells, resulting in an undesirable increase in renal capacity and threshold to reabsorb filtered glucose in both type 1 and type 2 diabetic patients. 1,2 SGLT2 inhibitors improve glycemic control by producing glucosuria. This is accomplished by inhibiting SGLT2 and increasing urinary glucose excretion. The net effect is an increase excretion of glucose from the body and normalizing plasma glucose levels. At this time, it is unknown if this mechanism of action serves to reduce the kidney's threshold capacity to reabsorb glucose, thus causing glucose excretion at lower plasma concentrations, or if the mechanism of action serves to prevent reabsorption of glucose load at all plasma glucose concentrations. SGLT2 inhibitors also have beneficial nonglycemic effects, such as weight loss observed during clinical trials and small decreases in systolic and diastolic blood pressure.1,

Table 1. Current Medications Available in Therapeutic Class<sup>3-8</sup>

Generic	Food and Drug Administration Approved	Dosage	Generic
(Trade Name)	Indications	Form/Strength	Availability
Single Agent Pro			
Canagliflozin	Adjunct to diet and exercise to improve glycemic	Tablet:	
(Invokana®)	control in adults with type 2 diabetes	100 mg	-
		300 mg	
Dapagliflozin	Adjunct to diet and exercise to improve glycemic	Tablet:	
(Farxiga <sup>®</sup> )	control in adults with type 2 diabetes	5 mg	-
		10 mg	
Empagliflozin	Adjunct to diet and exercise to improve glycemic	Tablet:	
(Jardiance®)	control in adults with type 2 diabetes	10 mg	-
		25 mg	
Combination Pro	ducts		
Canagliflozin/	Adjunct to diet and exercise to improve glycemic	Tablet:	
metformin	control in adults with type 2 diabetes*	50/500 mg	
(Invokamet <sup>®</sup> )		50/1,000 mg	-
		150/500 mg	
		150/1,000 mg	
Dapagliflozin/	Adjunct to diet and exercise to improve glycemic	Tablet:	
metformin ER	control in adults with type 2 diabetes <sup>†</sup>	5/500 mg	
(Xigduo XR®)		5/1000 mg	-
		10/500 mg	
		10/1000 mg	
Empagliflozin/	Adjunct to diet and exercise to improve glycemic		
linagliptin	control in adults with type 2 diabetes <sup>‡</sup>		
(Glyxambi <sup>®</sup> )			
ER=extended-release		·	





\*For patients who are not adequately controlled on a regimen containing metformin or canagliflozin or in patients already being treated with both canagliflozin and metformin.

†When treatment with both dapagliflozin and metformin is appropriate.

‡When treatment with both empagliflozin and linagliptin is appropriate.

#### **Evidence-based Medicine**

- Each agent has been studied as monotherapy and dual and triple therapy compared to placebo and active controls and combinations of placebo and active controls.
- As monotherapy, patients randomized to canagliflozin 100 or 300 mg daily compared to patients randomized to placebo had a statistically significant improvement in HbA<sub>1c</sub>. Both doses also resulted in a greater proportion of patients achieving an HbA<sub>1c</sub> <7.0%, significant reductions in FPG and post prandial glucose (PPG), and in percent body weight reduction compared to placebo. There were also small decreases from baseline in systolic blood pressure relative to placebo (P values not reported).<sup>9</sup>
- As monotherapy in treatment-naïve patients, dapagliflozin was evaluated in two placebo-controlled trials. The first trial included 274 patients randomized to treatment with 2.5, 5 and 10 mg or placebo. At week 24, treatment with dapagliflozin 5 and 10 mg resulted in significant improvements in HbA<sub>1c</sub> compared to placebo (-0.6, -0.8, -0.9 vs -0.2%, respectively; P<0.05 for 5 and 10 mg comparisons). Change in FPG (-24.1 and -28.8 vs -4.1 mg/dL, respectively) from baseline was also significantly greater in the 5 and 10 mg groups compared to placebo (P<0.05 for both comparisons). <sup>11</sup>
- There have been no clinical efficacy studies conducted with Xigduo XR® (dapagliflozin/metformin) combination tablets. FDA-approval of dapagliflozin/metformin ER was based on previous studies conducted with the bioequivalent single-entity agents. Combination therapy with metformin extended-release in patients who were treatment-naïve led to significantly greater reductions in HbA<sub>1c</sub> compared to either monotherapy (dapagliflozin or metformin) in the first study (-2.0 vs -1.2 and -1.4%, respectively; P<0.0001) and second study (-2.0 vs -1.5 and -1.4%, respectively; P<0.0001). In the second study, treatment with 10 mg strength (as monotherapy) was also non-inferior to metformin (as monotherapy) for reduction of HbA<sub>1c</sub>. <sup>13</sup>
- The safety and efficacy of empagliflozin monotherapy was evaluated in a double-blind, placebo-controlled study of patients with type 2 DM (N=986). At week 24, empagliflozin 10 mg or 25 mg daily provided statistically significant reductions in HbA<sub>1c</sub> (-0.7% and -0.8% vs. 0.1%, respectively; P<0.0001 for both comparisons), FPG (-19 mg/dL and -25 mg/dL vs. 12 mg/dL, respectively; P values not reported) and body weight (-2.8 kg and -3.2 kg vs. -0.4 kg, respectively; P values not reported) compared with placebo.<sup>14</sup>
- Similar results were observed when comparing sodium glucose co-transport 2 agents in combination for the treatment of diabetes mellitus. 16-30
- The safety and efficacy of empagliflozin added to linagliptin was evaluated in a 52 week double-blind, active-control, randomized trial. Change from baseline in HbA<sub>1c</sub> at week 24 was significantly improved in the combination groups compared with the individual component groups (P<0.001).<sup>31</sup> When started as initial therapy, empagliflozin/linagliptin reduced HbA<sub>1c</sub> from baseline significantly greater when compared with individual linagliptin and empagliflozin 10 mg. Empagliflozin 25 mg/linagliptin 5 mg, however, did not show a statistically significant difference compared with empagliflozin alone (P=0.179).<sup>32</sup>

- According to Current Clinical Guidelines:<sup>33-38</sup>
  - Metformin remains the cornerstone of most antidiabetic treatment regimens.
  - Patients with high glycosylated hemoglobin (HbA<sub>1c</sub>) will likely require combination or triple therapy in order to achieve glycemic goals.
    - § Uniform recommendations on the best agent to be combined with metformin cannot be made; therefore, advantages and disadvantages of specific antidiabetic agents for each patient should be considered.
    - The role of sodium-glucose co-transporter 2 (SGLT2) inhibitors are addressed in only one treatment guideline and are recommended as a potential second-line treatment option to be added in combination with metformin in patients not achieving glycemic goals.<sup>37</sup>





- Other Key Facts:
  - Canagliflozin is formulated with metformin in a single tablet (Invokamet<sup>®</sup>). Empagliflozin is formulated with linagliptin in a single tablet (Glyxambi®). Dapagliflozin is formulated with metformin as a single extended-release tablet (Xigduo XR®).6-
  - All products are dosed once daily, with the exception of canagliflozin/metformin, which is dosed twice dialy.3-8
  - Other effects observed in trials include weight loss and small decreases in systolic and diastolic blood pressure.
  - Common adverse side effects associated with SGLT2 inhibitor use included increased incidence of female genital mycotic infections, urinary tract infection, and increased urination.

- Abdul-Ghani MA, Norton L, DeFronzo RA. Efficacy and safety of SGLT2 inhibitors in the treatment of type 2 diabetes mellitus. Curr Diab Rep. 2012 Jun;12(3):230-8.
- Abdul-Ghani MA, Norton L, Defronzo RA. Role of sodium-glucose cotransporter 2 (SGLT 2) inhibitors in the treatment of type 2 diabetes. Endocr Rev. 2011Aug;32(4):515-31.
- Invokana® [package insert]. Titusville (NJ): Janssen Pharmaceuticals, Inc.; 2014 May.
- Farxiga® [package insert]. Princeton (NJ): Bristol Myers-Squibb Company; 2015 Mar.
- Jardiance package insert]. Ridgefield (CT): Boehringer Ingelheim Pharmaceuticals, Inc.; 2014 Aug. Invokamet package insert]. Titusville (NJ): Janssen Pharmaceuticals, Inc.; 2015 Mar. Xigduo XR® [package insert]. Wilmingtong (DE): AstraZeneca Pharmaceuticals LP; 2014 Oct.

- Glyzambi<sup>®</sup> [package insert]. Ridgefield (CT): Boehringer Ingelheim Pharmaceuticals, Inc.; 2015 Jan.
- Stenlof K, Cefalu WT, Kim KA, et al. Efficacy and safety of canagliflozin monotherapy in subjects with type 2 diabetes mellitus inadequately controlled with diet and exercise. Diabetes Obes Metab. Published online January 24, 2013. doi: 10.1111/dom.12054.
- 10. Bode B, Stenlof K, Sullivan D, et al. Efficacy and safety of canagliflozin, a sodium glucose cotransporter 2 inhibitor, in older subjects with type 2 diabetes mellitus: a randomized trial. Hosp Pract. Published online before print April 18, 2013. DOI: 10.3810/hp.2013.04.1020.
- 11. Ferranini E, Ramos SJ, Salsali AM, Tang W, List JF. Dapagliflozin monotherapy in type 2 diabetic patients with inadequate glycemic control by diet and exercise. Diabetes Care. 2010;33(10):2217-24.
- 12. Bailey CJ, Iqbal N, T'Joen C, List JF. Dapagliflozin monotherapy in drug-naive patients with diabetes: a randomized-controlled trial of low-dose range. Diabetes Obes Metab. Oct 2012;14(10):951-9.
- 13. Henry RR, Murray AV, Marmolejo MH, Hennicken D, Ptaszynska A, List JF. Dapagliflozin, metformin XR, or both: initial pharmacotherapy for type 2 diabetes, a randomized controlled trial. Int J Clin Pract. May 2012;66(5):446-56.
- 14. Roden M, Weng J, Eilbracht J, Delafont B, Kim G, Woerle HJ et al. Empagliflozin monotherapy with sitagliptin as an active comparator in patients with type 2 diabetes: a randomised, double-blind, placebo-controlled, phase 3 trial. Lancet Diabetes Endocrinol. 2013 Nov;1(3):208-19.
- 15. Barnett AH, Mithal A, Manassie J, Jones R, Rattunde H, Woerle HJ et al. Efficacy and safety of empagliflozin added to existing antidiabetes treatment in patients with type 2 diabetes and chronic kidney disease: a randomised, double-blind, placebocontrolled trial. Lancet Diabetes Endocrinol. 2014 May;2(5):369-84. doi: 10.1016/S2213-8587(13)70208-0.
- 16. Rosenstock J, Aggarwal N, Polidori D, Zhao Y, Arbit D, Usiskin K, et al. DIA 2001 Study Group. Dose-ranging effects of canagliflozin, a sodium-glucose cotransporter 2 inhibitor, as add-on to metformin in subjects with type 2 diabetes. Diabetes Care. 2012 Jun;35(6):1232-8.
- 17. Nauck, MA, Del Prato S, Meier JJ. Dapagliflozin vs glipizide as add-on therapy in patients with type 2 diabetes who have inadequate glycemic control with metformin: a randomized, 52-week, double-blind, active-controlled noninferiority trial. Diabetes Care. 2011;34(9):2015-22.
- Bailey CJ, Gross JL, Pieters A, Bastien A, List JF. Effect of dapagliflozin in patients with type 2 diabetes who have inadequate glycemic control with metformin: a randomized, double-blind, placebo-controlled trial. Lancet. 2010;375:2223-33.
- 19. Bailey CJ, Gross JL, Hennicken D, Igbal N, Mansfield TA, List FJ. Dapagliflozin add-on to metformin in type 2 diabetes inadequately controlled with metformin: a randomized, double-blind, placebo-controlled 102-week trial. BMC Medicine.
- 20. Bolinder J, Ljunggren O, Kullberg J, Johansson L, Wilding J, Langkilde AM, et al. Effects of dapagliflozin on body weight, total fat mass and regional adipose tissue distribution in patients with type 2 diabetes mellitus with inadequate glycemic control on metformin. J Clin Endocrinol Metab. 2012 March;97(3):1020-31.
- 21. Strojek K, Yoon KH, Elze m, Langkilde AM, Parikh S. Effect of dapagliflozin in patients with type 2 diabetes who have inadequate glycemic control with glimepiride: a randomized, 24-week, double-blind, placebo-controlled trial. Diabetes Obes Metab. 2011;13:928-38
- 22. Rosenstock J, Vico M, Wei L, Salsali A, List JF. Effects of dapaqliflozin, an SGLT2 inhibitor, on HbA1c, body weight, and hypoglycemia risk in patients with type 2 diabetes inadequately controlled on pioglitazone monotherapy. Diabetes Care.
- 23. Häring HU, Merker L, Seewaldt-Becker E, Weimer M, Meinicke T, Broedl UC et al. Empagliflozin as add-on to metformin in patients with type 2 diabetes: a 24-week, randomized, double-blind, placebo-controlled trial. Diabetes Care. 2014 Jun;37(6):1650-9. doi: 10.2337/dc13-2105.
- 24. Ridderstråle M. Andersen KR. Zeller C. Kim G. Woerle HJ. Broedl UC et al. Comparison of empagliflozin and glimepiride as add-on to metformin in patients with type 2 diabetes: a 104-week randomised, active-controlled, double-blind, phase 3 trial. Lancet Diabetes Endocrinol. 2014 Sep;2(9):691-700. doi: 10.1016/S2213-8587(14)70120-2.





- 25. Schernthaner G, Gross JL, Rosenstock J, et al. Canagliflozin compared to sitagliptin for patients with type 2 diabetes who do not have adequate glycemic control with metformin plus sulfonylurea [published online ahead of print April 5, 2013]. Diabetes Care. http://dx.doi.org/10.2337/dc12-2491 and online supplement available at: http://care.diabetesjournals.org/content/suppl/2013/04/03/dc122491.DC1/DC122491SupplementaryData.pdf.
- 26. Jabbour A, Hardy E, Sugg J, Parikh S. Dapagliflozin is effective as add-on therapy to sitagliptin with or without metformin: a 24-week, multicenter, randomized, double-blind, placebo-controlled study. Diabetes Care. 2014. Jan 15 [Epub ahead of print].
- 27. Wilding JP, Woo V, Soler N, et al. Long-term efficacy of dapagliflozin in patients with type 2 diabetes mellitus receiving high doses of insulin. Ann Intern Med. 2012;156:405-415.
- 28. Häring HU, Merker L, Seewaldt-Becker E, Weimer M, Meinicke T, Woerle HJ et al. Empagliflozin as add-on to metformin plus sulfonylurea in patients with type 2 diabetes: a 24-week, randomized, double-blind, placebo-controlled trial. Diabetes Care. 2013 Nov;36(11):3396-404.
- 29. Kovacs CS, Seshiah V, Swallow R, Jones R, Rattunde H, Woerle HJ et al. Empagliflozin improves glycaemic and weight control as add-on therapy to pioglitazone or pioglitazone plus metformin in patients with type 2 diabetes: a 24-week, randomized, placebo-controlled trial. Diabetes Obes Metab. 2014 Feb;16(2):147-58. doi: 10.1111/dom.12188.
- 30. Rosenstock J, Jelaska A, Wang F, et al. Empagliflozin as Add-On to Basal Insulin for 78 Weeks Improves Glycemic Control with Weight Loss in Insulin-Treated Type 2 Diabetes (T2DM). American Diabetes Association (ADA) 73rd Scientific Sessions. Chicago, IL, 2013. Jardiance® formulary dossier. Boehringer Ingelheim, Data on file.
- 31. DeFronzo RA, Lewin A, Patel S, Liu D, Kaste R, Woerle HJ, Broedl UC. Combination of empagliflozin and linagliptin as second-line therapy in subjects with type 2 diabetes inadequately controlled on metformin. Diabetes Care. 2015 Mar;38(3):384-93. doi: 10.2337/dc14-2364. Epub 2015 Jan 12.
- 32. Lewin A, DeFronzo RA, Patel S, Liu D, Kaste R, Woerle HJ, Broedl UC. Initial combination of empagliflozin and linagliptin in subjects with type 2 diabetes. Diabetes Care. 2015 Mar;38(3):394-402. doi: 10.2337/dc14-2365. Epub 2015 Jan 29.
- 33. The American Diabetes Association. Standards of medical care in diabetes-2014. Diabetes Care. 2014 Jan;37(Suppl 1):S14-80. doi: 10.2337/dc14-S014.
- 34. Inzucchi SE, Bergenstal RM, Buse JB, Diamant M, Ferrannini E, Nauck M, et al. Management of hyperglycemia in type 2 diabetes: a patient-centered approach. Position statement of the American Diabetes Association (ADA) and the European Association for the Study of Diabetes (EASD). Diabetes Care. 2012 Jun;35(6):1364-79.
- 35. Qaseem A, Humphrey LL, Sweet DE, Starkey M, Shekelle P; Clinical Guidelines Committee of the American College of Physicians. Oral pharmacologic treatment of type 2 diabetes mellitus: a clinical practice guideline from the American College of Physicians. Ann Intern Med. 2012;156:218-31.
- Handelsman Y, Mechanick JI, Blonde L, Grunberger G, Bloomgarden ZT, Bray GA, et al. American Association of Clinical Endocrinologists Medical Guidelines for clinical practice for developing a diabetes mellitus comprehensive care plan: executive summary. Endocr Pract. 2011;17:287-302.
- 37. Garber ÁJ, Abrahamson MJ, Barzilay JI, Blonde L, Bloomgarden ZT, Bush MA et al. American Association of Clinical Endocrinologists Comprehensive Diabetes Management Algorithm 2013. Endocr Pract. 2013;19(2):327-36.
- 38. Rodbard HW, Blonde L, Braithwaite SS, Brett EM, Cobin RH, Handelsman Y, et al. American Association of Clinical Endocrinologists medical guidelines for clinical practice for the management of diabetes mellitus. Endocr Pract. 2007 May-Jun;13(Suppl 1):S1-68.





# Therapeutic Class Overview 5-HT1 Receptor Agonists

#### **Therapeutic Class**

Overview/Summary: Migraine is a common disabling primary headache disorder that can present with or without aura. The International Headache Society describes migraine without aura as a clinical syndrome characterized by headache with specific features and associated symptoms. Migraine with aura is primarily characterized by the focal neurological symptoms that usually precede or accompany the headache. Migraine without aura is further described as a recurrent headache disorder manifesting in attacks that can last four to 72 hours. Typical characteristics of these headaches are unilateral location, pulsating quality, moderate or severe intensity, aggravation by routine physical activity and association with nausea and/or photophobia and phonophobia. Migraine with aura is also a recurrent headache disorder; however, it manifests in attacks of reversible focal neurological symptoms that usually develop gradually over five to 20 minutes and last for less than 60 minutes. The serotonin (5-HT) 1 receptor agonists, commonly referred to as triptans, work in the management of migraine via the release of vasoactive peptides, promotion of vasoconstriction and blockade of pain pathways in the brainstem. Triptans are Food and Drug Administration (FDA)approved for the acute treatment of migraine with or without aura. 3-13 There is a lack of consistent head-to-head data demonstrating "superiority" of any triptan, making it difficult to recommend the use of one over another.<sup>2</sup> Currently there are seven single-entity triptans available (Axert<sup>®</sup> [almotriptan], Relpax<sup>®</sup> [eletriptan], Frova<sup>®</sup> [frovatriptan], Amerge<sup>®</sup> [naratriptan], Maxalt<sup>®</sup> and Maxalt-MLT<sup>®</sup> [rizatriptan], Imitrex<sup>®</sup> [sumatriptan] and Zomig<sup>®</sup> and Zomig ZMT<sup>®</sup> [zolmitriptan]) and one combination product (Treximet® [sumatriptan/naproxen]). Sumatriptan/naproxen is a fixed-dose combination product containing a triptan and a nonsteroidal anti-inflammatory drug. The combination targets the multiple mechanisms of migraine pathology. Almotriptan is approved for use in children 12 years of age and older while rizatriptan is approved for use in children as young as six years of age. 3,7 The triptans are available in several different dosage formulations, including orally disintegrating tablets, nasal sprays, subcutaneous injections and tablets. All triptans are currently available as an oral tablet. Naratriptan, rizatriptan and sumatriptan are currently available generically in various formulations. 14

Table 1. Current Medications Available in the Class<sup>3-12</sup>

Generic	Food and Drug Administration-	Dosage	Generic
(Trade Name)	Approved Indications	Form/Strength	Availability
Single-Entity Agents	<u></u>		
Almotriptan (Axert <sup>®</sup> )	Acute treatment of migraine attacks	Tablet:	
	in adults with a history of migraine	6.25 mg	
	with or without aura and acute	12.5 mg	
	treatment of migraine headache pain		
	in children 12 to 17 years of age with		-
	a history of migraine attacks with or		
	without aura, and who have migraine		
	attacks usually lasting four hours or		
	more		
Eletriptan (Relpax <sup>®</sup> )	Acute treatment of migraine attacks	Tablet:	
	with or without aura in adults	20 mg	-
		40 mg	
Frovatriptan (Frova®)	Acute treatment of migraine attacks	Tablet:	
	with or without aura in adults	2.5 mg	_
Naratriptan (Amerge <sup>®</sup> *)	Acute treatment of migraine attacks	Tablet:	
	with or without aura in adults	1 mg	а
		2.5 mg	
Rizatriptan (Maxalt®*, Maxalt-	Acute treatment of migraine with or	Orally	
MLT <sup>®</sup> *)	without aura in adults and in	disintegrating	а





Generic (Trade Name)	Food and Drug Administration- Approved Indications	Dosage Form/Strength	Generic Availability
	pediatric patients six to 17 years of age	tablet: 5 mg 10 mg	-
		Tablet: 5 mg 10 mg	
Sumatriptan (Alsuma <sup>®</sup> , Imitrex <sup>®</sup> *, Sumavel DosePro <sup>®</sup> )	Acute treatment of cluster headache episodes <sup>†</sup> , acute treatment of migraine attacks with or without aura in adults	Nasal spray: 5 mg 20 mg	
		Subcutaneous injection: 4 mg/0.5 mL 6 mg/0.5 mL	а
		Tablet: 25 mg 50 mg 100 mg	
Zolmitriptan (Zomig <sup>®</sup> , Zomig-ZMT <sup>®</sup> )	Acute treatment of migraine attacks with or without aura in adults	Nasal spray: 2.5 mg 5 mg	
		Orally disintegrating tablet: 2.5 mg 5 mg	-
		Tablet: 2.5 mg 5 mg	
Combination Products		· · · · · · · · · · · · · · · · · · ·	
Sumatriptan/naproxen (Treximet <sup>®</sup> )	Acute treatment of migraine attacks with or without aura in adults	Tablet: 85/500 mg	-

<sup>\*</sup>Generic available in at least one dosage form or strength.

- In general, clinical trial data consistently demonstrates the "superiority" of the triptans over placebo in achieving headache pain relief, freedom from pain at two hours, sustained pain-free response, reducing rescue medication use and improving migraine-associated symptoms such as nausea, photophobia and phonophobia.
- Clinical trial data also suggest the available triptans, when administered orally, range in comparative efficacy. Specifically, in a large meta-analysis, consisting of 53 controlled trials and over 24,000 patients, results demonstrated that while all triptans were effective and well tolerated, eletriptan (80 mg) and rizatriptan (10 mg) were "superior" to sumatriptan (100 mg) in terms of achievement of headache response at two hours, pain-free response at two hours and sustained pain-free response. Almotriptan (12.5 mg) demonstrated "superiority" over sumatriptan for pain-free response at two hours and sustained pain-free response. Of note, lower doses of eletriptan and rizatriptan in this analysis did not achieve the same results.<sup>15</sup>





<sup>†</sup> Subcutaneous injection only.

- While there appears to be differences in the relative efficacies among the triptans, direct head-tohead trials do not consistently support the use of one over another, suggesting that individual variations in the response to different triptans exist. 54-66
- Trials comparing different formulations of triptans measured patient preference as the primary endpoint.60,65-67

#### **Key Points within the Medication Class**

- According to Current Clinical Guidelines:
  - The triptans are recommended for initial treatment of an acute migraine attack of moderate to severe severity, especially when "nonspecific" therapies have failed. 68-71
  - "Nonspecific" therapies, such as nonsteroidal anti-inflammatory drugs are recommended for initial treatment of acute migraine attacks of mild to moderate severity. 68-71
  - A non-oral route of administration is recommended for patients whose migraines present early with nausea or vomiting. Nausea should be treated with an antiemetic. 68-7
  - The subcutaneous sumatriptan injection and zolmitriptan nasal spray are recognized as potential treatment options for the acute management of cluster headaches. 68-
- Other Key Facts:
  - o Almotriptan is approved for use in children 12 years of age and older while rizatriptan is approved for use in children as young as six years of age.<sup>3</sup>
  - The subcutaneous sumatriptan injection is also Food and Drug Administration-approved for the acute treatment of cluster headache episodes.8
  - The subcutaneous sumatriptan injection has the fastest onset of action, but there is no evidence to suggest that different oral triptan formulations have a faster onset of action than the others.7
  - Naratriptan, rizatriptan and sumatriptan are currently available generically in various formulations. 14

- International Headache Society (IHS). The international classification of headache disorders 2<sup>nd</sup> edition [monograph on the Internet]. Oxford (UK): IHS. 2004 [cited 2014 Aug 25]. Available from: http://ihs-classification.org/en/0\_downloads/.
- Bajwa ZH, Sabahat AS. Acute treatment of migraine in adults. In: Basow DS (Ed). UpToDate [database on the internet]. Waltham (MA): UpToDate; 2013 [cited 2014 Aug 25]. Available from: http://www.utdol.com/utd/index.do.
- Axert® [package insert]. Titusveille (NJ): Janssen Pharmaceuticals, Inc.; 2011 Sept.
- Replax® [package insert]. New York (NY): Roerig; 2013 Nov.
- Frova® [package insert]. Malvern (PA): Endo Pharmaceuticals Inc.; 2013 Oct.
- Amerge® [package insert]. Research Triangle Park (NC): GlaxoSmithKline LLC; 2013 Oct.
- Maxalt®, Maxalt-MLT® [package insert]. Whitehouse Station (NJ): Merck & Co., Inc.; 2013 Jan. Imitrex® injection [package insert]. Research Triangle Park (NC): GlaxoSmithKline LLC; 2012 Oct.
- Imitrex® spray [package insert]. Research Triangle Park (NC): GlaxoSmithKline LLC; 2012 Oct.
- Imitrex® tablets [package insert]. Research Triangle Park (NC): GlaxoSmithKline LLC; 2012 Oct.
- Zomig®, Zomig-ZMT® [package insert]. Wilmington (DE): AstraZeneca Pharmaceuticals LP; 2012 Sep.
- 12. Zomig Nasal Spray® [package insert]. Wilmington (DE): AstraZeneca Pharmaceuticals LP; 2013 Sep.
- Treximet® [package insert]. Research Triangle Park (NC): GlaxoSmithKline LLC; 2012 Oct.
- 14. Drugs@FDA [database on the Internet]. Rockville (MD): Food and Drug Administration (US), Center for Drug Evaluation and Research; 2013 [cited 2014 Aug 25]. Available from: http://www.accessdata.fda.gov/scripts/cder/drugsatfda/index.cfm.
- 15. Ekbom K, Monstad I, Prusinski A, Cole JA, Pilgrim AJ, Noronha D. Subcutaneous sumatriptan in the acute treatment of cluster headache: a dose comparison study. The Sumatriptan Cluster Headache Study Group. Acta Neurol Scand. 1993;88(1):63-9.
- 16. Ferrari MD, Goadsby PJ, Roon KI, Lipton RB. Triptans (serotonin, 5-HT1B/1D agonists) in migraine: detailed results and methods of a meta-analysis of 53 trials. Cephalagia. 2002;22:633-58.
- 17. Dahlof CG, Tfelt-Hansen P, Massiou H, Fazekas A. Dose finding, placebo-controlled study of oral almotriptan in the acute treatment of migraine. Neurology. 2001;57(10):1811-7.
- 18. Dahlof C, Pascual J, Dodick DW, Dowson AJ. Efficacy, speed of action and tolerability of almotriptan in the acute treatment of migraine: pooled individual patient data from four randomized, double-blind, placebo-controlled clinical trials. Cephalagia. 2006;26:400-8.
- 19. Garcia-Ramos G, MacGregor EA, Hilliard B, Bordini CA, Leston J, Hettiarachchi J. Comparative efficacy of eletriptan vs naratriptan in the acute treatment of migraine. Cephalalgia. 2003;23:869-76.
- 20. Mathew NT, Schoenen J, Winner P, Muirhead N, Sikes CR. Comparative efficacy of eletriptan 40 mg vs sumatriptan 100 mg. Headache. 2003;43:214-22.
- Goadsby PJ, Ferrari MD, Olesen J, Stovner LJ, Senard JM, Jackson JC, et al. Eletriptan in acute migraine: a double blind, placebo-controlled comparison to sumatriptan. Neurology. 2000;54(1):156-61.





- 22. Mandema JW, Cox E, Alderman J. Therapeutic benefit of eletriptan compared to sumatriptan for the acute relief of migraine pain-results of a model-based meta-analysis that accounts for encapsulation. Cephalalgia. 2005;25:715-25.
- 23. Steiner TJ, Diener HC, MacGregor EA, Schoenen J, Muirhead N, Sikes CR. Comparative efficacy of eletriptan and zolmitriptan in the acute treatment of migraine. Cephalalgia. 2003;23:942-52.
- 24. Olesen J, Diener HC, Schoenen J, Hettiarachchi J. No effect of eletriptan administration during the aura phase of migraine. Eur J Neurol. 2004;11:671-7.
- 25. Farkkila M, Olesen J, Daholf C, Stovner LJ, Bruggen JP, Rasmussen S, et al. Eletriptan for the treatment of migraine in patients with previous poor response or tolerance to sumatriptan. Cephalagia. 2003;23:463-71.
- Sheftell F, Ryan R, Pitman V. Efficacy, safety, and tolerability of oral eletriptan for treatment of acute migraine: a multicenter, double-blind, placebo-controlled study conducted in the United States. Headache. 2003;43:202-13.
- 27. Diener HC, Jansen JP, Reches A, Pascual J, Pitei D, Steiner TJ. Efficacy, tolerability and safety of oral eletriptan and ergotamine plus caffeine (Cafergot<sup>®</sup>) in the treatment of migraine: A multicentre, randomized, double-blind, placebo-controlled comparison. Eur Neurol. 2002;47:99-107.
- 28. Ryan R, Geraud G, Goldstein J, Cady R, Keywood C. Clinical efficacy of frovatriptan: placebo-controlled studies. Headache. 2002;(42 Suppl 2):S84-92.
- 29. Silberstein SD, Elkind AH, Schreiber C, Keywood C. A randomized trial of frovatriptan for the intermittent prevention of menstrual migraine. Neurology. 2004;63:261-9.
- Ashcroft DM, Millson D. Naratriptan for the treatment of acute migraine: meta-analysis of randomized controlled trials. Pharmacoepidemiol Drug Saf. 2004;13(2):73-82.
- 31. Bomhof M, Paz J, Legg N, Allen C, Vandermael K, Patel K; Rizatriptan-Naratriptan Study Group. Comparison of rizatriptan 10 mg vs naratriptan 2.5 in migraine. Euro Neurol. 1999;42:173-9.
- 32. Kolodny A, Polis A, Battisti WP, Johnson-Pratt L, Skobieranda F. Comparison of rizatriptan 5 and 10 mg tablets and sumatriptan 25 and 50 mg tablets. Cephalagia. 2004;24:540-6.
- 33. Lipton RB, Pascual J, Goadsby PJ, Massiou H, McCarroll KA, Vandormael K, et al. Effect of rizatriptan and other triptans on the nausea symptom of migraine: a post hoc analysis. Headache. 2001;41(8):754-63.
- Mathew NT, Kailasam J, Meadors L. Early treatment of migraine with rizatriptan: a placebo-controlled study. Headache. 2004;44:669-73.
- 35. Cady RK, Martin VT, Geraud G, Rodgers A, Zhang Y, Ho AP, et al. Rizatriptan 10-mg ODT for early treatment of migraine and impact of migraine education on treatment response. Headache. 2009 May;49(5):687-96.
- 36. Ferrari MD, Loder E, McCarroll KA, Lines CR. Meta-analysis of rizatriptan efficacy in randomized controlled clinical trials. Cephalalgia. 2001;21:129-36.
- 37. Oldman AD, Smith LA, McQuay HJ, Moore RA, Derry S. Rizatriptan for acute migraine. Cochrane Database of Systematic Reviews 2007, Issue 1. Art. No.:CD003221. DOI:10.1002/14651858.CD003221.pub2.
- 38. Derry CJ, Derry S, Moore RA. Sumatriptan (oral route of administration) for acute migraine attacks in adults. Cochrane Database Syst Rev. 2012 Feb 15;(2):CD008615.
- 39. Cutler N, Mushet GR, Davis R, Clements B, Whitcher L. Oral sumatriptan for the acute treatment of migraine: evaluation of three dosage strengths. Neurology.1995;45(Suppl 7):S5-9.
- 40. Winner P, Landy S, Richardson M, Ames M. Early intervention in migraine with sumatriptan tablets 50 vs 100 mg: a pooled analysis of data from six clinical trials. Clin Ther. 2005;27:1785-94.
- 41. Cady RK, Sheftell F, Lipton RB, Quinn S, Jones M, Putnam G, et al. Effect of early intervention with sumatriptan on migraine pain: Retrospective analyses of data from three clinical trials. Clin Ther. 2000;22:1035-48.
- 42. Djupesland PG, Docekal P. Intranasal sumatriptan powder delivered by a novel breath-actuated bi-directional device for the acute treatment of migraine: a randomized, placebo-controlled study. Cephalagia. 2010;30(8):933-42.
- 43. Salonen R, Ashford E, Dahlöf C, Dawson R, Gilhus NE, Luben V, et al. Intranasal sumatriptan for the acute treatment of migraine. J Neurol. 1994;241:463-9.
- 44. Cady RK, Wendt JK, Kirchner JR, Sargent JD, Rothrock JF, Skaggs H Jr. Treatment of acute migraine with subcutaneous sumatriptan. JAMA. 1991;265(21):2831-5.
- 45. No authors listed. Self-treatment of acute migraine with subcutaneous sumatriptan using an auto-injector device. Sumatriptan Auto-Injector Study Group. Eur Neurol. 1991;31:323-31.
- 46. Silberstein S, Mannix L, Goldstein J, Couch J, Byrd SC, Ames MH, et al. Multimechanistic (sumatriptan-naproxen) early intervention for the acute treatment of migraine. Neurology. 2008;71:114-21.
- 47. Lipton RB, Dodick DW, Adelman JU, Kaniecki RG, Lener SE, White JD, et al. Consistency of response to sumatriptan/naproxen sodium in a placebo-controlled, crossover study. Cephalagia. 2009;29:826-36.
- 48. Mathew NT, Landy S, Stark S, Tietjen GE, Derosier FJ, White J. Fixed-dose sumatriptan and naproxen in poor responders to triptans with a short half-life. Headache. 2009;49:971-82.
- 49. Brandes J, Kudrow D, Stark S, O'Carroll C, Adelman JU, O'Donnell FJ, et al. Sumatriptan-naproxen for acute treatment of migraine: a randomized trial. JAMA. 2007 April:297:1443-54.
- 50. Landy S, DeRossett S, Rapoport A, Rothrock J, Ames MH, McDonald SA, et al. Two double-blind, multicenter, randomized, placebo-controlled, single-dose studies of sumatriptan/naproxen sodium in the acute treatment of migraine: function, productivity, and satisfaction outcomes. MedGenMed. 2007 Jun;9(2):53.
- 51. Geraud G, Olsen J, Pfaffenrath V, Tfelt-Hansen P, Zupping R, Diener HC, Sweet R. Comparison of the efficacy of zolmitriptan and sumatriptan: issues in migraine trial design. Cephalagia. 2000;20:30-8.
- 52. Dowson AJ, Almqvist P. Part III: The convenience of, and patient preference for, zolmitriptan orally disintegrating tablet. Curr Med Res Opin. 2005;21(Suppl 3):S13-7.
- Diener HC, Gendolla A, Gerbert I, Beneke M. Almotriptan in migraine patients who respond poorly to oral sumatriptan: a double-blind, randomized trial. Headache. 2005;45:874-82.
- 54. Dowson AJ, Charlesworth BR, Prudy A, Becker WJ, Boes-Hansen S, Farkkila M. Tolerability and consistency of effect of zolmitriptan nasal spray in a long-term migraine treatment trial. CNS Drugs. 2003;17:839-51.





- 55. Adelman JU, Lipton RB, Ferrari MD, Diener HC, McCarrol KA, Vandormael K, et al. Comparison of rizatriptan and other triptans on stringent measures of efficacy. Neurology. 2001;57:1377-83.
- 56. Colman SS, Brod MI, Krishnamurthy A, Rowland CR, Jirgens KJ, Gomez-Mancilla B. Treatment satisfaction, functional status, and health related quality of life of migrating patients treated with almotriptan or sumatriptan. Clin Ther. 2001;23(1):127-45.
- 57. Spierings EL, Gomez-Mancilla B, Grosz DE, Rowland CR, Whaley FS, et al. Oral almotriptan vs oral sumatriptan in the abortive treatment of migraine: a double-blind, randomized, parallel-group, optimum-dose comparison. Arch Neurol. 2001;58(6):944-50.
- 58. Dowson AJ, Massiou H, Lainez JM, Cabarrocas X. Almotriptan is an effective and well-tolerated treatment for migraine pain: results of a randomized, double-blind, placebo-controlled clinical trial. Cephalagia. 2002;22(6):453-61.
- 59. Allais G, Acuto G, Cabarrocas X, Esbri R, Benedetto G, Bussone G. Efficacy and tolerability of almotriptan vs zolmitriptan for the acute treatment of menstrual migraine. Neurol Sci. 2006;27:S193-7.
- 60. Schoenen J, Pascual J, Rasmussen S, Sun W, Sikes C, Hettiarachchi J. Patient preference for eletriptan 80 mg vs subcutaneous sumatriptan 6 mg: results of a crossover study in patients who have recently used subcutaneous sumatriptan. Eur J Neurol. 2005;25:108-17.
- 61. Sandrini G, Farkkila M, Burgess G, Forster E, Haughie S. Eletriptan vs sumatriptan a double-blind, placebo-controlled, multiple migraine attack study. Neurol. 2002;59:1210-7.
- 62. Bartolini M, Giamberardino MA, Lisotto C, Martelletti P, Moscato D, Panascia B, et al. A double-blind, randomized, multicenter, Italian study of frovatriptan vs almotriptan for the acute treatment of migraine. J Headache Pain. 2011;12:361-8.
- 63. Tullo V, Allais G, Ferrari MD, Curone M, Mea E, Omboni S, et al. Frovatriptan vs zolmitriptan for the acute treatment of migraine: a double-blind, randomized, multicenter, Italian study. Neurol Sci. 2010;31(Suppl1):S51-4.
- 64. Gobel H, Winter P, Boswell D, Crisp A, Becker W, Hauge T, et al. Comparison of naratriptan and sumatriptan in recurrence-prone migraine patients. Clin Ther. 2000 Aug;22(8):981-9.
- 65. Ng-Mak DS, Hu XH, Bigal M. Migraine treatment with rizatriptan and almotriptan: a crossover study. Headache. 2009;49:655-62
- 66. Láinez MJA, Evers S, Kinge E, Allais G, Allen C, Rao NA, et al. Preference for rizatriptan 10-mg wafer vs eletriptan 40-mg tablet for acute treatment of migraine. Cephalalgia. 2006;26:246-56.
- 67. Loder E, Brandes JL, Silberstein S, Skobieranda F, Bohidar N, Wang L, et al. Preference comparison of rizatriptan ODT 10-mg and sumatriptan 50-mg tablet in migraine. Headache. 2001 Sept;41(8):745-53.
- 68. Gershovich OE, Billups SJ, Delate T, Hoffman CK, Carroll N. Assessment of clinical, service, and cost outcomes of a conversion program of sumatriptan to rizatriptan ODT in primary care patients with migraine headaches. J Manag Care Pharm. 2006 Apr;12:246-53.
- 69. Silberstein SD. Practice parameter: Evidence-based guidelines for migraine headache (an evidence-based review): report of the Quality Standards Subcommittee of the American Academy of Neurology. Neurology. 2000 Sep 26;55(6):754-62.
- Lewis D, Ashwal S, Hershey A, Hirtz D, Yonker M, Silberstein S, et al. Practice Parameter: Pharmacological treatment of migraine headache in children and adolescents: report of the American Academy of Neurology Quality Standards Subcommittee and the Practice Committee of the Child Neurology Society. Neurology. 2004 Dec 28;63:2215-24.
- 71. Snow V, Weiss K, Wall EM, Mottur-Pilson C; American Academy of Family Physicians; American College of Physicians-American Society of Internal Medicine. Pharmacologic management of acute attacks of migraine and prevention of migraine headache. Ann Intern Med. 2002 Nov 19:137(10):840-9.
- 72. Evers S, Afra J, Frese A, Goadsby PJ, Linde M, May A, et al. EFNS guideline on the drug treatment of migraine-revised report of an EFNS task force. Eur J Neurol. 2009 Sep;16(9):968-81.





# Therapeutic Class Overview Attention Deficit/Hyperactivity Disorder (ADHD) Agents and Stimulants

### **Therapeutic Class**

Overview/Summary: Attention deficit/hyperactivity disorder (ADHD) is a common psychiatric disorder that is often diagnosed during childhood; however, children with ADHD may continue to manifest symptoms into adulthood. The core symptoms of ADHD utilized in the diagnosis of the disorder include hyperactivity, impulsivity, and inattention. Untreated, or undertreated ADHD is associated with adverse sequelae, including delinquent behavior, antisocial personality traits, substance abuse and other comorbidities. Several central nervous system agents are Food and Drug Administration (FDA)-approved for the treatment of ADHD, including the cerebral stimulants (amphetamines and methylphenidate derivatives), atomoxetine (Strattera®), clonidine extendedrelease (Kapvay®) and guanfacine extended-release (Intuniv®).3-23 The cerebral stimulant agents are classified as Schedule II controlled substances due to their potential for abuse. 3-11,14-21,23 Atomoxetine, clonidine extended-release and quanfacine extended-release are not classified as controlled substances. 12,13,22 Clonidine and guanfacine, extended-release formulations, are approved as adjunctive therapy with stimulant medications as well as monotherapy. 12,13,24 Some cerebral stimulant agents are indicated for the treatment of a variety of sleep disorders. Narcolepsy is a sleep disorder characterized by excessive daytime sleepiness and intermittent manifestations of rapid eye movement sleep during wakefulness. Obstructive sleep apnea (OSA) is a common chronic disorder that often requires lifelong care. Cardinal features of OSA include obstructive apneas, hypopneas, or respiratory effort related arousals; daytime symptoms attributable to disrupted sleep (e.g., sleepiness, fatigue, poor concentration); and signs of disturbed sleep (e.g., snoring, restlessness, or resuscitative <sup>5,26</sup> Circadian rhythm sleep disorder consists of a persistent/recurrent pattern of sleep interruption. The shift work type occurs in individuals who work non-standard hours (e.g., night work, early morning work and rotating schedules) and is characterized by excessive sleepiness and/or insomnia.<sup>25</sup> Modafinil (Provigil<sup>®</sup>) and armodafinil (Nuvigil<sup>®</sup>) are both FDA-approved to improve wakefulness in adult patients with excessive sleepiness associated with narcolepsy, OSA and shift work sleep disorder. These agents are classified as Schedule IV controlled substances because they have been shown to have been shown to produce psychoactive and euphoric effects similar to stimulants. <sup>27,28</sup> Sodium oxybate (Xyrem<sup>®</sup>) is γ-hydroxybutyric acid, a known drug of abuse. It is approved for the treatment of excessive daytime sleepiness and cataplexy in patients with narcolepsy. It is classified as a Schedule III controlled substance. However, non-medical uses of sodium oxybate are classified under Schedule I.<sup>28</sup> Most ADHD agents and stimulants are currently available generically. Specifically, at least one short-, intermediate-, and long-acting agent is available as a generic.29

Table 1. Current Medications Available in the Therapeutic Class 3-22, 26-28

Generic (Trade Name)	Food and Drug Administration- Approved Indications	Dosage Form/Strength	Generic Availability
Anorexigenic Agents	and Respiratory and Cerebral S	Stimulants-Amphetamines	
Amphetamine/	Treatment of ADHD	Capsule:	
dextroamphetamine		5 mg	
salts (Adderall®*,		10 mg	
Adderall XR®*)		15 mg	
		20 mg	
		25 mg	а
		30 mg	
		Tablet:	
		5 mg	





Generic	Food and Drug Administration- Approved	Dosage Form/Strength	Generic
(Trade Name)	Indications	Dosage i ominotrengtii	Availability
		7.5 mg	
		10 mg	
		12.5 mg	
		15 mg	
		20 mg	
		30 mg	
Dextroamphetamine	Treatment of ADHD,	Solution:	
(ProCentra <sup>®</sup> , Dexedrine	narcolepsy	5 mg/5 mL	
Spansule <sup>®</sup> *, Dexedrine <sup>®</sup> ,		Sustained-release capsule:	
Dexedrine <sup>®</sup> ,		5 mg	
Zenzedi <sup>®</sup> *)		10 mg	
,		15 mg	а
		Tablet:	
		2.5 mg	
		5 mg	
		7.5 mg	
	T ( ( ( ) D)   D	10 mg	
Lisdexamfetamine	Treatment of ADHD	Capsule:	
(Vyvanse <sup>®</sup> )		20 mg	
		30 mg	
		40 mg	-
		50 mg	
		60 mg	
Methamphetamine	Exogenous obesity, treatment	70 mg Tablet:	
(Desoxyn <sup>®</sup> *)	of ADHD	5 mg	а
	and Respiratory and Cerebral S		
Armodafinil (Nuvigil®)	Improve wakefulness in	Tablet:	
/ unreddinin (i tarigii )	patients with excessive	50 mg	
	sleepiness associated with	150 mg	
	OSA and narcolepsy, improve	250 mg	
	wakefulness in patients with		-
	excessive sleepiness		
	associated with shift work		
	disorder		
Dexmethylphenidate	Treatment of ADHD	Extended-release capsule:	
(Focalin <sup>®</sup> *, Focalin		5 mg	
XR <sup>®*</sup> )		10 mg	
		15 mg	
		20 mg	
		25 mg	
		30 mg	а
		35 mg	a
		40 mg	
		Tablet:	
		2.5 mg	
		5 mg	
		10 mg	





Generic	Food and Drug Administration- Approved	Dosage Form/Strength	Generic
(Trade Name)	Indications		Availability
Methylphenidate	Treatment of ADHD,	Chewable tablet:	
(Concerta®*, Daytrana®, Metadate	narcolepsy	2.5 mg 5 mg	
CD®* Metadate		10 mg	
ER®*, Methylin® chew tabs, Methylin® solution*, Quillivant XR®, Ritalin®*, Ritalin LA®*, Ritalin SR®*)		Extended-release capsule (Metadate CD®, generic): 10 mg 20 mg 30 mg 40 mg 50 mg 60 mg	
		Extended-release capsule (Ritalin LA®): 10 mg 20 mg 30 mg 40 mg	
		Extended-release suspension: 25 mg/ 5 mL	
		Extended-release tablet (Concerta®, generic): 18 mg 27 mg 36 mg 54 mg	а
		Extended-release tablet (Metadate ER®, generic): 20 mg	
		Solution: 5 mg/5 mL 10 mg/5 mL	
		Sustained-release tablet (Ritalin-SR <sup>®</sup> , generic): 20 mg	
		Tablet: 5 mg 10 mg 20 mg	
		Transdermal patch: 10 mg/9 hours (1.1 mg/hour)	





Generic (Trade Name)	Food and Drug Administration- Approved Indications	Dosage Form/Strength	Generic Availability
		15 mg/9 hours (1.6 mg/hour) 20 mg/9 hours (2.2 mg/hour) 30 mg/9 hours (3.3 mg/hour)	
Modafinil (Provigil <sup>®</sup> *)	Improve wakefulness in patients with excessive sleepiness associated with OSA and narcolepsy, improve wakefulness in patients with excessive sleepiness associated with shift work disorder	Tablet: 100 mg 200 mg	а
Central α-Agonists			
Clonidine extended- release (Kapvay®)	Treatment of ADHD as monotherapy and as adjunctive therapy to stimulant medications	Extended-release tablet: 0.1 mg 0.2 mg	а
Guanfacine extended-release (Intuniv <sup>®*</sup> )	Treatment of ADHD as monotherapy and as adjunctive therapy to stimulant medications	Extended-release tablet: 1 mg 2 mg 3 mg 4 mg	-
	em Agents-Miscellaneous		
Atomoxetine (Strattera®)	Treatment of ADHD	Capsule: 10 mg 18 mg 25 mg 40 mg 60 mg 80 mg 100 mg	-
Sodium oxybate (Xyrem <sup>®</sup> )	Treatment of excessive daytime sleepiness and cataplexy in patients with narcolepsy	Solution: 500 mg/mL (180 mL)	-

ADHD=attention deficit/hyperactivity disorder, OSA=obstructive sleep apnea

### **Evidence-based Medicine**

- Data from several clinical trials demonstrate that the attention deficit/hyperactivity disorder (ADHD) agents and stimulants are effective in the treatment of ADHD, as measured by significant decreases in ADHD rating scale scores compared to placebo. Although comparative trials have been conducted, it is difficult to interpret the results of these trials due to design flaws (e.g., small population, short treatment duration, variable outcomes). Overall, there is insufficient evidence to suggest that one ADHD agent and stimulant is more efficacious than another for the treatment of ADHD.
- The majority of efficacy data supporting the use of the ADHD agents and stimulants is derived from placebo-controlled trials. In addition, the majority of trials were conducted in the pediatric population. Limited data exists to demonstrate the efficacy of a variety of cerebral stimulants (amphetamine/ dextroamphetamine, dexmethylphenidate, and lisdexamfetamine) and atomoxetine in the adult population. 43,51,68,93,94,109





<sup>\*</sup> Generic available in at least one dosage form or strength.

- Clonidine extended-release and guanfacine extended-release have been shown to improve ADHD symptoms scores both as monotherapy and as adjunctive therapy to psychostimulants. These agents are Food and Drug Administration (FDA)-approved for use in ADHD as monotherapy and as adjunctive treatment to stimulants. <sup>64,65,74-82</sup>
- Armodafinil, modafinil and sodium oxybate have all been shown to be more effective compared to placebo in patients with narcolepsy, obstructive sleep apnea (OSA) and shift work disorder, as measured by significant improvements in sleepiness scale scores. In addition, sodium oxybate has been shown to significantly reduce the rate of inadvertent naps and cataplexy attacks compared to placebo. Similar to ADHD, there is insufficient evidence to suggest that one ADHD agent and stimulant is more efficacious than another for the treatment of sleep disorders. 126-155

### **Key Points within the Medication Class**

- According to Current Clinical Guidelines:
  - Guidelines recommend the use of Food and Drug Administration (FDA)-approved agents for initial pharmacologic treatment of attention deficit/hyperactivity disorder (ADHD), and preference of one agent over another is not stated.
  - Stimulant medications remain the most effective treatment option for most children with ADHD, and response to one stimulant dose not predict response to another. Other factors associated with treatment decisions include presence of comorbid conditions, patient/family preference, storage/administration issues at school, history and/or presence of substance abuse, pharmacokinetics, and anticipated adverse events.<sup>2,24,31-33</sup>
  - With regard to the use of non stimulant medications in the treatment of ADHD, atomoxetine is recognized as a good option for patients with comorbid anxiety, sleep initiation disorder, substance abuse, or tics, or if initially preferred by parents and/or the physician.
  - Overall, atomoxetine, clonidine extended-release and guanfacine extended-release are effective in reducing ADHD core symptoms; however, these agents have a smaller evidence base compared to the cerebral stimulants.<sup>24</sup>
  - Methylphenidate is recommended as first-line treatment of ADHD in adults, with atomoxetine and dexamphetamine recommended second line.<sup>31-33</sup>
  - For the treatment of narcolepsy, obstructive sleep apnea (OSA), and shift work disorder, guidelines recommend the use of FDA-approved agents for the treatment of such sleep disorders, with modafinil recommended first-line for the treatment of narcolepsy.<sup>25,139-141</sup>
  - Even though guidelines were published prior to FDA-approval of sodium oxybate, the agent is the only one to be recognized as being an effective option for the treatment of cataplexy due to narcolepsy. Armodafinil, was FDA-approved in 2007; however, its role is not defined within current clinical guidelines.<sup>25,34-36</sup>
- Other Key Facts:
  - o Armodafinil (Nuvigil®) is the longer half-life enantiomer of modafinil (Provigil®).
  - o At least one short-, intermediate-, and long-acting stimulant is available generically. 30
  - Due to safety concerns and abuse potential, sodium oxybate (Xyrem<sup>®</sup>) is available only through restricted distribution, the Xyrem Success Program.

- Krull KR. Attention deficit hyperactivity disorder in children and adolescents: treatment with medications. In: Basow DS (Ed). UpToDate [database on the internet]. Waltham (MA): UpToDate; 2014 [cited 2014 Feb 22]. Available from: http://www.utdol.com/utd/index.do.
- 2. American Academy of Child and Adolescent Psychiatry. Practice parameter for the assessment and treatment of children and adolescents with attention-deficit/hyperactivity disorder. J Am Acad Child Adolesc Psychiatry. 2007;46:894-921.
- 3. Adderall® [prescribing information]. Wayne (PA): Shire US Inc.; 2009 Dec.
- 4. Adderall XR® [prescribing information]. Wayne (PA): Shire US Inc.; 2013 Dec.
- 5. Concerta® [prescribing information]. Titusville (NJ): McNeil Pediatrics, Division of Ortho-McNeil-Janssen Pharmaceuticals, Inc.; 2013 June.
- 6. Daytrana® [prescribing information]. Miami (FL): Noven Therapeutics, LLC; 2013 Oct.
- 7. Dexedrine Spansule [prescribing information]. Research Triangle Park (NC): GlaxoSmithKline; 2013 Oct.





- Desoxyn<sup>®</sup> [prescribing information]. Deerfield (IL): Ovation Pharmaceuticals, Inc.; 2013 Oct.
- Dextroamphetamine tablet [prescribing information]. Pomona (NY): Barr Laboratories, Inc.; 2013 Dec.
- Focalin® [prescribing information]. East Hanover (NJ): Novartis Pharmaceuticals Corporation; 2013 Dec.
- 11. Focalin XR® [prescribing information]. East Hanover (NJ): Novartis Pharmaceuticals Corporation; 2013 Dec.
- 12. Intuniv® [prescribing information]. Wayne (PA): Shire US Inc.; 2013 Feb.
- Kapvay® [prescribing information]. Atlanta (GA): Shionogi Pharma Inc.; 2013 Feb.
- Metadate CD® [prescribing information]. Smyrna (GA): UCB, Inc.; 2013 Dec.

  Metadate ER® [prescribing information]. Smyrna (GA): UCB Manufacturing, Inc.; 2011 Nov. 15
- Methylin® [prescribing information]. Atlanta (GA): Shionogi Pharma, Inc.; 2013 Oct.
- Quillivant XR® [prescribing information]. New York (NY): NextWave Pharmaceuticals Inc.; 2013 Dec. 17
- Ritalin® [prescribing information]. East Hanover (NJ): Novartis Pharmaceuticals Corporation; 2013 Dec.
- Ritalin-SR® [prescribing information]. East Hanover (NJ): Novartis Pharmaceuticals Corporation; 2013 Dec. 19.
- Ritalin LA® [prescribing information]. East Hanover (NJ): Novartis Pharmaceuticals Corporation; 2013 Dec.
- ProCentra® [prescribing information]. Charlotte (NC): FSC Laboratories, Inc.; 2010 Jun. Strattera® [prescribing information]. Indianapolis (IN): Lilly USA, LCC; 2013 June. Vyvanse® [prescribing information]. Wayne (PA): Shire US Inc.; 2013 June.

- American Academy of Pediatrics. ADHD: Clinical Practice Guideline for the Diagnosis, Evaluation, and Treatment of Attention-Deficit/Hyperactivity Disorder in Children and Adolescents. Pediatrics. 2011;128:1-16.
- American Academy of Sleep Medicine. Clinical guideline for the evaluation, management and long-term care of obstructive sleep apnea in adults. J Clin Sleep Med. 2009:5:263-76.
- 26. Strohl KP. Overview of obstructive sleep apnea in adults. In: Basow DS (Ed). UpToDate [database on the internet]. Waltham (MA): UpToDate; 2014 [cited 2014 Feb 22]. Available from: http://www.utdol.com/utd/index.do. 27. Nuvigii® [prescribing information]. Frazer (PA): Cephalon, Inc.; 2013 June. 28. Provigii® [prescribing information]. Frazer (PA): Cephalon, Inc.; 2010 Dec.

- 29. Xyrem® [prescribing information]. Palo Alto (CA): Jazz Pharmaceuticals, Inc.; 2012 Dec..
- DRUGS@FDA.com [database on the internet]. Rockville (MD): U.S. Food and Drug Administration [cited 2014 Feb 22]. Available from: http://www.accessdata.fda.gov/scripts/cder/drugsatfda/index.cfm.
- Institute for Clinical Systems Improvement. ADHD, Attention Deficit Hyperactivity Disorder in Primary Care for School-Age Children and Adolescents [guideline on the Internet]. 9th ed. Bloomington (MN): Institute for Clinical Systems Improvement; 2014 Apr [cited 2014 June 14] Available at: https://www.icsi.org/guidelines\_more/catalog\_guidelines\_and\_more/catalog\_guidelines/catalog\_behavioral\_health\_guidelines
- 32. National Institute for Health and Clinical Excellence. Attention deficit hyperactivity disorder: Diagnosis and management of ADHD in children, young people, and adults [guideline on the Internet]. London (UK). 2008 Sep [cited 2014 Feb 22]. Available at: http://guidance.nice.org.uk/CG72.
- 33. Bolea-Alamañac B, Nutt DJ, Adamou M, Asherson P, Bazire S, Coghill D, Heal D, et al. Evidence-based guidelines for the pharmacological management of attention deficit hyperactivity disorder: Update on recommendations from the British
- Association for Psychopharmacology. J Psychopharmacol. March 2014;28:179-203.

  34. Morgenthaler TI, Kapur VK, Brown T, Swick TJ, Alessi C, Aurora RN, et al. Practice parameters for the treatment of narcolepsy and other hypersomnias of central origin. Sleep. 2007;30:1705-11.
- 35. European Federation of Neurological Societies (EFNS). Management of narcolepsy in adults [guideline on the internet]. Vienna, Austria: European Federation of Neurological Societies; 2011 [cited 2014 Feb 22]. Available from: http://www.efns.org/fileadmin/user\_upload/guidline\_papers/EFNS\_guideline\_2011\_Management\_of\_narcolepsy\_in\_adults.pdf.
- 36. American Academy of Sleep Medicine. Practice Parameters for the Clinical Evaluation and Treatment of Circadian Rhythm Sleep Disorders. Sleep. 2007;30:1445-59.
- 37. Drug Facts and Comparisons 4.0 [database on the Internet]. St. Louis: Wolters Kluwer Health, Inc.; 2013 [cited 2014 Feb 22]. Available from: http://online.factsandcomparisons.com.
- 38. McCracken JT, Biederman J, Greenhill LL, Swanson JM, McGough JJ, Spencer TJ, et al. Analog classroom assessment of a once-daily mixed amphetamine formulation, SLL381 (Adderall XR) in children with ADHD. J Am Acad Child Adolesc Psychology. 2003;426(6):673-83.
- 39. Pliszka SR, Browne RG, Olvera RL, Wynne SK. A double-blind, placebo controlled study of Adderall and methylphenidate in the treatment of attention-deficit/hyperactivity disorder. J Am Acad Child Adolesc Psychiatry. 2000;39(5):619-26.
- Pelham WE, Aronof HR, Midlam JL, Shapiro CJ, Gnagy EM, Chronis AM, et al. A comparison of Ritalin and Adderall; efficacy and time course in children with attention hyperactivity deficit disorder. Pediatrics. 1999;103:e43.
- 41. Faraone SV, Biederman J, Roe C. Comparative efficacy of Adderall and methylphenidate in attention-deficit/hyperactivity disorder: a meta-analysis. J Clin Psychopharmacol. 2002;22(5):468-73.
- Biederman J, Lopez FA, Boellner SW, Chandler MC. A randomized, double blind, placebo controlled parallel group study of SLI381 (Adderall XR) in children with attention-deficit/hyperactivity disorder. Pediatrics. 2002;110:258-66.
- Goodman DW, Ginsberg L, Weisler, RH, Cutler AJ, Hodgkins P. An Interim Analysis of the Quality of Life, Effectiveness, Safety, and Tolerability (QU.E.S.T.) Evaluation of Mixed Amphetamine Salts Extended Release in Adults With ADHD. CNS Spectr. 2005;10(Suppl 20):26-34.
- 44. Biederman J, Heiligenstein JH, Faries DE, Galil N, Dittmann R, Emslie GJ, et al. Atomoxetine ADHD Study Group. Efficacy of atomoxetine vs placebo in school-age girls with attention-deficit/hyperactivity disorder. Pediatrics. 2002;110(6):e75.
- 45. Durell TM, Adler LA, Williams DW, Deldar A, McGough JJ, Glaser PE, et al. Atomoxetine treatment of attentiondeficit/hyperactivity disorder in young adults with assessment of functional outcomes: a randomized, double-blind, placebocontrolled clinical trial. J Clin Psychopharmacol. 2013 Feb;33(1):45-54.





- 46. Michelson D, Faries D, Wernicke J, Kelsey D, Kendrick K, Sallee FR, et al. Atomoxetine in the treatment of children and adolescents with attention deficit, hyperactivity disorder: A randomized, placebo controlled, dose response study. Pediatrics. 2001;108(5):e83.
- 47. Kratochvil CJ, Vaughan BS, Stoner JA, Daughton JM, Lubberstedt BD, Murray DW, et al. A double-blind, placebo-controlled study of atomoxetine in young children with ADHD. Pediatrics. 2011;127:e862-8.
- 48. Spencer T, Heiligenstein JH, Biederman J, Faries DE, Kratochvil CJ, Conners CK, et al. Results from two proof-of-concept, placebo-controlled studies of atomoxetine in children with attention-deficit/hyperactivity disorder. J Clin Psychiatry. 2002;63:1140-7.
- 49. Dittmann RW, Schacht A, Helsberg K, Schneider-Fresenius C, Lehmann M, Lehmkuhl G, et al. Atomoxetine vs placebo in children and adolescents with attention-deficit/hyperactivity disorder and comorbid oppositional defiant disorder: a double-blind, randomized, multicenter trial in Germany. J Child Adolesc Psychopharmacol. 2011;21:97-110.
- Hammerness P, Doyle R, Kotarski M, Georgiopoulos A, Joshi G, Zeitlin S, et al. Atomoxetine in children with attention-deficit hyperactivity disorder with prior stimulant therapy: a prospective open-label study. Eur Child Adolesc Psychiatry. 2009;18:493-8
- 51. Adler LA, Spencer TJ, Williams DW, Moore RJ, Michelson D. Long-term, open-label safety and efficacy of atomoxetine in adults with ADHD: final report of a four-year study. J Atten Disord. 2008;12:248-53.
- 52. Biederman J, Wigal SB, Spencer TJ, McGough JJ, Mays DA. A post hoc subgroup analysis of an 18-day randomized controlled trial comparing the tolerability and efficacy of mixed amphetamine salts extended release and atomoxetine in schoolage girls with attention-deficit/hyperactivity disorder. Clin Ther. 2006;28(2):280–93.
- 53. Kemner JE, Starr HL, Ciccone PE, Hooper-Wood CG, Crockett RS. Outcomes of OROS methylphenidate compared to atomoxetine in children with ADHD: a multicenter, randomized prospective study. Adv Ther. 2005 Sep-Oct;22(5):498-512.
- 54. Newcorn JH, Kratochvil CJ, Allen AJ, Casat CD, Ruff DD, Moore RJ, et al. Atomoxetine and osmotically released methylphenidate for the treatment of attention deficit hyperactivity disorder: acute comparison and differential response. Am J Psychiatry. 2008:165:721-30.
- 55. Starr HL, Kemner J. Multicenter, randomized, open-label study of OROS methylphenidate vs atomoxetine: treatment outcomes in African-American children with ADHD. J Natl Med Assoc. 2005 Oct;97(10 Suppl):11S-16S.
- Wang Y, Zheng Y, Du Y, Song DH, Shin YJ, Cho SC, et al. Atomoxetine vs methylphenidate in pediatric outpatients with attention deficit hyperactivity disorder: a randomized, double-blind comparison trial. Aust N Z J Psychiatry. 2007 Mar;41(3):222-30
- 57. Kratochvil CJ, Heiligenstein JH, Dittmann R, Spencer TJ, Biederman J, Wernicke J, et al. Atomoxetine and methylphenidate treatment in children with ADHD: a prospective, randomized, open-label trial. J Am Acad Child Adolesc Psychiatry. 2002;41(7):776-84.
- 58. Sutherland SM, Adler LA, Chen C, Smith MD, Feltner DE. An 8-week, randomized controlled trial of atomoxetine, atomoxetine plus buspirone, or placebo in adults with ADHD. J Clin Psychiatry 2012 Jan 10.
- 59. Ni HC, Lin YJ, Gau SS M D Ph D, Huang HC, Yang LK. An Open-Label, Randomized Trial of Methylphenidate and Atomoxetine Treatment in Adults With ADHD. J Atten Disord. 2013 Mar 8. [Epub ahead of print].
- 60. Sutherland SM, Adler LA, Chen C, Smith MD, Feltner DE. An eight-week, randomized controlled trial of atomoxetine, atomoxetine plus buspirone, or placebo in adults with ADHD. J Clin Psychiatry. 2012 Apr;73(4):445-50.
- 61. Prasad S, Harpin V, Poole L, Zeitlin H, Jamdar S, Puvanendran K; The SUNBEAM Study Group. A multi-center, randomized, open-label study of atomoxetine compared to standard current therapy in UK children and adolescents with attention-deficit/hyperactivity disorder (ADHD). Curr Med Res Opin. 2007 Feb;23(2):379-94.
- 62. Cheng JYW, Chen RYL, Ko JSN, Ng EML. Efficacy and safety of atomoxetine for attention-deficit/hyperactivity disorder in children and adolescents-meta-analysis and meta-regression analysis. Psychopharmacology. 2007;194:197-209.
- 63. Hazell PL, Stuart JE. A randomized controlled trial of clonidine added to psychostimulant medication for hyperactive and aggressive children. J Am Acad Child Adolesc Psychiatry. 2003;42:886-94.
- 64. Jain R, Segal S, Kollins SH, Khayrallah M. Clonidine extended-release tablets for pediatric patients with attention-deficit/hyperactivity disorder. J Am Acad Child Adolesc Psychiatry. 2011;50:171-9.
- 65. Kollins ŚH, Jain R, Brams M, Segal S, Findling RL, Wigal ŚB, et al. Clonidine extended-release tablets as add-on therapy to psychostimulants in children and adolescents with ADHD. Pediatrics. 2011;127:e1406-13.
- 66. Wigal S, Swanson JM, Feifel D, Sangal RB, Elia J, et al. A double-blind, placebo-controlled trial of dexmethylphenidate hydrochloride and d,l-threo-methylphenidate hydrochloride in children with attention-deficit/hyperactivity disorder. J Am Acad Adolesc Psychiatry. 2004;43(11):1406-14.
- 67. Greenhill LL, Muniz R, Ball RR, Levine A, Pestreich L, et al. Efficacy and safety of dexmethylphenidate extended-release capsules in children with attention-deficit/hyperactivity disorder. J Am Acad Child Adolesc Psychiatry. 2006;45(7):817-23.
- 68. Spencer TJ, Adler LA, McGough JJ, Muniz R, Jiang H, et al. Efficacy and safety of dexmethylphenidate extended-release capsules in adults with attention-deficit/hyperactivity disorder. Biol Psychiatry. 2007;61:1380-7.
- Adler LA, Spencer T, McGough JJ, Jiang H, Muniz R. Long-term effectiveness and safety of dexmethylphenidate extendedrelease capsules in adult ADHD. J Atten Disord. 2009;12:449-59.
- 70. Brams M, Turnbow J, Pestreich L, Giblin J, Childress A, McCague K, et al. A randomized, double-blind study of 30 vs 20 mg dexmethylphenidate extended-release in children with attention-deficit/hyperactivity disorder. J Clin Psychopharmacol. 2012 Oct;32(5):637-44.
- 71. Stein MA, Waldman ID, Charney E, Aryal S, Sable C, Gruber R, et al. Dose effects and comparative effectiveness of extended release dexmethylphenidate and mixed amphetamine salts. J Child Adolesc Psychopharmacol 2011;21:581-8.
- 72. Muniz R, Brams M, Mao A, McCague K, Pestreich L, Silva R. Efficacy and safety of extended-release dexmethylphenidate compared to d,l-methylphenidate and placebo in the treatment of children with attention-deficit/hyperactivity disorder: a 12-hour laboratory classroom study. J Child Adolesc Psychopharmacol. 2008;18:248-56.
- 73. Scahill L, Chappell PB, Kim YS, Schultz RT, Katsovich L, Shepherd E, et al. A placebo-controlled study of guanfacine in the treatment of children with tic disorders and attention deficit hyperactivity disorder. Am J Psychiatry. 2001;158:1067-74.





- 74. Kollins SH, López FA, Vince BD, Turnbow JM, Farrand K, Lyne A, et al. Psychomotor functioning and alertness with guanfacine extended release in subjects with attention-deficit/hyperactivity disorder. J Child Adolesc Psychopharmacol. 2011;21:111-20.
- 75. Sallee FR, McGough J, Wigal T, Donahue J, Lyne A, Biederman J, et al. Guanfacine extended release in children and adolescents with attention-deficit/hyperactivity disorder: a placebo-controlled trial. J Am Acad Child Adolesc Psychiatry. 2009;48:155-65.
- 76. Sallee FR, Lyne A, Wigal T, McGough JJ. Long-term safety and efficacy of guanfacine extended release in children and adolescents with attention-deficit/hyperactivity disorder. J Child Adolesc Psychopharmacol. 2009;19:215-26.
- 77. Sallee FR, Kollins SH, Wigal TL. Efficacy of guanfacine extended-release in the treatment of combined and inattentive only subtypes of attention-deficit/hyperactivity disorder. J Child Adolesc Psychopharmacol. 2012 June;22(3):206-14.
- 78. Connor DF, Findling RL, Kollins SH, et al. Effects of guanfacine extended release on oppositional symptoms in children aged six-12 years with attention-deficit hyperactivity disorder and oppositional symptoms: a randomized, double-blind, placebo-controlled trial. CNS Drugs. 2010;24:755-68.
- Biederman J, Melmed RD, Patel A, McBurnett K, Konow J, Lyne A, et al. A randomized, double-blind, placebo-controlled study
  of guanfacine extended release in children and adolescents with attention-deficit/hyperactivity disorder. Pediatrics.
  2008;121:e73-84.
- 80. Biederman J, Melmed RD, Patel A, McBurnett K, Donahue J, Lyne A. Long-term, open-label extension study of guanfacine extended release in children and adolescents with ADHD. CNS Spectr. 2008;13:1047-55.
- 81. Spencer TJ, Greenbaum M, Ginsberg LD, Murphy WR. Safety and effectiveness of coadministration of guanfacine extended release and psychostimulants in children and adolescents with attention-deficit/hyperactivity disorder. J Child Adolesc Psychopharmacol. 2009;19:501-10.
- 82. Wilens TE, Bukstein O, Brams M, Cutler AJ, Childress A, Rugino T, et al. A controlled trial of extended-release guanfacine and psychostimulants for attention-deficit/hyperactivity disorder. J Am Acad Child Adolesc Psychiatry. 2012;51:74-85.
- 83. Faraone SV, Glatt SJ. Effects of extended-release guanfacine on ADHD symptoms and sedation-related adverse events in children with ADHD. J Atten Disord. 2010;13:532-8.
- 84. Alder LA, Dirks B, Deas PF, Raychaudhuri A, Dauphin MR, Lasser RA, et al. Lisdexamfetamine dimesylate in adults with attention-deficit/hyperactivity disorder who report clinically significant impairment in executive function: results from a randomized, double-blind, placebo-controlled study. J Clin Psychiatry. 2013;74(7):694-702.
- 85. Babcock T, Dirks B, Adeyi B, Scheckner B. Efficacy of lisdexamfetamine dimesylate in adults with attention-deficit/hyperactivity disorder previously treated with amphetamines: analyses from a randomized, double-blind, multicenter, placebo-controlled titration study. BMC Pharmacology and Toxicology. 2012;13:18.
- 86. Biederman J, Krishnan S, Zhang Y, McCough JJ, Findling RL. Efficacy and tolerability of lisdexamfetamine dimesylate (NRP-104) in children with attention-deficit/hyperactivity disorder: A phase III, randomized, multicenter, double-blind, parallel-group study. Clin Ther. 2007;29:450–63.
- 87. Biederman J, Boellner SW, Childress A, Lopez FA, Krishnan S, et al. Lisdexamfetamine dimesylate and mixed amphetamine salts extended-release in children with ADHD: A double-blind, placebo-controlled, crossover analog classroom study. Biol Psychiatry. 2007;62(9):970-6.
- 88. Brams M, Weisler R, Findling RL, Gasior M, Hamdani M, Ferreira-Cornweel MC, et al. Maintenance of efficacy of lisdexamfetamine dimesylate in adults with attention-deficit/hyperactivity disorder: randomized withdrawal design. J Clin Psychiatry. 2012;73(7):977-83.
- 89. Coghill D, Banaschewski T, Lecendreux M, Soutullo C, Johnson M, Zuddas A, et al. European, randomized, phase 3 study of lisdexamfetamine dimesylate in children and adolescents with attention-deficit/hyperactivity disorder. Eur Neuropsychopharmacol. 2013 Jan 14. [Epub ahead of print].
- Findling RL, Childress AC, Cutler AJ, Gasior M, Hamdani M, Ferreira-Cornwell MC, et al. Efficacy and safety of lisdexamfetamine dimesylate in adolescents with attention-deficit/hyperactivity disorder. J Am Acad Child Adolesc Psychiatry. 2011;50:395-405.
- 91. Findling RL, Childress AC, Krishnan S, McGough JJ. Long-term effectiveness and safety of lisdexamfetamine dimesylate in school-aged children with attention-deficit/hyperactivity disorder. CNS Spect. 2008;13:614-20.
- 92. Jain R, Babcock T, Burtea T, Dirks B, Adeyi B, Scheckner B, et al. Efficacy and safety of lisdexamfetamine dimesylate in children with attention deficit/hyperactivity disorder and recent methylphenidate use. Adv Ther. 2013;30:472-86.
- Weisler R, Young J, Mattingly G, Gao J, Squires L, Adler L, et al. Long-term safety and effectiveness of lisdexamfetamine dimesylate in adults with attention-deficit/hyperactivity disorder. CNS Spectr. 2009;14:573-85.
- 94. Mattingly G, Weisler R, Dirks B, Babcock T, Adeyi B, Scheckner B, et al. Attention deficit hyperactivity disorder subtypes and symptom response in adults treated with lisdexamfetamine dimesylate. Innov Clin Neurosci. 2012;9(5-6):22-30.
- 95. Wigal SB, Wigal T, Schuck S, Brams M, Williamson D, Armstrong RB, et al. Academic, behavioral, and cognitive effects of OROS® methylphenidate on older children with attention-deficit/hyperactivity disorder. J Child Adolesc Psychopharmacol. 2011;21:121-31.
- 96. Casas M, Rösler M, Sandra Kooij JJ, Ginsberg Y, Ramos-Quiroga JA, Heger S, et al. Efficacy and safety of prolonged-release OROS methylphenidate in adults with attention deficit/hyperactivity disorder: A 13-week, randomized, double-blind, placebo-controlled, fixed-dose study. World J Biol Psychiatry. 2011 Nov 22.
- 97. Wigal SB, Childress AC, Belden HW, Berry SA. NWP06, an Extended-Release Oral Suspension of Methylphenidate, Improved Attention-Deficit/Hyperactivity Disorder Symptoms Compared to Placebo in a Laboratory Classroom Study. J Child Adolesc Psychopharmacol. 2013 Feb;23(1):3-10.
- 98. Wilens TE. Biederman J. Lerner M. Concerta Study Group. Effects of once-daily osmotic-release methylphenidate on blood pressure and heart rate in children with attention-deficit/hyperactivity disorder: results from a one-year follow-up study. Journal of Clinical Psychopharmacology. 2004; 24(1):36-41.





- 99. Mattos P, Louzã MR, Palmini AL, et al. A Multicenter, Open-Label Trial to Evaluate the Quality of Life in Adults With ADHD Treated With Long-Acting Methylphenidate (OROS MPH): Concerta Quality of Life (CONQoL) Study. J Atten Disord. 2012 Feb 14. [Epub ahead of print].
- 100. Cox DJ, Merkel RL, Moore M, Thorndike F, Muller C, Kovatchev B. Relative benefits of stimulant therapy with OROS methylphenidate vs mixed amphetamine salts extended release in improving the driving performance of adolescent drivers with attention-deficit/hyperactivity disorder. Pediatrics. 2006 Sep;118(3):e704-10.
- 101. Yang L, Cao Q, Shuai L, Li H, Chan RC, Wang Y. Comparative study of OROS-MPH and atomoxetine on executive function improvement in ADHD: a randomized controlled trial. Int J Neuropsychopharmacol. 2011 Oct 21:1-12. [Epub ahead of print].
- 102. Wolraich ML, Greenhill LL, Pelham W, Swanson J, Wilens T, Palumbo D, et al. Randomized, controlled trial of OROS methylphenidate once a day in children with attention-deficit/hyperactivity disorder. Pediatrics. 2001;108:883-92.
- 103. Pelham WE, Gnagy EM, Burrows-Maclean L, Williams A, Fabiano GA, Morrisey SM, et al. Once-a-day Concerta methylphenidate vs three times daily methylphenidate in laboratory and natural settings. Pediatrics. 2001;107:e105.
- 104. Gau SS, Shen HY, Soong WT, Gau CS. An open-label, randomized, active-controlled equivalent trial of osmotic release oral system methylphenidate in children with attention-deficit/hyperactivity disorder in Taiwan. J Child Adolesc Psychopharmacol. 2006 Aug; 16(4): 441-55.
- 105. Lopez F, Silva R, Pestreich L, Muniz R. Comparative efficacy of two once daily methylphenidate formulations (Ritalin LA and Concerta) and placebo in children with attention deficit hyperactivity disorder across the school day. Paediatr Drugs. 2003;5(8):545-55.
- 106. Swanson JM, Wigal SB, Wigal T, Sonuga-Barke E, Greenhill LL, Biederman J, et al. A comparison of one-daily extendedrelease methylphenidate formulations in children with attention-deficit/hyperactivity disorder in the laboratory school (the Comacs study). Pediatrics. 2004;113:e206-16.
- 107. Silva R, Muniz R, Pestreich LK, Brams M, Childress A, Lopez FA. Efficacy of two long-acting methylphenidate formulations in children with attention- deficit/hyperactivity disorder in a laboratory classroom setting. J Child Adolesc Psychopharmacol. 2005 Aug:15(4):637-54.
- 108. Jahromi LB, Kasari CL, McCracken JT, Lee LS, Aman MG, McDougle CJ, Scahill L, Tierney E, Arnold LE, Vitiello B, Ritz L, Witwer A, Kustan E, Ghuman J, Posey DJ. Positive effects of methylphenidate on social communication and self-regulation in children with pervasive developmental disorders and hyperactivity. J Autism Dev Disord. 2009;39:395-404.
- 109. Spencer TJ, Mick E, Surman CB, Hammerness P, Doyle R, Aleardi M, et al. A randomized, single-blind, substitution study of OROS methylphenidate (Concerta) in ADHD adults receiving immediate release methylphenidate. J Atten Disord. 2011;15:286-94.
- 110. Efron D, Jarman F, Barker M. Efficacy of methylphenidate and dextroamphetamine in children with attention hyperactivity disorder: a double blind crossover trial. Pediatrics. 1997;100:662-8.
- 111. Pelham WE, Greenslade KE, Vodde-Hamilton M, Murphy DA, Greenstein JJ, Gnagy EM, et al. Relative efficacy of long-acting stimulants on children with attention deficit-hyperactivity disorder: a comparison of standard methylphenidate, sustainedrelease methylphenidate, sustained-release dextroamphetamine, and pemoline. Pediatrics. 1990; 86:226-37.
- 112. Palumbo DR, Sallee FR, Pelham WE Jr, Bukstein OG, Daviss WB, McDermott MP. Clonidine for attention-deficit/hyperactivity disorder: 1. Efficacy and tolerability of outcomes. J Am Acad Child Adolesc Psychiatry. 2008;47:180-8.
- 113. Greenhill LL, Findling RL, Swanson JM; ADHD Study Group. A double-blind, placebo-controlled study of modified-release methylphenidate in children with attention-deficit/hyperactivity disorder. Pediatrics. 2002;109:e39.
- 114. McGough JJ, Wigal SB, Abikoff H, Turnbow JM, et al. A randomized, double-blind, placebo-controlled, laboratory classroom assessment of methylphenidate transdermal system. J of Att Dis. 2006;9(3):476-85.
- 115. Pelham WE, Manos MJ, Ezzell CE, Tresco KE, et al. A dose-ranging study of methylphenidate transdermal system in children with ADHD. J Am Acad Adolesc. 2005;44(6):522-9.
- 116. Pelham WE, Burrows-MacLean L, Gnagy EM, Fabiano GA, et al. Transdermal methylphenidate, behavioral, and combined treatment for children with ADHD. Exp Clin Psychopharmacology. 2005;13:111-26.

  117. Faraone SV, Glatt SJ, Bukstein OG, Lopez FA, Arnold LE, Findline RL. Effects of once-daily oral and transdermal
- methylphenidate on sleep behavior of children with ADHD. J Atten Disord. 2009; 12:308-15.
- 118. Findling RL, Bukstein OG, Melmed RD, López FA, Sallee FR, Arnold LE, Pratt RD. A randomized, double-blind, placebocontrolled, parallel-group study of methylphenidate transdermal system in pediatric patients with attention-deficit/hyperactivity disorder. J Clin Psychiatry. 2008;69:149-59.
- 119. Chou WJ, Chen SJ, Chen YS, Liang HY, Lin CC, Tang CS, et al. Remission in children and adolescents diagnosed with attention-deficit/hyperactivity disorder via an effective and tolerable titration scheme for osmotic release oral system methylphenidate. J Child Adolesc Psychopharmacol. 2012 Jun;22(3):215-25.
- 120. Faraone SV, Bierderman J, Spencer TJ, Aleardi M. Comparing the Efficacy of Medications for ADHD Using Meta-analysis. MedGenMed. 2006;8(4):4.
- 121. Schelleman H, Bilker WB, Strom BL, Kimmel SE, Newcomb C, Guevara JP, et al. Cardiovascular events and death in children exposed and unexposed to ADHD agents. Pediatrics. 2011;127:1102-10.
- 122. Olfson M, Huang C, Gerhard T, Winterstein AG, Crystal S, Allison PD, et al. Stimulants and cardiovascular events in youth with attention-deficit/hyperactivity disorder. J Am Acad Child Adolesc Psychiatry. 2012;51:147-56.
- 123. Schelleman H, Bilker WB, Kimmel SE, Daniel GW, Newcomb C, Guevara JP, et al. Methylphenidate and risk of serious cardiovascular events in adults. Am J Psychiatry. 2012;169:178-85.
- 124. Hanwella R, Senanayake M, de Silva V. Comparative efficacy and acceptability of methylphenidate and atomoxetine in treatment of attention deficit hyperactivity disorder in children and adolescents: a meta-analysis. BMC Psychiatry. 2011;11:176.
- 125. Bloch MH, Panza KE, Landeros-Weisenberger A, Leckman JF. Meta-analysis: treatment of attention-deficit/hyperactivity disorder in children with comorbid tic disorders. J Am Acad Child Adolesc Psychiatry. 2009;48:884-93.
- 126. Harsh JR, Hayduk R, Rosenberg R, Wesnes KA, Walsh JK, Arora S, et al. The efficacy and safety of armodafinil as treatment for adults with excessive sleepiness associated with narcolepsy. Curr Med Res Opin. 2006;22:761-74.





- 127. No authors listed. Randomized trial of modafinil for the treatment of pathological somnolence in narcolepsy. US Modafinil in Narcolepsy Multicenter Study Group. Ann Neurol. 1998 Jan;43(1):88-97.
- 128. No authors listed. Randomized trial of modafinil as a treatment for the excessive daytime somnolence of narcolepsy: US Modafinil in Narcolepsy Multicenter Study Group. Neurology. 2000 Mar 14;54(5):1166-75.
- 129. Broughton RJ, Felming JAE, George CF, Hill JD, Kryger MH, Moldofsky H, et al. Randomized, double blind, placebo controlled crossover trial of modafinil in the treatment of excessive daytime sleepiness in narcolepsy. Neurology. 1997;49:444-51.
- 130. Billiard M, Besset A, Montplaisir J, Laffont F, Goldenberg F, Weill JS, et al. Modafinil: A double-blind multicenter study. Sleep. 1994;17(8):S107-12.
- 131. Boivin DB, Montplasir J, Petit D, Lambert C, Lubin C. Effects of modafinil on symptomatology of human narcolepsy. Clin Neuropharmaco. 1993;16:46-53.
- 132. Thorpy MJ, Schwartz JR, Kovacevic-Ristanovic R, Hayduk R. Initiating treatment with modafinil for control of excessive daytime sleepiness in patients switching from methylphenidate: an open label safety study. Psychopharmacology. 2003:167:380-5.
- 133. No authors listed. U.S. Xyrem Multicenter Study Group. Sodium oxybate demonstrates long-term efficacy for the treatment of cataplexy in patients with narcolepsy. Sleep Med. 2004;5:119-23.
- 134. No authors listed. Xyrem International Study Group. A double-blind, placebo-controlled study demonstrates sodium oxybate is effective for the treatment of excessive daytime sleepiness in narcolepsy. J Clin Sleep Med. 2005;1:391-7.
- 135. No authors listed. Xyrem International Study Group. Further evidence supporting the use of sodium oxybate for the treatment of cataplexy: a double-blind, placebo-controlled study in 228 patients. Sleep Med. 2005;6:415-21.
- 136. Black J, Pardi D, Hornfeldt CS, Inhaber N. The nightly use of sodium oxybate is associated with a reduction in nocturnal sleep disruption: a double-blind, placebo-controlled study in patients with narcolepsy. J Clin Sleep Med. 2010;6:596-602.
- 137. Weaver TE, Cuellar N. A randomized trial evaluating the effectiveness of sodium oxybate therapy on quality of life in narcolepsy. Sleep. 2006;29:1189-94.
- 138. Wang YG, Swick TJ, Carter LP, Thorpy MJ, Benowitz NL. Safety overview of postmarketing and clinical experience of sodium oxybate (Xyrem): abuse, misuse, dependence, and diversion. J Clin Sleep Med. 2009;5:365-71.
- 139. Black J, Houghton WC. Sodium oxybate improves excessive daytime sleepiness in narcolepsy. Sleep. 2006;29:939-46.
- 140. Black J, Pardi D, Hornfeldt CS, Inhaber N. The nightly administration of sodium oxybate results in significant reduction in the nocturnal sleep disruption of patients with narcolepsy. Sleep Med. 2009;10:829-35.
- 141. Hirshkowitz M, Black JE, Wesnes K, Niebler G, Arora S, Roth T. Adjunct armodafinil improves wakefulness and memory in obstructive sleep apnea/hypopnea syndrome. Respir Med. 2007;101:616-27.
- 142. Roth T, White D, Schmidt-Nowara W, Wesnes KA, Niebler G, Arora S, et al. Effects of armodafinil in the treatment of residual excessive sleepiness associated with obstructive sleep apnea/hypopnea syndrome: a 12-week, multicenter, double-blind, randomized, placebo-controlled study in CPAP-adherent adults. Clin Ther. 2006;28:689-706.
- 143. Krystal AD, Harsh JR, Yang R, Rippon GA, Lankford DA. A double-blind, placebo-controlled study of armodafinil for excessive sleepiness in patients with treated obstructive sleep apnea and comorbid depression. J Clin Psychiatry. 2010;71:32-40.
- 144. Black JE, Hirshkowitz M. Modafinil for treatment of residual excessive sleepiness in nasal continuous positive airway pressure-treated obstructive sleep apnea/hypopnea syndrome. Sleep. 2005;28(4):464-71.
- 145. Weaver TE, Chasens ER, Arora S. Modafinil improves functional outcomes in patients with residual excessive sleepiness associated with CPAP treatment. J Clin Sleep Med. 2009;5:499-505.
- 146. Williams SC, Marshall NS, Kennerson M, Rogers NL, Liu PY, Grunstein RR. Modafinil effects during acute continuous positive airway pressure withdrawal: a randomized crossover double-blind placebo-controlled trial. Am J Respir Crit Care Med. 2010;181:825-31.
- 147. Czeisler CA, Walsh JK, Wesnes KA, Arora S, Roth T. Armodafinil for treatment of excessive sleepiness associated with shift work disorder: a randomized controlled study. Mayo Clin Proc. 2009;84:958-72.
- 148. Tembe DV, Dhavale A, Desai H, Mane DN, Raut SK, Dhingra G, et al. Armodafinil vs modafinil in patients of excessive sleepiness associated with shift work sleep disorder: A randomized double blind multicentric clinical trial. Neurol Res Int. 2011;2011:514351.
- 149. Erman MK, Yang R, Seiden DJ. The effect of armodafinil on patient-reported functioning and quality of life in patients with excessive sleepiness associated with shift work disorder: a randomized, double-blind, placebo-controlled trial. Prim Care Companion CNS Disord. 2012;14(4).
- 150. Erman MK, Seiden DJ, Yang R, Dammerman R. Efficacy and tolerability of armodafinil: effect on clinical condition late in the shift and overall functioning of patients with excessive sleepiness associated with shift work disorder. J Occup Environ Med. 2011 Dec;53(12):1460-5.
- 151. Czeisler CA, Walsh JK, Roth T, Hughes RJ, Wright KP, et al. Modafinil for excessive sleepiness associated with Shift-Work Sleep disorder. N Engl J Med. 2005;353:476-86.
- 152. Black JE, Hull SG, Tiller J, Yang R, Harsh JR. The long-term tolerability and efficacy of armodafinil in patients with excessive sleepiness associated with treated obstructive sleep apnea, shift work disorder, or narcolepsy: an open-label extension study. J Clin Sleep Med. 2010;6:458-66.
- 153. Schwartz JR, Khan A, McCall WV, Weintraub J, Tiller J. Tolerability and efficacy of armodafinil in naïve patients with excessive sleepiness associated with obstructive sleep apnea, shift work disorder, or narcolepsy: a 12-month, open-label, flexible-dose study with an extension period. J Clin Sleep Med. 2010;6:450-7.
- 154. Jean-Pierre P, Morrow GR, Roscoe JA, Heckler C, Mohile S, Janelsins M, et al. A phase three randomized, placebo-controlled, double-blind, clinical trial of the effect of modafinil on cancer-related fatigue among 631 patients receiving chemotherapy: a University of Rochester Cancer Center Community Clinical Oncology Program Research base study. Cancer. 2010;116:3513-20
- 155. Orlikowski D, Chevret S, Quera-Salva MA, Laforet P, Lofaso F, Verschueren A, et al. Modafinil for the treatment of hypersomnia associated with myotonic muscular dystrophy in adults: a multicenter, prospective, randomized double-blind, placebo-controlled, four-week trial. Clin Ther. 2009;31:1795-73.





# Therapeutic Class Overview Inhaled Corticosteroids

## **Therapeutic Class**

Overview/Summary: The inhaled corticosteroids (ICSs) are Food and Drug Administration (FDA)-approved for the maintenance treatment of asthma as prophylactic therapy with beclomethasone (QVAR®), flunisolide (Aerospan®) and fluticasone propionate (Flovent Diskus®, Flovent HFA®) also being indicated for use in asthma patients who require systemic corticosteroid therapy. <sup>1-11</sup> These agents are effective in the treatment of asthma due to their wide range of inhibitory activities against multiple cell types (e.g., mast cells and eosinophils) and mediators (e.g., histamine and cytokines) involved in the asthmatic response. The ICSs exert their anti-inflammatory effects by binding to glucocorticoid receptors with a subsequent activation of genes involved in the anti-inflammatory processes as well as an inhibition of pro-inflammatory genes involved in the asthmatic response. Inflammation is also a component of chronic obstructive pulmonary disease (COPD) pathogenesis; however, no single-entity ICS has been FDA-approved for use in COPD. <sup>1-10</sup> Although ICSs exert their therapeutic effects through identical mechanisms of action, they differ in their potency, dosing schedules, and dosage form availability. Clinical trials comparing ICSs of varying potencies have shown that those of higher potencies do not demonstrate greater clinical efficacy than those of lower potencies when administered at equipotent doses and have not demonstrated any major differences in clinical efficacy between the available ICSs. <sup>12-67</sup> Currently, only budesonide nebulizer suspension is available generically.

Table 1. Current Medications Available in Therapeutic Class<sup>1-10</sup>

Generic Name (Trade Name)	Food and Drug Administration Approved Indications	Dosage Form/Strength	Generic Availability
Beclomethasone (QVAR®)	Maintenance Treatment of Asthma as Prophylactic Therapy <sup>¶</sup> ; Treatment of Asthma Patients Requiring Systemic Corticosteroid Therapy <sup>¶</sup>	Inhalation aerosol (HFA inhaler, metered dose): 40 µg 80 µg	1
Budesonide (Pulmicort Flexhaler <sup>®</sup> , Pulmicort Respules <sup>®*</sup> )	Maintenance Treatment of Asthma as Prophylactic Therapy <sup>†,‡</sup>	Dry powder for inhalation (inhaler, breath activated, metered dose): 90 µg 180 µg Suspension for inhalation (nebulizer): 0.25 mg/2 mL 0.5 mg/2 mL 1 mg/2 mL	а
Ciclesonide (Alvesco®)	Maintenance Treatment of Asthma as Prophylactic Therapy <sup>§</sup>	Inhalation aerosol (HFA inhaler, metered dose): 80 µg 160 µg	-
Flunisolide (Aerospan <sup>®</sup> )	Maintenance Treatment of Asthma as Prophylactic Therapy <sup>#</sup> ; Treatment of Asthma Patients Requiring Systemic Corticosteroid Therapy <sup>#</sup>	Inhalation aerosol (HFA inhaler, metered dose): 80 µg	-
Fluticasone furoate	Maintenance Treatment of	Aerosol powder (breath	-





Generic Name (Trade Name)	Food and Drug Administration Approved Indications	Dosage Form/Strength	Generic Availability
(Arnuity Ellipta®)	Asthma as Prophylactic Therapy <sup>§</sup>	activated inhaler): 100 µg 200 µg	
Fluticasone propionate (Flovent Diskus <sup>®</sup> , Flovent HFA <sup>®</sup> )	Maintenance Treatment of Asthma as Prophylactic Therapy <sup>  </sup> ; Treatment of Asthma Patients Requiring Systemic Corticosteroid Therapy <sup>  </sup>	Dry powder for inhalation (inhaler with blister pack; Flovent Diskus®): 50 µg 100 µg 250 µg  Inhalation aerosol (HFA inhaler, metered dose; Flovent HFA®): 44 µg 110 µg 220 µg	-
Mometasone furoate (Asmanex HFA <sup>®</sup> , Asmanex Twisthaler <sup>®</sup> )	Maintenance Treatment of Asthma as Prophylactic Therapy	Dry powder for inhalation (inhaler, metered dose; Asmanex Twisthaler®): 110 µg 220 µg  Inhalation powder (HFA inhaler, metered dose, breath activated; Asmanex HFA®):	-

<sup>\*</sup> Generic available in at least one dosage form or strength.

- Numerous placebo controlled trials have demonstrated the efficacy of inhaled corticosteroid agents in the treatment of asthma, and these agents are considered the most effective agents in the long-term management of the disease. The results of head-to-head trials directly comparing the inhaled corticosteroids products have not demonstrated one agent to be significantly more effective than another, regardless of the potency or dosage form of the inhaled corticosteroid agent used. 12-67
- FDA-approval for fluticasone furoate was based on the results of three dose-ranging trials and four confirmatory trials which included a total of 3,611 patients aged ≥12 years with various asthma severities. FEV<sub>1</sub> of 40 to 90% predicted and varied (or no) previous ICS use. 13-15,19-22 Pre-dose, prebronchodilator FEV<sub>1</sub> (primary endpoint) was significantly improved upon treatment with the FDAapproved doses of fluticasone furoate when compared to placebo in each of the seven clinical trials.
  - Fluticasone furoate also significantly improved percentage of rescue-free 24-hour periods and although statistical significance could not be determined in some cases, fluticasone furoate also improved symptom-free 24-hour periods over the course of the studies. 13-15,19-22

- According to Current Clinical Guidelines:
  - ICSs are the most potent and consistently effective long-term controller medications for asthma patients of all ages. These agents are recommended as first-line therapy for longterm control of persistent asthma symptoms in all age groups. Although ICSs reduce both





<sup>¶</sup> In patients five years of age and older.

<sup>†</sup> Pulmicort Flexhaler®: In patients six years of age and older.

<sup>‡</sup> Pulmicort Respules<sup>®</sup>: In patients 12 months to eight years of age.

<sup>§</sup> In patients 12 years of age and older.

In patients four years of age and older.

<sup>#</sup> In patients six years of age and older.

impairment and risk of asthma exacerbations, they do not appear to alter the progression or underlying severity of the disease. No ICS is recommended over another. 68,77

- The adverse effect on growth rate associated with these agents does appear to be dose dependant; however, it is not considered predictable. The effect on growth velocity appears to occur mainly in the first several months of treatment and is generally small and not progressive.
- For COPD: In patients with an FEV<sub>1</sub> <60% of the predicted value, regular treatment with ICS improves symptoms, lung function and quality of life as well as reduces exacerbations. However, long term therapy ICS as monotherapy is not recommended.<sup>72</sup>
- ICSs should be used as adjunctive agents to long-acting bronchodilators to decrease exacerbation frequency in patients with an FEV₁ ≤50% predicted and repeated exacerbations.73
- Other Key Facts:
  - None of the inhaled corticosteroid products are indicated for the relief of acute bronchospasm<sup>1-10</sup>
  - Currently, budesonide suspension for nebulization is the only generic product available within the therapeutic class.

- QVAR® [package insert]. Horsham (PA): Teva Respiratory LLC.; 2014 Jul.
- Pulmicort Flexhaler® [package insert]. Wilmington (DE): Astra-Zeneca; 2010 Jul.
- Pulmicort Respules® [package insert]. Wilmington (DE): Astra-Zeneca; 2010 Jul.
- Alvesco® [package insert]. Marlborough (MA): Sepracor Inc.; 2013 Jan.
- Aerospan® [package insert]. Marlborough (MA): Acton Pharmaceuticals Inc.; 2014 Sep.
- Arnuity Ellipta® [package insert]. Research Triangle Park (NC): GlaxoSmithKline; 2014 Nov.
- Flovent Diskus<sup>®</sup> [package insert]. Research Triangle Park (NC): GlaxoSmithKline; 2014 May.
- Flovent HFA® [package insert]. Research Triangle Park (NC): GlaxoSmithKline; 2014 Dec. Asmanex Twisthaler® [package insert]. Whitehouse Station (NJ): Merck & Co., Inc.; 2014 Apr.
- 10. Asmanex HFA® [package insert]. Whitehouse Station (NJ): Merck & Co., Inc.; 2014 Sep.
- 11. Micromedex® Healthcare Series [database on the Internet]. Greenwood Village (CO): Truven Health Analytics; Updated periodically [cited 2015 Jan 13]. Available from: http://www.thomsonhc.com/.
- 12. van den Berge M, Luijk B, Bareille P, Dallow N, Postma DS, Lammers JW. Prolonged protection of the new inhaled corticosteroid fluticasone furoate against AMP hyperresponsiveness in patients with asthma. Allergy. 2010 Dec;65(12):1531-5. doi: 10.1111/j.1398-9995.2010.02414.x.
- 13. Bleecker ER, Bateman ED, Busse WW, Woodcock A, Frith L, House KW, et al. Once-daily fluticasone furoate is efficacious in patients with symptomatic asthma on low-dose inhaled corticosteroids. Fluticasone furoate demonstrates efficacy in patients with asthma symptomatic on medium doses of inhaled corticosteroid therapy: an 8-week, randomised, placebo-controlled trial. Thorax. 2012 Jan;67(1):35-41. doi: 10.1136/thoraxjnl-2011-200308. Epub 2011 Aug 9.
- 14. Busse WW, Bleecker ER, Bateman ED, Lötvall J, Forth R, Davis AM, et al. Fluticasone furoate demonstrates efficacy in patients with asthma symptomatic on medium doses of inhaled corticosteroid therapy: an 8-week, randomised, placebocontrolled trial. Thorax. 2012 Jan;67(1):35-41. doi: 10.1136/thoraxjnl-2011-200308. Epub 2011 Aug 9.
- 15. Bateman ED, Bleecker ER, Lötvall J, Woodcock A, Forth R, Medley H et al. Dose effect of once-daily fluticasone furoate in persistent asthma: a randomized trial. Respir Med. 2012 May;106(5):642-50. doi: 10.1016/j.rmed.2012.01.004. Epub 2012 Feb
- 16. Woodcock A, Bateman ED, Busse WW, Lötvall J, Snowise NG, Forth R, et al. Efficacy in asthma of once-daily treatment with fluticasone furoate: a randomized, placebo-controlled trial. Respir Res. 2011 Oct 6;12:132. doi: 10.1186/1465-9921-12-132.
- 17. Woodcock A, Bleecker ER, Busse WW, Lötvall J, Snowise NG, Frith L, et al. Fluticasone furoate: once-daily evening treatment versus twice-daily treatment in moderate asthma. Respir Res. 2011 Dec 21;12:160. doi: 10.1186/1465-9921-12-160.
- 18. Medley H1, Orozco S, Allen A. Efficacy and safety profile of fluticasone furoate administered once daily in the morning or evening: a randomized, double-blind, double-dummy, placebo-controlled trial in adult and adolescent patients with persistent bronchial asthma. Clin Ther. 2012 Aug;34(8):1683-95. doi: 10.1016/j.clinthera.2012.06.024. Epub 2012 Jul 13.
- 19. Lötvall J, Bleecker ER, Busse WW, O'Byrne PM, Woodcock A, Kerwin EM, et al. Efficacy and safety of fluticasone furoate 100 µg once-daily in patients with persistent asthma: a 24-week placebo and active-controlled randomised trial. Respir Med. 2014 Jan;108(1):41-9. doi: 10.1016/j.rmed.2013.11.009. Epub 2013 Nov 19.
- 20. Bleecker ER, Lötvall J, O'Byrne PM, Woodcock A, Busse WW, Kerwin EM, et al. Fluticasone furoate-vilanterol 100-25 mcg compared with fluticasone furoate 100 mcg in asthma: a randomized trial. J Allergy Clin Immunol Pract. 2014 Sep-Oct;2(5):553-61. doi: 10.1016/j.jaip.2014.02.010. Epub 2014 Apr 24.
- 21. Woodcock A1, Lötvall J, Busse WW, Bateman ED, Stone S, Ellsworth A, et al. Efficacy and safety of fluticasone furoate 100 µg and 200 µg once daily in the treatment of moderate-severe asthma in adults and adolescents: a 24-week randomised study. BMC Pulm Med. 2014 Jul 9;14:113. doi: 10.1186/1471-2466-14-113.
- 22. O'Byrne PM, Bleecker ER, Bateman ED, Busse WW, Woodcock A, Forth R, et al. Once-daily fluticasone furoate alone or combined with vilanterol in persistent asthma. Eur Respir J. 2014 Mar;43(3):773-82. doi: 10.1183/09031936.00064513. Epub 2013 Oct 17.





- O'Byrne PM1, Woodcock A, Bleecker ER, Bateman ED, Lötvall J, Forth R, et al. Efficacy and safety of once-daily fluticasone furoate 50 mcg in adults with persistent asthma: a 12-week randomized trial. Respir Res. 2014 Aug 11;15:88. doi: 10.1186/s12931-014-0088-z.
- Busse WW, Bateman ED, O'Byrne PM, Lötvall J, Woodcock A, Medley H, et al. Once-daily fluticasone furoate 50 mcg in mildto-moderate asthma: a 24-week placebo-controlled randomized trial. Allergy. 2014 Nov;69(11):1522-30. doi: 10.1111/all.12480. Epub 2014 Aug 22.
- 25. Busse WW, Brazinsky S, Jacobson K, Stricker W, Schmitt K, Vanden Burgt J, et al. Efficacy response of inhaled beclomethasone dipropionate in asthma is proportional to dose and is improved by formulation with a new propellant. J Allergy Clin Immunol. 1999;104(6):1215-22.
- 26. Bronsky E, Korenblat P, Harris AG, Chen R. Comparative clinical study of inhaled beclomethasone dipropionate and triamcinolone acetonide in persistent asthma. Ann Allergy Asthma Immunol. 1998;90:295-302.
- Nathan RA, Nayak AS, Graft DF, Lawrence M, Picone FJ, Ahmed T, et al. Mometasone furoate: efficacy and safety in moderate asthma compared to beclomethasone dipropionate. Ann Allergy Asthma Immunol. 2001;86:203-10.
- 28. Bernstein DI, Berkowitz RB, Chervinsky P, Dvorin DJ, Finn AF, Gross GN, et al. Dose-ranging study of a new steroid for asthma: mometasone furoate dry powder inhaler. Respir Med. 1999;93:603-12.
- 29. van Aalderen WM, Price D, De Baets FM, Price J. Beclomethasone dipropionate extra fine aerosol vs fluticasone propionate in children with asthma. Respiratory Medicine. 2007;101:1585-93.
- 30. Sharek PJ, Bergman DA. The effect of inhaled steroids on the linear growth of children with asthma: a meta-analysis. Pediatrics. 2000;106(1):1-7.
- 31. Berkowitz R, Rachelefsky G, Harris AG, Chen R. A comparison of triamcinolone MDI with a built-in tube extended and beclomethasone dipropionate MDI in adult asthmatics. Chest. 1998;114:757-65.
- 32. Raphael GD, Lanier RQ, Baker J, Edwards L, Rickard K, Lincourt WR. A comparison of multiple doses of fluticasone propionate and beclomethasone dipropionate in subjects with persistent asthma. J Allergy Clin Immunol. 1999;103(5):796-803.
- 33. Tinkelman DG, Bronsky EA, Gross G, Schoenwetter WF, Spector SL. Efficacy and safety of budesonide inhalation powder (Pulmicort Turbuhaler®) during 52 weeks of treatment in adults and children with persistent asthma. J of Asthma. 2003;40(3):225-36.
- 34. Agertoft L, Pedersen S. Effect of long-term treatment with inhaled budesonide on adult height in children with asthma. NEJM. 2000;343:1064-9.
- 35. Rowe BH, Bota GW, Fabris L, Therrien SA, Milner RA, Jacono J. Inhaled budesonide in addition to oral corticosteroids to prevent asthma relapse following discharge from the emergency department. JAMA. 1999;281(22):2119-26.
- 36. Sheffer AL, Silverman M, Woolcock AJ, et al. Long-term safety of once-daily budesonide in patients with early-onset mild persistent asthma: results of the inhaled steroid treatment as regular therapy in early asthma (START) study. Ann Allergy Asthma Immunol. 2005;94(1):48-54.
- 37. Baker JW, Mellon M, Wald J, Welch M, Cruz-Rivera M, Walton-Bowen K. A multiple-dosing, placebo-controlled study of budesonide inhalation suspension given once or twice daily for treatment of persistent asthma in young children and infants. Pediatrics. 1999 Feb;103(2):414-21.
- 38. Corren J, Berkowitz R, Murray JJ, Prenner B. Comparison of once-daily mometasone furoate vs once-daily budesonide in patients with moderate persistent asthma. Int J Clin Pract. 2003;57(7):567-72.
- Vermeulen JH, Gyurkovits K, Rauer H, Engelstatter R. Randomized comparison of the efficacy and safety of ciclesonide and budesonide in adolescents with severe asthma. Respir Med. 2007;101:2182-91.
- von Berg A, Engelstätter R, Minic P, Sréckovic M, Garcia ML, Latoś T, et al. Comparison of the efficacy and safety of ciclesonide 160 μg once daily vs budesonide 400 μg once daily in children with asthma. Pediatr Allergy Immunol. 2007;18:391-400
- 41. Newhouse M, Knight A, Wang S, Newman K. Comparison of efficacy and safety between flunisolide/AeroChamber® and budesonide/Turbuhaler® in patients with moderate asthma. Ann Allergy Asthma Immunol. 2000;84:313-9.
- 42. Ferguson AC, Van Bever HP, Teper AM, Lasytsya O, Goldfrad CH, Whitehead PJ. A comparison of the relative growth velocities with budesonide and fluticasone propionate in children with asthma. Respiratory Medicine. 2007;101:118-29.
- 43. Ferguson AC, Spier S, Manjra A, Versteegh FG, Mark S, Zhang P. Efficacy and safety of high-dose inhaled steroids in children with asthma: A comparison of fluticasone propionate with budesonide. J Pediatr. 1999;134(4):422-7.
- Fitzgerald D, Van Asperen P, Mellis C, Honner M, Smith L, Ambler G. Fluticasone propionate 750 μg/day vs beclomethasone dipropionate 1500 μg/day: comparison of efficacy and adrenal function in pediatric asthma. Thorax. 1998;53(8):656-61.
- 45. Bousquet J, D'Urzo A, Hebert J, Barraza CH, Boulet LP, Suárez-Chacón R, et al. Comparison of the efficacy and safety of mometasone furoate dry powder inhaler to budesonide Turbuhaler<sup>®</sup>. Eur Respir J. 2000;16:808-16.
  46. Weiss KB, Liljas B, Schoenwetter W, Schatz M, Luce BR. Effectiveness of budesonide administered via dry-powder inhaler vs
- 46. Weiss KB, Liljas B, Schoenwetter W, Schatz M, Luce BR. Effectiveness of budesonide administered via dry-powder inhaler vs triamcinolone acetonide administered via pressurized metered-dose inhaler for adults with persistent asthma in managed care settings. Clinical Therapeutics. 2004;26(1):102-14.
- 47. Vogelmeier CF, Hering T, Lewin T, Sander P, Bethke TD. Efficacy and safety of ciclesonide in the treatment of 24,037 asthmatic patients in routine medical care. Respir Med. 2011 Feb;105(2):186-94.
- 48. Efficacy and safety of ciclesonide metered-dose inhaler in adults and adolescents with mild to moderate persistent asthma treated previously with inhaled steroids. Clinical Study Report 3030; Marlborough Mass: Sepracor Inc.
- Meltzer E, Korenblat P, Weinstein S, Noonan M, Karafilidis J. Efficacy and safety evaluation of ciclesonide in mild to moderate persistent asthma previously treated with inhaled corticosteroids [abstract]. Allergy & Asthma Proceedings. 2009;30(3):293-303.
- 50. Bateman E, Karpel J, Casale T, Wenzel S, Banerji D. Ciclesonide reduces the need for oral steroid use in adult patients with severe, persistent asthma. CHEST. 2006;129:1176-87.
- 51. Efficacy and safety of ciclesonide metered-dose inhaler in adults and adolescents with mild to moderate persistent asthma not treated with steroids. Clinical Study Report 3031; Marlborough Mass: Sepracor Inc.





- 52. Berger W, Kerwin E, Bernstein D, Pedinoff A, Bensch G, Karafilidis J. Efficacy and safety evaluation of ciclesonide in subjects with mild to moderate asthma not currently using inhaled corticosteroids [abstract]. Allergy & Asthma Proceedings. 2009;30(3):304-14.
- 53. Efficacy and safety of ciclesonide metered-dose inhaler in adults and adolescents with mild to moderate persistent asthma administered once-daily. Data on File. Clinical Study Report 321; Marlborough, Mass: Sepracor Inc.
- 54. Efficacy and safety of ciclesonide metered-dose inhaler in adults and adolescents with mild to moderate persistent asthma administered once-daily. Data on File. Clinical Study Report 322; Marlborough, Mass: Sepracor Inc.
- 55. Efficacy and safety of ciclesonide metered-dose inhaler MDI and fluticasone MDI in adults and adolescents with moderate to severe persistent asthma treated previously with inhaled steroids. Clinical Study Report 323/324; Marlborough Mass: Sepracor Inc.
- Nelson HS, Busse WW, deBoisblanc BP, Berger WE, Noonan MJ, Webb DR, et al. Fluticasone propionate powder: Oral
  corticosteroid-sparing effect and improved lung function and quality of life in patients with severe chronic asthma. J Allergy Clin
  Immunol. 1999;103(2 pt 1):267-75.
- 57. Condemi JJ, Chervinsky P, Goldstein MF, Ford LB, Berger WE, Ayars GH, et al. Fluticasone propionate powder administered through Diskhaler vs triamcinolone acetonide aerosol administered through metered-dose inhaler in patients with persistent asthma. J Allergy Clin Immunol. 1997;100(4):467-74.
- 58. Berend N, Kellett B, Kent N, Sly PD; Collaborative Study Group of the Australian Lung Foundation. Improved safety with equivalent asthma control in adults with chronic severe asthma on high-dose fluticasone propionate. Respirology. 2001;6(3):237-46.
- 59. Sheikh S, Goldsmith LJ, Howell L. Comparison of the efficacy of inhaled fluticasone propionate, 880 μg/day, with flunisolide, 1,500 μg/day, in moderate-to-severe persistent asthma. Ann Allergy Asthma Immunol. 1999;83:300-4.
- 60. Harnest U, Price D, Howes T, Sussman G. Comparison of mometasone furoate dry powder inhaler and fluticasone propionate dry powder inhaler in patients with moderate to severe persistent asthma requiring high-dose inhaled corticosteroid therapy: findings from a non inferiority trial. Journal of Asthma. 2008;45:215-20.
- 61. O'Connor B, Bonnaud G, Haahtela T, Luna JM, Querfurt H, Wegener T, et al. Dose-ranging study of mometasone furoate dry powder inhaler in the treatment of moderate persistent asthma using fluticasone propionate as an active comparator. Ann Allergy Asthma Immunol. 2001;86:397-404.
- 62. Wardlaw A, Larivee P, Eller J, Cockcroft DW, Ghaly L, Harris AG, et al. Efficacy and safety of mometasone furoate dry powder inhaler vs fluticasone propionate metered-dose inhaler in asthma subjects previously using fluticasone propionate. Ann Allergy Asthma Immunol. 2004;93:49-55.
- 63. Fish JE, Karpel JP, Craig TJ, Bensch GW, Noonan M, Webb DR, et al. Inhaled mometasone furoate reduces oral prednisone requirements while improving respiratory function and health-related quality of life in patients with severe persistent asthma. J Allergy Clin Immunol. 2000;106:852-60.
- 64. Krouse J, Krouse H, Janisse J. Effects of mometasone furoate administered via dry powder inhaler once daily in the evening on nocturnal lung function and sleep parameters in patients with moderate persistent asthma: a randomized, double-blind, placebo-controlled pilot study [abstract]. Clinical Drug Investigation. 2009;29(1):51-8.
- 65. Price D, Robertson A, Bullen K, Rand C, Horne R, Staudinger H. Improved adherence with once-daily vs twice-daily dosing of mometasone furoate administered via dry powder inhaler: a randomized open-label study. BMC Pulmonary Medicine. 2010;10(1).
- 66. Noonan M, Leflein J, Corren J, Staudinger H. Long-term safety of mometasone furoate administered via a dry powder inhaler in children: results of an open-label study comparing mometasone furoate with beclomethasone dipropionate in children with persistent asthma. BMC Pediatrics. 2009;9:43.
- 67. Kramer S, Rottier BL, Scholten RJ, Boluyt N. Ciclesonide versus other inhaled corticosteroids for chronic asthma in children. Cochrane Database Syst Rev. 2013 Feb 28;2:CD010352. doi: 10.1002/14651858.CD010352.
- 68. National Heart, Lung, and Blood Institute and National Asthma Education and Prevention Program. Expert panel report 3: guidelines for the diagnosis and management of asthma full report 2007. [guideline on the internet]. 2007. [cited 2015 Jan 13]. Available from: http://www.nhlbi.nih.gov/guidelines/asthma/asthgdln.htm.
- 69. Kelly HW, Sternberg AL, Lescher R, Fuhlbrigge AL, Williams P, Zeiger RS, et al. Effect of inhaled glucocorticoids in childhood on adult height. N Engl J Med. 2012 Sep 6;367(10):904-12.
- Roizen J, Alter C, Bamba V. Recent research on inhaled corticosteroids and growth. Curr Opin Endocrinol Diabetes Obes. 2012 Feb;19(1):53-6.
- 71. Fitzgerald M, Bateman ED, Bousquet J, Cruz A, Haahtela T, O'Byrne P, et al. Global Initiative for Asthma. Global strategy for asthma management and prevention 2012 [guideline on the internet]. 2012. [cited 2015 Jan 13]. Available from: http://www.ginasthma.com.
- 72. Global Initiative for Chronic Lung Disease (GOLD). Global strategy for the diagnosis, management, and prevention of chronic obstructive pulmonary disease [guideline on the internet]. Global Initiative for Chronic Lung Disease World Health Organization: 2014 [cited 2015 Jan 13]. Available from: http://www.goldcopd.org/.
- 73. National Institute for Health and Clinical Excellence. Management of chronic obstructive pulmonary disease in adults in primary and secondary care (partial update). [guideline on the internet]. 2010 [cited 2015 Jan 13]. Available from: www.nice.org.uk/guidance/CG101.





# Therapeutic Class Overview Opioid Dependence Agents

## Overview/Summary:

Partial opioid agonists and opioid antagonists are used alone or in combination in the treatment of opioid use disorder. Buprenorphine (Subutex®) buprenorphine/naloxone (Bunavail®, Suboxone®, Zubsolv®) and naltrexone (ReVia®, Vivitrol®) are Food and Drug Administration (FDA)-approved for the treatment of opioid dependence. Naltrexone is also FDA-approved for use in alcohol dependence. Buprenorphine is available as a sublingual tablet, buprenorphine/naloxone is available as sublingual tablet sublingual film and buccal film, and naltrexone is available as a tablet and extended-release suspension for injection. Products which contain buprenorphine are classified as Schedule III controlled substances. The transdermal and injectable formulations of buprenorphine, Butrans® and Buprenex®, respectively, are FDA-approved for use in the management of pain and will not be discussed within this review. Buprenorphine and buprenorphine/naloxone sublingual tablets and naltrexone tablets are currently available generically.

Buprenorphine is a partial opioid agonist at the  $\mu$ -opioid receptor (associated with analgesia and dependence) and an antagonist at the  $\kappa$ -opioid receptor (related to dysphoria). Partial opioid agonists reach a ceiling effect at higher doses and will displace full opioid agonists from the  $\mu$ -opioid receptor. Buprenorphine is associated with a lower abuse potential, a lower level of physical dependence and is safer in overdose when compared to full opioid agonists <sup>1,4-7</sup> Naloxone and naltrexone are antagonists at the  $\mu$ -opioid receptor. <sup>2-7</sup> Naloxone has measurable blood levels following sublingual buprenorphine/naloxone administration. However, due to naloxone's low oral bioavailability, there are no significant physiological or subjective differences when compared to the administration of buprenorphine alone. Following intramuscular or intravenous administration, buprenorphine/naloxone is associated with symptoms of opioid withdrawal and dysphoria which is caused by a stronger affinity of naloxone for the opioid receptor compared to buprenorphine. <sup>4-7</sup> Therefore, the addition of naloxone to buprenorphine results in a decreased risk of diversion compared to buprenorphine monotherapy. <sup>10</sup>

The United States Substance Abuse and Mental Service Clinical Guideline for the Use of Buprenorphine in the Treatment of Opioid Addiction recommends the use of buprenorphine/naloxone for the induction, stabilization and maintenance phases of opioid addiction treatment for most patients. This guideline also notes that buprenorphine alone should be used for pregnant patients and for the induction therapy of patients who are transitioning from methadone treatment.<sup>11</sup>

Table 1. Current Medications Available in Therapeutic Class<sup>1-7</sup>

Generic Name (Trade Name)	Food and Drug Administration Approved Indications	Dosage Form/Strength	Generic Availability
Single Entity Agents			
Buprenorphine	Opioid dependence, treatment induction*,†; opioid dependence, treatment maintenance*,†	Sublingual tablet: 2 mg 8 mg	а
Naltrexone (ReVia <sup>®</sup> , Vivitrol <sup>®</sup> )	Alcohol dependence; opioid dependence <sup>‡</sup> (ReVia <sup>®</sup> ); opioid dependence, prevention of relapse following opioid detoxification (Vivitrol <sup>®</sup> )	Suspension for injection, extended-release (Vivitrol®): 380 mg Tablet (ReVia®): 50 mg	-
Combination Product			
Buprenorphine/naloxone	Opioid dependence, treatment induction <sup>†</sup> (Suboxone <sup>®</sup> ); opioid	Buccal film (Bunavail <sup>®</sup> ): 2.1/0.3 mg 4.2/0.7 mg	-





Generic Name (Trade Name)	Food and Drug Administration Approved Indications	Dosage Form/Strength	Generic Availability
	dependence, treatment maintenance <sup>†</sup>	6.3/1 mg  Sublingual film (Suboxone®): 2/0.5 mg 4/1 mg 8/2 mg 12/3 mg  Sublingual tablet: 2/0.5 mg 8/2 mg  Sublingual tablet (Zubsolv®): 1.4/0.36 mg 5.7/1.4 mg	

<sup>\*</sup> According to the manufacturer, buprenorphine sublingual tablets are preferred for use only during induction of treatment for opioid dependance, but can be used for maintenance treatment in patients who cannot tolerate the presence of naloxone.

- Buprenorphine and buprenorphine/naloxone significantly improve many different outcomes for patients with opioid dependence compared to placebo and no treatment, but are generally found to not be significantly different from one another. <sup>16-26, 37-44</sup>
- FDA-approval of buprenorphine buccal film (Bunavail<sup>®</sup>) and buprenorphine/naloxone tablet (Zubsolv<sup>®</sup>) was via the 505(b)(2) pathway. Clinical and safety data for these medications is based on previously approved buprenorphine or buprenorphine/naloxone formulations.<sup>5,7</sup>
- Buprenorphine has been compared to methadone in several clinical studies and reviewed in multiple meta-analyses. Overall, studies have demonstrated that buprenorphine-based therapy was as effective as methadone in the management of opioid dependence. 18, 27-34
- A meta-analysis of 1,158 participants in 13 randomized trials compared oral naltrexone maintenance treatment to either placebo or non-medication. No difference was seen between the active and control groups in sustained abstinence or most other primary outcomes.
  - Considering only studies in which patient's adherence were strictly enforced, there was a statistically significant difference in retention and abstinence with naltrexone over non therapy (relative risk [RR], 2.93; 95% CI, 1.66 to 5.18).<sup>54</sup>
- The efficacy and safety of Vivitrol® (naltrexone extended-release) for opioid dependence was evaluated in a 24-week, placebo-controlled randomized control trial. The percentage of subjects achieving each observed percentage of opioid-free weeks was greater in the naltrexone extended release group compared to the placebo group. Complete abstinence (opioid-free at all weekly visits) was sustained by 23% of subjects in the placebo group compared with 36% of subjects in the naltrexone extended release group from Week 5 to Week 24.55

- According to Current Clinical Guidelines:
  - The United States Substance Abuse and Mental Service Clinical Guideline for the Use of Buprenorphine in the Treatment of Opioid Addiction recommends the use of buprenorphine/naloxone for the induction, stabilization and maintenance phases of opioid addiction treatment for most patients.<sup>11</sup>
  - o This guideline also notes that buprenorphine alone should be used for pregnant patients and for the induction therapy of patients who are transitioning from methadone treatment.<sup>11</sup>
  - Naltrexone is generally reserved as an alternative regimen after buprenorphine-containing products and methadone.<sup>13</sup>





<sup>†</sup> As part of a complete treatment plan to include counseling and psychosocial support.

<sup>‡</sup>As part of a comprehensive plan of management that includes some measure to ensure the patient takes the medication.

#### Other Key Facts:

- According to the Drug Addiction Treatment Act of 2000, the ability to prescribe buprenorphine or buprenorphine/naloxone for the maintenance or detoxification of opioid dependence is limited to physicians who have obtained a waiver and a unique Drug Enforcement Agency number beginning with an X.14
- Naltrexone extended-release suspension for injection is injected intramuscularly in the gluteal muscle every 4 weeks by a healthcare provider.

- Buprenorphine tablet [package insert]. Columbus (OH): Roxane Laboratories, Inc.; 2012 Sep.
- ReVia® [package insert]. Horsham (PA): Teva Select Brands; 2013 Oct. Vivitrol® [package insert]. Waltham (MA): Alkermes, Inc.; 2013 Jul.
- Buprenorphine and naloxone sublingual tablet [package insert]. Columbus (OH): Roxane Laboratories, Inc.; 2013 Nov.
- Bunavail [package insert]. Raleigh (NC): BioDelivery Sciences International, Inc.; 2014 Jun. Suboxone [package insert]. Richmond (VA). Reckitt Benckiser Pharmaceuticals Inc.; 2014 Apr.
- Zubsolv® [package insert]. New York (NY). Orexo US, Inc.; 2013 Jul.
- Drugs@FDA [database on the Internet]. Rockville (MD): Food and Drug Administration (US), Center for Drug Evaluation and Research; 2013 [cited 2014 Dec 10]. Available from: http://www.accessdata.fda.gov/scripts/cder/drugsatfda/index.cfm.
- Butrans® [package insert]. Stamford (CT). Purdue Pharma L.P.; 2014 Jun.
- 10. Buprenex [package insert]. New York (NY). Richmond (VA). Reckitt Benckiser Pharmaceuticals Inc.; 2015 Apr.
- 11. Center for Substance Abuse Treatment. Clinical guidelines for the use of buprenorphine in the treatment of opioid addiction: a treatment improvement protocol TIP 40. Rockville (MD): Substance Abuse and Mental Health Services Administration (SAMHSA); DHHS Publication No. (SMA) 04-3939. 2004.
- 12. Veterans Health Administration, Department of Defense. VA/DoD clinical practice guideline for the management of substance use disorders (SUD). Washington (DC): Veterans Health Administration, Department of Defense; 2009 Aug [cited 2014 Dec
- 10]. Available at: http://www.guideline.gov/summary/summary.aspx?doc\_id=4812&nbr=3474.
   13. American Psychiatric Association Workgroup on Substance Use Disorders, Kleber HD, Weiss RD, Anton RF, Rousaville BJ, George TP, et al. Treatment of patients with substance use disorders, second edition. American Psychiatric Association. Am J Psychiatry. 2006;163(8 Suppl):5-82.
- 14. U.S. Department of Health and Human Services: Substance Abuse and Mental Health Services. Drug addiction treatment act of 2000 [guideline on the internet] Washington (DC): U.S. Department of Health and Human Services [cited 2014 Dec 10] Available from: http://buprenorphine.samhsa.gov/data.html.
- 15. Mattick RP, Kimber J, Breen C, Davoli M. Buprenorphine maintenance vs placebo or methadone maintenance for opioid
- dependence. Cochrane Database Syst Rev. 2008 Apr;(2):CD002207.

  16. Fudala PJ, Bridge TP, Herbert S, Williford WO, Chiang CN, Jones K, et al. Office-based treatment of opiate addiction with a sublingual-tablet formulation of buprenorphine and naloxone. N Engl J Med. 2003 Sep;349(10):949-58.
- 17. Daulouède JP, Caer Y, Galland P, Villeger P, Brunelle E, Bachellier J, et al. Preference for buprenorphine/naloxone and buprenorphine among patients receiving buprenorphine maintenance therapy in France: a prospective, multicenter study. J Subst Abuse Treat. 2010 Jan;38(1):83-9.
- 18. Strain EC, Harrison JA, Bigelow GE. Induction of opioid-dependent individuals onto buprenorphine and buprenorphine/naloxone soluble-films. Clin Pharmacol Ther. 2011 Mar;89(3):443-9.
- 19. Kakko J, Svanborg KD, Kreek MJ, Heilig M. One-year retention and social function after buprenorphine-assisted relapse prevention treatment for heroin dependence in Sweden: a randomized, placebo-controlled trial. Lancet. 2003 Feb;361(9358):662-8.
- 20. Woody GE, Poole SA, Subramaniam G, Dugosh K, Bogenschutz M, Abbott P, et al. Extended vs short-term buprenorphinenaloxone for treatment of opioid-addicted youth: a randomized trial. JAMA. 2008 Nov;300(17):2003-11.
- 21. Weiss RD, Potter JS, Fiellin DA, Byrne M, Connery HS, Dickinson W, et al. Adjunctive counseling during brief and extended buprenorphine-naloxone treatment for prescription opioid dependence: a two-phase randomized controlled trial. Arch Gen Psychiatry. 2011 Dec;68(12):1238-46.
- 22. Polsky D, Glick HA, Yang J, Subramaniam GA, Poole SA, Woody GE. Cost-effectiveness of extended buprenorphine-naloxone treatment for opioid-dependent youth: data from a randomized trial. Addiction. 2010 Sep:105(9):1616-24.
- 23. Fareed A, Vayalapalli S, Casarella J, Drexler K. Effect of buprenorphine dose on treatment outcome. J Addict Dis. 2012;31(1):8-18.
- 24. Bickel WK, Amass L, Crean JP, Badger GJ. Buprenorphine dosing every one, two or three days in opioid-dependant patients. Psychopharmacology (Berl). 1999 Sep;146(2):111-8.
- 25. Petry NM, Bickel WK, Badger GJ. A comparison of four buprenorphine dosing regimens in the treatment of opioid dependence. Clin Pharmacol Ther. 1999 Sep:66(3):306-14.
- Schottenfeld RS, Pakes J, O'Connor P, Chawarski M, Oliveto A, Kosten TR. Thrice-weekly vs daily buprenorphine maintenance. Biol Psychiatry. 2000 Jun;47(12):1072-9.
- 27. Gibson A, Degemhardt L, Mattick RP, Ali R, White J O'Brien S. Exposure to opioid maintenance treatment reduces long term mortality. Addiction. 2008; 103(3):462-468.
- Farré M, Mas A, Torrens M, Moreno V, Cami J. Retention rate and illicit opioid use during methadone maintenance interventions: a meta-analysis. Drug Alcohol Depend. 2002;65:283-90.
- Gowing L, Ali R, White JM. Buprenorphine for the management of opioid withdrawal. Cochrane Database Syst Rev. 2009 Jul
- 30. Johnson RE, Jaffe JH, Fudala PJ: A controlled trial of buprenorphine treatment for opioid dependence. JAMA. 1992;267:2750-

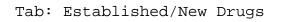




- 31. Kamien J, Branstetter S, Amass L. Buprenorphine-naloxone vs methadone maintenance therapy: a randomized double-blind trial with opioid-dependent patients. Heroin Addict Relat Clin. Probl 2008;10:5-18.
- 32. Meader N. A comparison of methadone, buprenorphine and alpha(2) adrenergic agonists for opioid detoxification: a mixed treatment comparison meta-analysis. Drug Alcohol Depend. 2010 Apr;108(1-2):110-4.
- 33. Petitijean S, Stohler R, Deglon J, Livoti S, Waldovogel D, Uehlinger C. Double-blind randomized trial of buprenorphine and methadone in opiate dependence. Drug Alcohol Depend. 2001;62:97-104.
- 34. Soyka M, Zingg C, Koller G, Kuefner H. Retention rate and substance use in methadone and buprenorphine maintenance therapy and predictors of outcome: results from a randomized study. Int J Neuropsychopharmacol. 2008;11:641-53.
- 35. Ling W, Wesson D, Charuvastra C, Klett C. A controlled trial comparing buprenorphine and methadone maintenance in opioid dependence. Arch Gen Psychiatry. 1996;53:401-7.
- 36. Schottenfeld R, Pakes J, Oliveto A, et al. Buprenorphine vs methadone maintenance treatment for concurrent opioid dependence and cocaine abuse. Arch Gen Psychiatry. 1997;54:713-20.
- 37. Ling W, Charuvastra C, Collins JF, Batki S, Brown LS Jr, Kintaudi P, et al. Buprenorphine maintenance treatment of opiate dependence: a multicenter, randomized clinical trial. Addiction. 1998;93(4):475-86.
- 38. Lintzeris N. Buprenorphine dosing regime in the management of out-patient heroin withdrawal. Drug Alcohol Rev. 2002 Mar;21(1):39-45.
- 39. Kornor H, Waal H, Sandvik L. Time-limited buprenorphine replacement therapy for opioid dependence: two-year follow-up outcomes in relation to program completion and current agonist therapy status. Drug Alcohol Rev. 2007 Mar;26(2):135-41.
- Fareed A, Vayalapalli S, Casarella J, Drexler K. Treatment outcome for flexible dosing buprenorphine maintenance treatment. Am J Drug Alcohol Abuse. 2012 Mar:38(2):155-60.
- 41. Assadi SM, Hafezi M, Mokri A, Razzaghi ÉM, Ghaelo P. Opioid detoxification using high doses of buprenorphine in 24 hours: A randomized, double blind, controlled clinical trial. J Subst Abuse Treat. 2004 Jul;27(1):75-82.
- 42. Minozzi S, Amato L, Davoli M. Detoxification treatments for opiate dependent adolescents. Cochrane Database Syst Rev. 2009 Apr 15;(2):CD006749.
- 43. Amass L, Ling W, Freese TE, Reiber C, Annon JJ, Cohen AH, et al. Bringing buprenorphine-naloxone to community treatment providers: the NIDA clinical trials network field experience. Am J Addict. 2004;13 Suppl 1:S42-66.
- 44. Correia CJ, Walsh SL, Bigelow GE, Strain EC. Effects associated with double-blind omission of buprenorphine/naloxone over a 98-h period. Psychopharmacology (Berl). 2006 Dec;189(3):297-306.
- 45. Maremmani I, Pani P, Pacini M, et al. Substance use and quality of life over 12 months among buprenorphine maintenance-treated and methadone maintenance-treated heroin-addicted patients. J Subst Abuse Treat. 2007 Jul;33(1):91-8.
- Jones HE, Kaltenbach K, Heil SH, et al. Neonatal abstinence syndrome after methadone or buprenorphine exposure. NEJM. 2010;363:2320-31.
- 47. Pinto H, Maskrey V, Swift L, et all. The SUMMIT trial: a field comparison of buprenorphine vs methadone maintenance treatment. J Subst Abuse Treat. 2010;394:340-52.
- 48. Fiellin D, Moore B, Sullivan L, et al. Long-term treatment with buprenorphine/naloxone in primary care: results at 2-5 years. Am J Addict. 2008;17:116-20.
- 49. Kakko J, Grönbladh L, Svanborg K, et al. A stepped care strategy using buprenorphine and methadone vs conventional methadone maintenance in heroin dependence: a randomized controlled trial. Am J Psychiatry. 2007;164:797-803.
- 50. Strain E, Stitzer M, Liebson I, Bigelow G. Comparison of buprenorphine and methadone in the treatment of opioid dependence. Am J Psychiatry. 1994;151:1025-30.
- 51. Cornish R, Macleod J, Strang J, et al. Risk of death during and after opiate substitution in primary care: prospective observational study in UK General Practice Research Database. BMJ. 2010;341:c5475.
- 52. Strain E, Stoller K, Walsh S, et al. Effects of buprenorphine vs buprenorphine/naloxone tablets in non-dependent opioid abusers. Psychopharmacology. 2000;148:374-83.
- 53. Bell J, Shanahan M, Mutch C, et al. A randomized trial of effectiveness and cost-effectiveness of observed vs unobserved administration of buprenorphine-naloxone for heroin dependence. Addiction. 2007;102:1899-907.
- Minozzi S, Amato L, Vecchi S, Davoli M, Kirchmayer U, Verster A. Oral naltrexone maintenance treatment for opioid dependence. Cochrane Database Syst Rev. 2011 Apr 13;(4):CD001333.
- 55. Krupitsky E, Nunes EV, Ling W, Illeperuma A, Gastfriend DR, Silverman BL. Injectable extended-release naltrexone for opioid dependence: a double-blind, placebo-controlled, multicentre randomized trial. Lancet 2011; 377:1506-1513.







# Therapeutic Class Overview Oral Anticoagulants

## **Therapeutic Class**

Overview/Summary: Apixaban (Eliquis®), dabigatran etexilate mesylate (Pradaxa®), edoxaban tosylate (Savaysa®), rivaroxaban (Xarelto®) and warfarin (Coumadin®, Jantoven®) are oral anticoagulants that are Food and Drug Administration (FDA)-approved for various cardiovascular indications. 1-4 Warfarin, has been the principle oral anticoagulant for more than 60 years and has extensive, well established data demonstrating its safety and efficacy in all of its FDA-approved indications. 6-8 Apixaban, edoxaban tosylate and rivaroxaban are selective factor Xa inhibitors while dabigatran etexilate mesylate is a direct thrombin inhibitor (DTI). The newer novel oral anticoagulants are approved to reduce the risk of stroke and systemic embolism in patients with nonvalvular atrial fibrillation (AF). 1-4 Apixaban, dabigatran etexilate mesylate and rivaroxaban are also approved for the treatment and prophylaxis deep vein thrombosis (DVT) and pulmonary embolism (PE), whereas edoxaban tosylate has approval for the treatment of DVT and PE. Additionally, apixaban and rivaroxaban are indicated for DVT prophylaxis which may lead to PE in patients undergoing knee or hip replacement surgery. 1-4 Apixaban, edoxaban tosylate and rivaroxaban are selective factor Xa inhibitors while dabigatran etexilate mesylate is a direct thrombin inhibitor. The evidence demonstrating the efficacy of warfarin for FDA-approved indications, including reducing the risk of stroke and systemic embolism in patients with AF, is well established, and warfarin has been considered the standard of care in high-risk patients with AF. While the data for apixaban, dabigatran etexilate mesylate, edoxaban tosylate and rivaroxaban are not as substantial as compared to warfarin, the newer oral anticoagulants are associated with several advantages. Unlike warfarin, apixaban, dabigatran etexilate mesylate, edoxaban tosylate and rivaroxaban are not associated with a narrow therapeutic window, numerous drug-drug and -food interactions, or monitoring requirements. 11,12 Apixaban and dabigatran etexilate mesylate require twice-daily dosing for all FDAapproved indications, in comparison to edoxaban tosylate and warfarin which are only administered once daily. Rivaroxaban is dosed once daily for all indications except for the treatment of DVT and PE, for which it is dosed twice daily. It is also recommended to give rivaroxaban with food, specifically with the evening meal for AF patients. 1-5 Of all the oral anticoagulants, only warfarin does not require a dosage adjustment in patients with renal impairment. Lower doses are recommended for apixaban, dabigatran etexilate mesylate, edoxaban tosylate and rivaroxaban (in AF only). 1-5 Moreover, apixaban requires a dosage adjustment when two or more of the following factors are present: age ≥80 years, weight ≤60 kg or serum creatinine ≥1.5 mg/dL. In situations where a major bleed occurs, no specific antidote is currently available for the new oral anticoagulants. 12

Table 1. Current Medications Available in the Therapeutic Class<sup>1-4</sup>

Generic (Trade Name)	Food and Drug Administration-Approved Indications	Dosage Form/Strength	Generic Availability
Apixaban	DVT/PE prophylaxis* and treatment, DVT	Tablet:	
(Eliquis <sup>®</sup> )	prophylaxis following hip or knee	2.5 mg	
	replacement surgery, to reduce the risk of	5 mg	-
	stroke and systemic embolism in		
	nonvalvular atrial fibrillation		
Dabigatran	DVT/PE prophylaxis <sup>‡</sup> and treatment <sup>†</sup> , to	Capsule:	
etexilate mesylate	reduce the risk of stroke and systemic	75 mg	-
(Pradaxa <sup>®</sup> )	embolism in nonvalvular atrial fibrillation	150 mg	
Enoxaban tosylate	DVT/PE treatment <sup>†</sup> , to reduce the risk of	Tablet:	
(Savaysa <sup>®</sup> )	stroke and systemic embolism in	15 mg	
	nonvalvular atrial fibrillation	30 mg	_
		60 mg	
Rivaroxaban	DVT/PE prophylaxis* and treatment, DVT	Tablet:	
(Xarelto <sup>®</sup> )	prophylaxis following hip or knee	10 mg	_





Generic (Trade Name)	Food and Drug Administration-Approved Indications	Dosage Form/Strength	Generic Availability
	replacement surgery, to reduce the risk of stroke and systemic embolism in nonvalvular atrial fibrillation	15 mg 20 mg	
Warfarin (Coumadin <sup>®*</sup> , Jantoven <sup>®*</sup> )	DVT/PE prophylaxis and treatment, to reduce the risk of death, recurrent MI, and thromboembolic events after an MI, prophylaxis and treatment of thromboembolic complication associated with atrial fibrillation and/or cardiac valve replacement	Tablet: 1 mg 2 mg 2.5 mg 3 mg 4 mg 5 mg 6 mg 7.5 mg 10 mg	а

DVT=Deep Vein Thrombosis, MI=myocardial infarction, PE=pulmonary embolism

#### **Evidence-based Medicine**

- As it has been the principle oral anticoagulant for more than 60 years, the clinical evidence derived from meta-analyses and Cochrane Reviews demonstrating the safety and efficacy of warfarin in Food and Drug Administration-approved indications is well established.<sup>10,12-18</sup>
- The safety and efficacy of the oral anticoagulants have been evaluated in many clinical trials. 19-62
- The efficacy of apixaban in patients with nonvalvular atrial fibrillation (AF) was evaluated in the AVERROES and ARISTOTLE trials.<sup>19,23</sup>
- In ARISTOTLE (N=18,201), patients were randomized to receive apixaban 5 mg twice daily or dose-adjusted warfarin (to target an International Normalized Ratio [INR] of 2.0 to 3.0). The incidence of stroke or systemic embolism, the primary endpoint, was significantly reduced in patients treated with apixaban compared to patients treated with warfarin (1.27 vs 1.60% per year; HR, 0.79; 95% CI, 0.66 to 0.95; *P*<0.001 for non inferiority and *P*=0.01 for superiority).
  - Treatment with apixaban was associated with a significantly lower incidence of major intracranial bleeding (*P*<0.001), and major bleeding at other locations (*P*=0.004) compared to warfarin treatment. There was no difference in the rate of major gastrointestinal bleeding with apixaban compared to warfarin (*P*=0.37). The rate of myocardial infarction (MI) was similar between the apixaban and warfarin treatment groups (*P*=0.37); however, apixaban treatment significantly reduced death from any cause compared to warfarin treatment (3.52 vs 3.94% per year; HR, 0.89; 95% CI, 0.80 to 0.998; *P*=0.047). 19
- In AVERROES (N=5,599), patients were randomized to receive apixaban 5 mg twice daily or aspirin 81 to 324 mg once daily. The incidence of stroke or systemic embolism, the primary endpoint, was significantly reduced in patients treated with apixaban compared to patients treated with aspirin (1.6 vs 3.7% per year; hazard ratio [HR], 0.45; 95% confidence interval [CI], 0.32 to 0.62; P<0.001).</li>
- There was no difference in major bleeding between the apixaban and aspirin treatment groups (*P*=0.57). The incidences of intracranial bleeding (*P*=0.69), extracranial bleeding (*P*=0.42), gastrointestinal bleeding (*P*=0.71), non gastrointestinal bleeding (*P*=0.22) and fatal bleeding (*P*=0.53) were similar between the treatment groups.<sup>23</sup>
- Approval of apixaban for use as prophylaxis of DVT and PE in patients who have undergone hip or knee replacement surgery, was established after being compared to enoxaparin in three large, multicentered, double-blind, double-dummy, randomized control trials: ADVANCE-1, ADVANCE-2, and ADVANCE-3.<sup>44-46</sup>
  - In ADVANCE-1, the statistical criterion for the noninferiority of apixaban as compared with twice-daily administration of enoxaparin was not met. DVT, non-fatal PE, and all-cause death occurred in 104 of 1157 patients (9.0%) in the apixaban group, as compared with 100 of 1130





<sup>\*</sup>Indicated to reduce the risk of recurrent DVT or PE following initial six months of treatment for DVT/PE.

<sup>†</sup>Indicated for treatment of DVT and PE in patients who have been treated with a parenteral anticoagulant for five to 10 days. ‡Indicated to reduce the risk of recurrent DVT or PE in patients who have been previously treated.

- patients (8.8%) in the enoxaparin group (relative risk [RR], 1.02; 95% CI, 0.78 to 1.32; P=0.06 for noninferiority; difference in risk, 0.1%; 95% CI, -2.2 to 2.4; P<0.001).<sup>44</sup>
- In ADVANCE-2, apixaban was had statistically significant reduction in risk compared to enoxaparin once-daily for prevention of all VTE and all-cause death (RR, 0.62; 95% CI, 0.51 to 0.74, one-sided P<0.0001 when tested for non-inferiority and for superiority). Absolute risk reduction was 9.3% (95% CI, 5.8% to 12.7%) in favor of apixaban (one-sided P<0.0001 for non-inferiority).
- In ADVANCÉ-1, There was a statistically significant increase in major and non-major bleeding for twice daily enoxaparin 30 mg compared to apixaban (adjusted difference in event rates according to type of surgery, -0.81%; 95% CI, -1.49% to −0.14%; P=0.053) as opposed to ADVANCE-2, where there was no difference in major bleeding rates between enoxaparin daily and apixaban (P=0.3014).
- o In ADVANCE-3 there was a statistically significant reduction in asymptomatic or symptomatic DVT, nonfatal PE, or death from any cause with apixaban 2.5 mg twice dialy compared with enoxaparin 40 mg daily (RR with apixaban, 0.36; 95% CI, 0.22 to 0.54; one-sided P<0.001 for noninferiority and two-sided P<0.001 for superiority). The absolute risk reduction with apixaban was 2.5% (95% CI, 1.5% to 3.5%).<sup>46</sup>
- Approval of dabigatran etexilate mesylate for use in AF was based on the clinical evidence derived from the non inferiority, RE-LY trial (N=18,113). After a median follow-up of two years, dabigatran etexilate mesylate 110 mg twice-daily was associated with a similar rate of stroke and systemic embolism compared to warfarin (P=0.34), while dabigatran etexilate mesylate 150 mg twice-daily was associated with a significantly lower rate (P<0.001). Rates of major bleeding were similar between warfarin and dabigatran etexilate mesylate 150 mg twice-daily (P=0.31) but significantly less with dabigatran etexilate mesylate 110 mg twice-daily (P=0.003).
  - No differences were observed between the two treatments with regard to death from any cause and pulmonary embolism (PE); however, the rate of MI was significantly higher (P=0.048 with dabigatran etexilate mesylate 150 mg vs warfarin) and the rate of hospitalization significantly lower (P=0.003 with dabigatran etexilate mesylate 110 mg vs warfarin) with dabigatran etexilate mesylate.<sup>30</sup>
  - A 2012 subgroup analysis of RE-LY demonstrated a nonsignificant increase in MI with dabigatran etexilate mesylate compared to warfarin, but other myocardial ischemic events were not increased. In addition, results revealed that treatment effects of dabigatran etexilate mesylate were consistent in patients at higher and lower risk of myocardial ischemic events.<sup>23</sup> In contrast, a meta-analysis published in 2012 demonstrated that dabigatran etexilate mesylate is associated with an increased risk of MI or acute coronary syndrome (ACS) in a broad spectrum of patients (e.g., stroke prophylaxis in AF, acute venous thromboembolism [VTE], ACS, short term prophylaxis of deep venous thrombosis [DVT]) compared to different controls (warfarin, enoxaparin, or placebo).<sup>62</sup>
- The RE-COVER study found dabigatran etexilate mesylate to be noninferior to warfarin in preventing recurrent VTE who had presented with acute symptoms of DVT or PE (P<0.001), with the RE-COVER II study also confirming the results (P<0.001). Patients who participated in the RE-COVER or RE-COVER II study and received dabigatran etexilate mesylate and had additional risk factors could elect for long term VTE prophylaxis in two follow up studies, RE-MEDY or RE-SONATE. RE-MEDY was and active-control study whereas RE-SONATE was placebo-controlled. Dabigatran etexilate mesylate was found to be noninferior to warfarin and superior to placebo in long-term VTE prophylaxis (P=0.01 and P<0.001 respectively).
- Approval of rivaroxaban for use in AF was based on the clinical evidence for safety and efficacy derived from the non inferiority, ROCKET-AF trial (N=14,264). Results demonstrated that rivaroxaban (15 or 20 mg/day) is non inferior to warfarin for the prevention of stroke or systemic embolism (P<0.001 for non inferiority), with no increased risk of major bleeding (P=0.44). Within ROCKET-AF, intracranial and fatal bleeding were significantly less frequent with rivaroxaban (P=0.02).</li>
  - o In a subgroup analysis of ROCKET-AF evaluating the efficacy and safety of rivaroxaban among patients with and without previous stroke or transient ischemic attack, it was revealed that the relative efficacy and safety of rivaroxaban compared to warfarin was not different





between these two patient populations. Ultimately, results support the use of rivaroxaban as an alternative to warfarin for the prevention of recurrent as well as initial stroke in patients with AF.<sup>37</sup>

- Approval of rivaroxaban for prophylaxis of DVT was based on the clinical evidence for safety and efficacy derived from the global program of clinical trials known collectively as RECORD (1 [N=4,541], 2 [N=2,509], 3 [2,531], and 4 [N=3,148]). All four trials compared rivaroxaban to enoxaparin for thromboprophylaxis in patients undergoing total elective hip and knee replacement surgeries. 51-54
  - o In all four trials, rivaroxaban significantly reduced the risk of the primary composite endpoint of any DVT, nonfatal PE, or death from any cause compared to enoxaparin, with no increased risk of major bleeding, any bleeding, and hemorrhagic wound complications.
- The approval of rivaroxaban for the treatment of DVT and PE, and for the reduction in the risk of recurrence of DVT and PE was based on two open-label, non inferiority trials. In EINSTEIN-DVT, 3,449 patients with an acute, symptomatic, objectively confirmed proximal DVT without symptomatic PE received rivaroxaban 15 mg twice daily for three weeks followed by 20 mg once daily or enoxaparin 1 mg/kg subcutaneously twice daily plus warfarin or acenocoumarol adjusted to maintain an INR of 2.0 to 3.0. The occurrence of symptomatic, recurrent VTE was 2.1% in the rivaroxaban group and 3.0% in the standard therapy group (HR, 0.68; 95% CI, 0.44 to 1.04; *P*<0.001 for non inferiority and *P*=0.08 for superiority). <sup>55</sup>
  - Clinically relevant (first major or clinically relevant non major) bleeding was similar between the treatment groups (*P*=0.77). In a 12-month extension, EINSTEIN-EXT, symptomatic, recurrent VTE occurred in eight patients receiving rivaroxaban and 42 patients receiving placebo (1.3 vs 7.1%; HR, 0.18; 95% CI, 0.09 to 0.39; *P*<0.001).<sup>55</sup>
- In 4,832 patients with an acute, symptomatic PE, with or without symptomatic DVT (EINSTEIN-PE), there was a symptomatic recurrence of VTE in 50 patients treated with rivaroxaban compared to 44 patients treated with standard-therapy (HR, 1.12; 95% CI, 0.75 to 1.68; P=0.003 for non inferiority and P=0.57 for superiority). <sup>56</sup>
  - There was no difference between the rivaroxaban and standard therapy treatment groups with regard to major or clinically relevant non major bleeding (HR, 0.90; 95% CI, 0.76 to 1.07; P=0.23).<sup>56</sup>
- The FDA approval of edoxaban tosylate was based on two phase III, double-blind, multinational, randomized controlled clinical trials.
  - The second trial compared the efficacy and safety of edoxaban tosylate to warfarin in reducing the risk of stroke and systemic embolic events in adult patients with non-valvular AF. The annualized rate for occurrence of a first stroke (ischemic or hemorrhagic) or a systemic embolic event that occurred during treatment or within three days from the last dose taken was 1.50% with warfarin compared with 1.18% with high-dose edoxaban tosylate (HR, 0.79; 97.5% CI, 0.63 to 0.99; P<0.001) and 1.61% with low-dose edoxaban tosylate (HR, 1.07; 97.5% CI, 0.87 to 1.31; P=0.005). major bleeding during treatment was found to be 3.43% with warfarin compared with 2.75% with high-dose edoxaban tosylate (HR, 0.80; 95% CI, 0.71 to 0.91; P<0.001) and 1.61% with low-dose edoxaban tosylate (HR, 0.47; 95% CI, 0.41 to 0.55; P<0.001).
  - The first study evaluated edoxaban tosylate was compared to warfarin in adult patients with acute venous thromboembolism. Results showed that there was a recurrence of venous thromboembolism in 3.2% of the edoxaban tosylate group as compared with 3.5% in the warfarin group (P<0.001). Edoxaban demonstrated superiority compared to warfarin for clinically relevant bleeding (8.5% compared with 10.3% for the warfarin group [P=0.004]). However, both treatment groups were similar in regards to major bleeding (P=0.35).<sup>50</sup>

### **Key Points within the Medication Class**

According to Current Clinical Guidelines: 10-18





- Atrial fibrillation:
  - The 2014 American Heart Association, American College of Cardiology, and Heart Rhythm Society guideline recommends warfarin, or either apixaban, rivaroxaban or dabigatran as an alternative to warfarin for non-valvular atrial fibrillation. Patients who already have excellent INR control would likely gain little by switching to the newer agents. They recommend not using the newer agents in end-stage chronic kidney disease or on hemodialysis due to lack of evidence regarding the risk versus benefit. A specific recommendation to avoid the use of dabigatran for patients with a mechanical heart valve is also made. <sup>10</sup>
  - **§** The 2012 American College of Chest Physicians recommends oral anticoagulation in patients at intermediate to high risk of stroke, with dabigatran etexilate mesylate suggested over adjusted-dose vitamin K antagonist therapy. <sup>12</sup>
- Thromboprophylaxis:
  - The 2012 American College of Chest Physicians guideline recommends dabigatran etexilate mesylate, rivaroxaban, and adjusted-dose vitamin K antagonist therapy, along with low molecular weight heparin, fondaparinux, apixaban, low dose unfractionated heparin, aspirin, and an intermittent pneumatic compression device, for thromboprophylaxis in total hip and knee arthroplasty. Low molecular weight heparin is suggested in preference to other recommended agents for this indication.<sup>12</sup>
  - § In general, other current guidelines are in line with the American College of Chest Physicians.
- Secondary prevention in post-myocardial infarction: 12,13,16
  - **§** Warfarin is recommended in post-myocardial infarction patients who have an indication for anticoagulation; however, the evidence surrounding its use in these patients is still evolving.
- A recent Science Advisory for Healthcare Professionals by the American Heart Association and American Stroke Association states that the choice of antithrombotic treatment should be individualized based on risk factors, cost, tolerability, patient preference, potential for drug interactions, and other clinical characteristics, including time in INR therapeutic range (if taking warfarin). Apixaban, dabigatran etexilate mesylate and rivaroxaban are recommended as an alternative to warfarin in patients with atrial fibrillation and at least one additional risk factor for stroke.<sup>18</sup>

### Other Key Facts:

- Rivaroxaban for use in atrial fibrillation:<sup>4</sup>
  - The approved package labeling for rivaroxaban acknowledges the low percentage of "time in International Normalized Ratio range" for patients randomized to warfarin within the ROCKET-AF trial as compared to other clinical trials, and states that it is unknown how rivaroxaban compares when patients are well controlled on warfarin.
  - **§** Within the ROCKET-AF trial, an increased incidence of adverse clinical events were noted when patients were transitioned off of rivaroxaban to warfarin or to another vitamin K antagonist.
- The prescribing information for apixaban, dabigatran, edoxaban, and rivaroxaban contain a Black Box Warning regarding an increased risk of thromboembolic events following the discontinuation of treatment.<sup>1-4</sup>
- Apixaban has demonstrated a significant reduction in the risk of stroke and systemic embolism, major bleeding and all-cause mortality compared to warfarin in patients with atrial fibrillation.<sup>19</sup>
- Dabigatran etexilate mesylate 150 mg has demonstrated a significant reduction in the risk of stroke and systemic embolism compared to warfarin in patients with atrial fibrillation; the risk of major bleeding and all-cause mortality was similar between treatments.<sup>26</sup>
- Rivaroxaban was non inferior to warfarin with regard to the reduction in the risk of stroke and systemic embolism in patients with atrial fibrillation (per-protocol analysis) with a similar incidence of major bleeding.<sup>36</sup>





- Apixaban, dabigatran and rivaroxaban All three new oral anticoagulants are associated with a significant reduction in intracranial hemorrhage compared to warfarin. 19,26,36
- Warfarin is available generically.9

- Eliquis® [package insert]. Princeton (NJ): Bristol-Myers Squibb Co.; 2014 Aug.
- Pradaxa® [package insert]. Ridgefield (CT): Boehringer Ingelheim Pharmaceuticals, Inc.; 2015 Jan. Savaysa® [package insert]. Parsippany (NJ): Daiichi Sankyo, Inc.; 2015 Jan.
- Xarelto® [package insert]. Titusville (NJ): Janssen Pharmaceuticals, Inc.; 2015 Jan.
- Coumadin® [package insert]. Princeton (NJ): Bristol-Myers Squibb Co.; 2011 Oct.
- Ansell J, Hirsh J, Hylek E, Jacobson A, Crowther M, Palareti G. Pharmacology and management of the vitamin k antagonists: American College of Chest Physicians Evidence-Based Clinical Practice Guidelines (8th edition). Chest. 2008;133:160S-98S.
- Drug Facts and Comparisons 4.0 [database on the Internet]. St. Louis: Wolters Kluwer Health, Inc.; 2013 [cited 2013 Jan 26]. Available from: http://online.factsandcomparisons.com.
- Micromedex<sup>®</sup> Healthcare Series Idatabase on the Internetl. Greenwood Village (CO): Thomson Reuters (Healthcare) Inc.: Updated periodically [cited 2013 Jan 26]. Available from: http://www.thomsonhc.com/.
- Drugs@FDA [database on the Internet]. Rockville (MD): Food and Drug Administration (US), Center for Drug Evaluation and Research; 2013 [cited 2013 Jan 26]. Available from: http://www.accessdata.fda.gov/scripts/cder/drugsatfda/index.cfm.
- January CT, Wann S, Alpert JS, Calkins H, Cleveland JC Jr., Cigarroa JE, et al. 2014 AHA/ACC/HRS Guideline for the Management of Patients With Atrial Fibrillation: Executive Summary. Circulation. 2014 Mar; [Epub ahead of print]. Available at: http://circ.ahajournals.org
- 11. Scaglione F. New oral anticoagulants: comparative pharmacology with vitamin k antagonists. Clin Pharmacokinet. 2013
- 12. Guyatt GH, Akl EA, Crowther M, Gutterman DD, Schuunemann HJ; American College of Chest Physicians Antithrombotic Therapy and Prevention of Thrombosis Panel. Executive summary: antithrombotic therapy and prevention of thrombosis, 9th ed: American College of Chest Physicians evidence-based clinical practice guidelines. Chest. 2012 Feb;141(Suppl 2):7-47.
- 13. O'Gara PT, Kushner FG, Ascheim DD, Casey DE Jr, Chung MK, de Lemos JA, et al. 2013 ACCF/AHA Guideline for the Management of ST-Elevation Myocardial Infarction: A Report of the American College of Cardiology Foundation/American Heart Association Task Force on Practice Guidelines. J Am Coll Cardiol. 2012 Dec 12. [Epub ahead of print]
- 14. Antman EM, Anbe DT, Armstrong PW, Bates ER, Green LA, Hand M, et al. ACC/AHA guidelines for the management of patients with ST-elevation myocardial infarction-executive summary. J Am Coll Cardiol. 2004;44:671-719.
- 15. Jaff MR, McMurtry MS, Archer SL, Cushman M, Goldenberg NA, Goldhaber SZ, et al; on behalf of the American Heart Association Council on Cardiopulmonary, Critical Care, Perioperative and Resuscitation, Council on Peripheral Vascular Disease, and Council on Arteriosclerosis, Thrombosis and Vascular Biology. Management of massive and submassive pulmonary embolism, iliofemoral deep vein thrombosis, and chronic thromboembolic pulmonary hypertension: a scientific statement from the American Heart Association. Circulation. 2011 Apr 26;123(16):1788-830.
- 16. Jneid H, Anderson JL, Wright RS, Adams CD, Bridges CR, Casey DE Jr, et al. 2012 ACCF/AHA focused update of the guideline for the management of patients with unstable angina/non-ST-elevation myocardial infarction (updating the 2007 guideline and replacing the 2011 focused update): a report of the American College of Cardiology Foundation/American Heart Association Task Force on Practice Guidelines. J Am Coll Cardiol. 2012 Aug 14;60(7):645-81.
- 17. Kernan WN, Ovbiagele B, Black HR, Bravata DW, et al. Guidelines for the prevention of stroke in patients with stroke or transient ischemic attack; a guideline for healthcare professionals from the American Heart Association/American Stroke Association. Stroke. 2014 May;45:2160-2236.
- 18. Furie KL, Goldstein LB, Albers GW, Khatri P, Neyens R, Turakhia MP, et al. Oral antithrombotic agents for the prevention of stroke in nonvalvular atrial fibrillation: a science advisory for healthcare professionals from the American Heart Association/American Stroke Association. Stroke. 2012 Dec;43(12):3442-53.
- 19. Granger CB, Alexander JH, McMurray JJ, Lopes RD, Hylek EM, Hanna M, et al. Apixaban vs Lopes RD, Al-Khatib SM, Wallentin L, Yang H, Ansell J, Bahit MC, et al. Efficacy and safety of apixaban compared to warfarin according to patient risk of stroke and of bleeding in atrial fibrillation: a secondary analysis of a randomised controlled trial. Lancet. 2012 Nov 17;380(9855):1749-58.warfarin in patients with atrial fibrillation. N Engl J Med. 2011 Sep 15;365(11):981-92.
- 20. Easton JD, Lopes RD, Bahit MC, Wojdyla DM, Granger CB, Wallentin L, et al. Apixaban compared to warfarin in patients with atrial fibrillation and previous stroke or transient ischaemic attack: a subgroup analysis of the ARISTOTLE trial. Lancet Neurol. 2012 Jun;11(6):503-11.
- 21. Lopes RD, Al-Khatib SM, Wallentin L, Yang H, Ansell J, Bahit MC, et al. Efficacy and safety of apixaban compared to warfarin according to patient risk of stroke and of bleeding in atrial fibrillation: a secondary analysis of a randomised controlled trial. Lancet. 2012 Nov 17;380(9855):1749-58.
- 22. Garcia DA, Wallentin L, Lopes RD, Thomas L, Alexander JH, et al. Apixaban versus warfarin in patients with atrial fibrillation according to prior warfarin use: Results from the Apixaban for Reduction in Stroke and Other Thromboembolic Events in Atrial Fibrillation trial. Am Heart J. 2013 Sep;166(3):549-58. doi: 10.1016/j.ahj.2013.05.016. Epub 2013 Jul 25
- 23. Connolly SJ, Eikelboom J, Joyner C, Diener HC, Hart R, Golitsyn S, et al. Apixaban in patients with atrial fibrillation. N Engl J Med. 2011 Mar 3;364(9):806-17.
- 24. Diener HC, Eikelboom J, Connolly SJ, Joyner CD, Hart RG, Lip GY, et al. Apixaban vs aspirin in patients with atrial fibrillation and previous stroke or transient ischaemic attack: a predefined subgroup analysis from AVERROES, a randomised trial. Lancet Neurol. 2012 Mar; 11(3):225-31.
- 25. Flaker GC, Eikelboom JW, Shestakovska O, Connolly SJ, Kaatz S, Budaj A, et al. Bleeding during treatment with aspirin vs apixaban in patients with atrial fibrillation unsuitable for warfarin: the apixaban vs acetylsalicylic acid to prevent stroke in atrial





- fibrillation patients who have failed or are unsuitable for vitamin K antagonist treatment (AVERROES) trial. Stroke. 2012 Dec;43(12):3291-7.
- 26. Connolly SJ, Ezekowitz MD, Yusuf S, Eikelboom J, Oldgren J, Parekh A, et al. Dabigatran vs warfarin in patients with atrial fibrillation. N Engl J Med. 2009;361:1139-51.
- 27. Ezekowitz MD, Wallentin L, Connolly SJ, Parekh A, Chernick MR, Pogue J, et al. Dabigatran and warfarin in vitamin K antagonist naïve and experienced cohorts with atrial fibrillation. Circulation. 2010;122:2246-53.
- 28. Diener HC, Connolly SJ, Ezekowitz MD, Wallentin L, Reilly PA, Yang S, et al. Dabigatran compared to warfarin in patients with atrial fibrillation and previous transient ischemic attack or stroke: a subgroup analysis of the RE-LY trial [abstract]. Lancet Neurol. 2010;12:1157-63.
- 29. Wallentin L, Yusuf S, Ezekowitz MD, Alings M, Flather M, Franzosi MG, et al. Efficacy and safety of dabigatran compared to warfarin at different levels of international normalized ratio control for stroke prevention in atrial fibrillation: an analysis of the RE-LY trial. Lancet. 2010;376:975-83.
- 30. Hohnloser SH, Oldgren J, Yang S, Wallentin L, Ezekowitz M, Reilly P, et al. Myocardial ischemic events in patients with atrial fibrillation treated with dabigatran or warfarin in the RE-LY (randomized evaluation of long-term anticoagulation therapy) trial. Circulation. 2012;125:669-76.
- 31. Hart RG, Diener HC, Yang S, Connolly SJ, Wallentin L, Reilly PA, et al. Intracranial hemorrhage in atrial fibrillation patients during anticoagulation with warfarin or dabigatran: the RE-LY trial. Stroke. 2012 Jun;43(6):1511-7.
- 32. Healey JS, Eikelboom J, Douketis J, Wallentin L, Oldgren J, Yang S, et al. Periprocedural bleeding and thromboembolic events with dabigatran compared to warfarin: results from the Randomized Evaluation of Long-Term Anticoagulation Therapy (RE-LY) randomized trial. Circulation. 2012 Jul 17:126(3):343-8.
- 33. Connolly SJ, Wallentin L, Ezekowitz MD, Eikelboom J, Oldgren J, et al. The Long-Term Multicenter Observational Study of Dabigatran Treatment in Patients With Atrial Fibrillation (RELY-ABLE) Study. Circulation. 2013 Jul 16;128(3):237-43. doi: 10.1161/CIRCULATIONAHA.112.001139. Epub 2013 Jun 14.
- 34. Ezekowitz MD, Reilly PA, Nehmiz G, Simmers TA, Nagarakanti R, Parcham-Azad K, et al. Dabigatran with or without concomitant aspirin compared to warfarin alone in patients with nonvalvular atrial fibrillation (PETRO Study). Am J Cardiol. 2007;100:1419-26.
- 35. Giugliano RP, Ruff CT, Braunwald E, Murphy SA, Wiviott SD, Halperin JL, et al. Edoxaban versus warfarin in patients with atrial fibrillation. N Engl J Med. 2013 Nov;369(22): 2093.
- 36. Patel MR, Mahaffey KW, Garg J, Pan G, Singer DE, Hacke W, et al. Rivaroxaban vs warfarin in nonvalvular atrial fibrillation. N Engl J Med. 2011 Sep 8;365(10):883-91.
- 37. Hankey GJ, Patel MR, Stevens SR, Becker RC, Breithardt G, Carolei A, et al. Rivaroxaban compared to warfarin in patients with atrial fibrillation and previous stroke or transient ischaemic attack: a subgroup analysis of ROCKET AF. Lancet Neurol. 2012 Apr:11(4):315-22.
- 38. Anderson LV, Vestergaard P, Deichgraeber P, Lindhold JS, Mortenson LS, Frost L. Warfarin for the prevention of systemic embolism in patients with non-valvular atrial fibrillation: a meta-analysis. Heart. 2008 Dec;94(12):1607-13.
- 39. Agarwal S, Hachmovitch R, Menon V. Current trial-associated outcomes with warfarin in prevention of stroke in patients with nonvalvular atrial fibrillation. A meta-analysis. Arch Intern Med. 2012;172(8):623-31.
- 40. Saxena R, Koudstaal PJ. Anticoagulants for preventing stroke in patients with nonrheumatic atrial fibrillation and a history of stroke or transient ischemic stroke. Cochrane Database of Systematic Reviews. 2004. Issue 2. Art. No.:CD000185.
- 41. Aguilar MI, Hart R. Oral anticoagulants for preventing stroke in patients with non-valvular atrial fibrillation and no previous history of stroke or transient ischemic stroke. Cochrane Database of Systematic Reviews. 2005, Issue 3. Art. No.:CD001927.
- 42. Ezekowitz MD, Levine JA. Preventing stroke in patients with atrial fibrillation. JAMA. 1999;281:1830-5.
- 43. Rothberg MB, Celestin C, Flore LD, Lawler E, Cook JR. Warfarin plus aspirin after myocardial infarction or the acute coronary syndrome: meta-analysis with estimates of risk and benefit. Ann Intern Med. 2005;143:41-250.
- 44. Lassen MR, Raskob GE, Gallus A, Pineo G, Chen D, Portman RJ. Apixaban or enoxaparin for thromboprophylaxis after knee replacement. N Engl J Med. 2009 Aug 6;361(6):594-604. doi: 10.1056/NEJMoa0810773.
- 45. Lassen MR, Raskob GE, Gallus A, Pineo G, Chen D, Hornick P. Apixaban versus enoxaparin for thromboprophylaxis after knee replacement (ADVANCE-2): a randomised double-blind trial. Lancet. 2010 Mar 6;375(9717):807-15. doi: 10.1016/S0140-6736(09)62125-5.
- 46. Lassen MR, Gallus A, Raskob GE, Pineo G, Chen D, Ramirez LM. Apixaban versus enoxaparin for thromboprophylaxis after hip replacement. N Engl J Med. 2010 Dec 23;363(26):2487-98. doi: 10.1056/NEJMoa1006885.
- 47. Schulman S, Kearon C, Kakkar AK, Mismetti P, Schellong S, et al. Dabigatran versus warfarin in the treatment of acute venous thromboembolism. N Engl J Med. 2009 Dec 10;361(24):2342-52. doi: 10.1056/NEJMoa0906598.
- Schulman S, Kakkar AK, Goldhaber SZ, Schellong S, Eriksson H, et al. Treatment of Acute Venous Thromboembolism With Dabigatran or Warfarin and Pooled Analysis. Circulation. 2014;129:764-72. doi: 10.1161/CIRCULATIONAHA.113.004450. Epub 2013 Dec 16.
- 49. Schulman S, Kearon C, Kakkar AK, Schellong S, et al. Extended Use of Dabigatran, Warfarin or Placebo in Venous Thromboembolism. N Engl J Med. 2013 Feb; 368(8):709-18.
- 50. Buller HR, Decousus H, Ğrosso MA, Mercuri M, Middleldorp S, Prins MH, et al. Edoxaban versus warfarin for the treatment of symptomatic venous thromboembolism. N Engl J Med. 2013 Oct;369(15): 1406-1415.
- Ériksson BI, Borris LC, Friedman RJ, Haas S, Huisman M, Kakkar AK, et al. Rivaroxaban vs enoxaparin for thromboprophylaxis after hip arthroplasty. N Engl J Med. 2008 Jun 26;358(26):2765-75.
- 52. Kakkar AK, Brenner B, Dahl OE, Eriksson BI, Mouret P, Muntz J, et al. Extended duration rivaroxaban vs short-term enoxaparin for the prevention of venous thromboembolism after total hip arthroplasty: a double-blind, randomized controlled trial. Lancet. 2008 Jul 5;372(9632):31-9.
- 53. Lassen MR, Ageno W, Borris LC, Lieberman JR, Rosencher N, Bandel TJ, et al. Rivaroxaban vs enoxaparin for thromboprophylaxis after total knee arthroplasty. N Engl J Med. 2008 Jun 26;358(26):2776-86.





- 54. Turpie AG, Lassen MR, Davidson BL, Bauer KA, Gent M, Kwong LM, et al. Rivaroxaban vs enoxaparin for thromboprophylaxis after total knee arthroplasty (RECORD4): a randomized trial. Lancet. 2009 May 16;373(9676):1673-80.
- EINSTEIN Investigators, Bauersachs R, Berkowitz SD, Brenner B, Buller HR, Decousus H, et al. Oral rivaroxaban for symptomatic venous thromboembolism. N Engl J Med. 2010 Dec 23;363(26):2499-510.
- 56. EINSTEIN-PE Investigators, Büller HR, Prins MH, Lensin AW, Decousus H, Jacobson BF, et al. Oral rivaroxaban for the treatment of symptomatic pulmonary embolism. N Engl J Med. 2012 Apr 5;366(14):1287-97.
- 57. Hutten BA, Prins MH. Duration of treatment with vitamin K antagonists in symptomatic venous thromboembolism. Cochrane Database of Systematic Reviews. 2006, Issue 1. Art. No.:CD0001367.
- 58. van der Heijden JF, Hutten BA, Buller HR, Prins MH. Vitamin K antagonists or low-molecular-weight heparin for the long term management of symptomatic venous thromboembolism. Cochrane Database of Systematic Reviews. 2001, Issue 3. Art. No.:CD002001.
- 59. Brookenthal KR, Freedman KB, Lotke PA, Fitzgerald RH, Lonner JH. A meta-analysis of thromboembolic prophylaxis in total knee arthroplasty. J Arthroplasty. 2001;16(3):293-300.
- 60. Cundiff DK, Manyemba J, Pezzullo JC. Anticoagulants vs non-steroidal anti-inflammatories or placebo for treatment of venous thromboembolism. Cochrane Database of Systematic Reviews. 2006, Issue 1. Art. No.:CD003746.
- 61. Di Nisio M, Porreca E, Ferrante N, Otten HM, Cuccurullo F, Rutjes AWS. Primary prophylaxis for venous thromboembolism in ambulatory cancer patients receiving chemotherapy. Cochrane Database of Systematic Reviews 2012, Issue 2. Art. No.: CD008500.
- 62. Uchino K, Hernandez AV. Dabigatran association with higher risk of acute coronary events. Meta-analysis of non inferiority randomized controlled trials. Arch Intern Med. 2012;172(5):397-402.





# Therapeutic Class Overview Insulins

# **Therapeutic Class**

**Overview/Summary:** This review will focus on the antidiabetic insulins, including human insulin products and synthetic insulin analogs. <sup>1-17</sup> Insulin products are Food and Drug Administration (FDA)approved improve glycemic control in patients with diabetes mellitus (DM) type 1 and type 2. DM is a group of metabolic disorders with types 1 and 2 being the broadest categories. All categories of DM ultimately results in hyperglycemia, but the etiologies for each are distinct and may include reduced insulin secretion, decreased glucose utilization, or increased glucose production. Due to the metabolic dysregulation of DM, secondary pathophysiologic changes in multiple organ systems occur. Examples of severe complications that may occur include end-stage renal disease (ESRD), nontraumatic lower extremity amputation, and adult blindness. Additionally, it also predisposes the patient to cardiovascular disease. 18 Overall, there are a variety of oral and injectable antidiabetic agents currently available to treat diabetes. Available insulin products are summarized in Table 1. Insulin therapy is usually administered by subcutaneous injection, which allows for prolonged absorption and less pain compared to intramuscular injection. 1-17,19 Additionally, regular insulin is also formulated as an inhalation.<sup>4</sup> At least one formulation of all insulin products are supplied in multidose vials with only regular insulin not being formulated in a prefilled pen or syringe. 1-17 Inhaled insulin powder is formulated in disposable, single-use cartridges, known as Technosphere® which provided a more efficient inhalation device than what has been used in the past.<sup>4</sup> Another inhaled formulation of regular insulin, Exubera<sup>®</sup>, was previously FDA-approved; however, this agent was removed from the market in 2007 due to low patient and provider acceptance. <sup>20</sup> All insulin products have at least one formulation with a concentration of 100 units/mL (U-100). Two agents are also formulated with a higher concentration, regular insulin as 500 units/mL (U-500; Humulin® R U-500) and insulin glargine as 300 units/mL (U-300; Toujeo® SoloSTAR). 1-17

Table 1. Current Medications Available in the Therapeutic Class 1-17

Generic	FDA-Approved Indications	Dosage Form/Strength	Generic
(Trade Name) Single Entity Products		Form/Strength	Availability
	To improve altreamic control	Contributor o	<u> </u>
Insulin aspart	To improve glycemic control	Cartridge:	
(NovoLog <sup>®</sup> , NovoLog <sup>®</sup>	in diabetes mellitus*	100 units/mL	
FlexPen, NovoLog® PenFill)			
		Pen:	_
		100 units/mL	
		Vial:	
		100 units/mL	
Insulin detemir	To improve glycemic control	Pen:	
(Levemir®, Levemir® FlexPen,	in diabetes mellitus*	100 units/mL	
Levemir® FlexTouch)			-
		Vial:	
		100 units/mL	
Insulin glargine	To improve glycemic control	Pen:	
(Lantus <sup>®</sup> , Lantus <sup>®</sup> SoloSTAR,	in diabetes mellitus*	100 units/mL	
Toujeo <sup>®</sup> SoloSTAR)		(Lantus <sup>®</sup> SoloSTAR)	
		300 units/mL	_
		(Toujeo <sup>®</sup> SoloSTAR)	
		,	
		Vial:	





Generic (Trade Name)	FDA-Approved Indications	Dosage Form/Strength	Generic Availability
(Trade Italie)		100 units/mL	7 tv unubmey
Insulin glulisine (Apidra <sup>®</sup> , Apidra <sup>®</sup> SoloSTAR)	To improve glycemic control in diabetes mellitus*	Pen: 100 units/mL	
		Vial: 100 units/mL	-
Insulin lispro, human recombinant analog (Humalog <sup>®</sup> , Humalog <sup>®</sup>	To improve glycemic control in diabetes mellitus*	Cartridge: 100 units /mL	
KwikPen)		Pen: 100 units /mL	-
		Vial: 100 units /mL	
Insulin NPH (isophane), human recombinant (Humulin <sup>®</sup> N, Humulin <sup>®</sup> N U-	To improve glycemic control in diabetes mellitus*	Pen: 100 units/mL	-
100 Pen, Novolin <sup>®</sup> N, Novolin <sup>®</sup> N ReliOn)		Vial: 100 units/mL	
Insulin regular, human recombinant	To improve glycemic control in diabetes mellitus* Treatment of diabetic	Inhalation powder (Afrezza®): 4 units/cartridge	
(Afrezza <sup>®</sup> , Humulin <sup>®</sup> R, Humulin <sup>®</sup> R U-500, Novolin <sup>®</sup> R)	patients with marked insulin resistance*,†	8 units/cartridge	-
		Vial: 100 U/mL 500 U/mL(Humulin <sup>®</sup> R U-500)	
Combination Products			
Insulin aspart/insulin aspart protamine (NovoLog® Mix 70/30,	To improve glycemic control in diabetes mellitus*	Pen: 70/30 units/mL	_
NovoLog <sup>®</sup> 70/30 Flex Pen)		Vial: 70/30 units/mL	
Insulin lispro/insulin lispro protamine (Humalog® Mix 50/50, Humalog® Mix 75/25, Humalog® Mix 50/50 KwikPen, Humalog® Mix 75/25 KwikPen)	To improve glycemic control in diabetes mellitus*	Pen: 50/50 units/mL 75/25 units/mL	_
		Vial: 50/50 units/mL 75/25 units/mL	
Insulin, regular/insulin, NPH, human recombinant (Humulin® 70/30, Humulin®	To improve glycemic control in diabetes mellitus*	Pen: 70/30 units/mL	_
70/30 KwikPen, Humulin <sup>®</sup> 70/30 Pen, Novolin <sup>®</sup> 70/30, Novolin <sup>®</sup> 70/30 ReliOn)		Vial: 70/30 units/mL	_

FDA=Food and Drug Administration





<sup>\*</sup>Includes diabetes mellitus type 1 and type 2. Generally, these agents have not been studied for the treatment of type 2 diabetes in pediatric patients. Additionally, some agents may carry an indication for use in pediatric patients, but have never been studied in that population. †Humulin<sup>®</sup> R U-500 only

#### **Evidence-based Medicine**

- There are numerous clinical trials demonstrating the safety and efficacy of insulin products in the management of diabetes type 1 and 2.<sup>21-142</sup> Of note, only head-to-head or active-comparator trials have been included as insulin is a well-established treatment.
- The safety and efficacy of inhaled regular insulin (Afrezza®) in both diabetes type 1 and type 2. Clinical trials were 24 weeks each. 4,143,144
  - o For type 1 diabetes, inhaled regular insulin was non-inferior to insulin aspart for mean reduction in HbA₁c. However, it provided less HbA₁c reduction than insulin aspart (-0.4% vs 0.21%). On the other hand, there was a reduction in the rate of hypoglycemia (9.8 vs 14.0 events per subject month; P<0.0001) and less weight gain (−0.39 kg vs 0.93 kg; P=0.0102) with inhaled regular insulin.
  - o For type 2 diabetes, mean reduction in HbA<sub>1c</sub> was significantly greater in the insulin group compared to the placebo group (-0.82% vs -0.42%; 95% confidence interval [CI]: −0.57 to −0.23; P<0.0001).
- The safety and efficacy of insulin glargine U-300 (Toujeo<sup>®</sup>) was evaluated in four clinical trials. Each study compared insulin glargine U-300 to insulin glargine U-100 in an open label design over 26 weeks of therapy.
  - In all studies, insulin glargine U-300 was shown to be non-inferior to insulin glargine U-100. Additionally, the dose of basal glargine insulin required was higher in all studies for U-300 (requiring 11% to 17.5% more units). Generally, both U-100 and U-300 had similar rates of adverse events, including hypoglycemia and all three studies showed similar changes in weight.<sup>12,71-73</sup>
- Differences in safety and efficacy of insulin preparations are modest with slightly better improvement in in HbA<sub>1c</sub> with the rapid-acting analogues compared to regular insulin. 44,45
- Long-acting insulin analogs have been shown to be at least as effective as NPH insulin in HbA<sub>1c</sub> reduction, with some studies showing a significant improvement associated with the long-acting insulin analogs compared with NPH insulin with similar rates of side effects.<sup>64,102,103,105</sup>
- When comparing the long-acting analogs head-to-head, several trials have demonstrated noninferiority between the products in the same outcomes when used in the management of type 1 diabetes and as add-on therapy in type 2 diabetics. 46,47,75-77
- When comparing the long-acting analogs head-to-head, several trials have demonstrated noninferiority between the products in the same outcomes when used in the management of type 1 diabetes and as add-on therapy in type 2 diabetics.

## **Key Points within the Medication Class**

- According to Current Clinical Guidelines: 145-155
  - The goal of treatment for both type 1 and type 2 DM is to control hyperglycemia and reduce the risk of long-term complications.
  - For patients with type 1 DM, insulin therapy is required due to pathogenesis of the disease.
     The standard approach to therapy is a regimen that includes long-acting basal insulin and rapid-acting prandial insulin tailored to the individual.
  - For type 2 DM, there are many more options for therapy, including the insulin products, oral antidiabetic agents, and other injectable antidiabetic agents.
    - **§** Metformin remains the cornerstone of most antidiabetic treatment regimens.
    - **§** Patients with a high HbA<sub>1c</sub> will likely require combination or triple therapy in order to achieve glycemic goals.
    - § At this time, uniform recommendations on the best agent to be combined with metformin cannot be made; therefore, advantages and disadvantages of specific antidiabetic agents for each patient should be considered.
  - For both conditions, the trend in treatment is toward a patient-centered approach focusing on patient needs, preferences and tolerances, individualized treatment, and flexibility in the





choice of drugs, the over-riding goal being to improve glycemic control while minimizing adverse effects.

- Other Key Facts: 1-17
  - Insulin therapy is usually administered by subcutaneous injection. Regular insulin is also formulated as an inhalation. At least one formulation of all insulin products are supplied in multidose vials with only regular insulin not being formulated in a prefilled pen or syringe. 1-17
  - All insulin products have at least one formulation with a concentration of 100 units/mL. Two agents are also formulated with a higher concentration, regular insulin as 500 units/mL (Humulin® R U-500) and insulin glargine as 300 units/mL (Toujeo® SoloSTAR).
  - A Risk Evaluation and Mitigation Strategy (REMS) is required for this inhaled regular insulin and includes requirements for patient evaluation and testing prior to initiating therapy in order to ensure appropriate patient selection (e.g., avoiding this agent in patients with underlying chronic lung disease).
  - There are currently no generic formulations of insulin; however, there are several products available over-the-counter.

- NovoLog® [package insert]. Princeton (NJ): Novo Nordisk Inc.; 2015 Feb.
- Apidra® [package insert]. Bridgewater (NJ): Sanofi-Aventis U.S. LLC; 2015 Feb.
- Humalog® [package insert]. Indianapolis (IN): Eli Lilly and Company; 2015 Feb.
- Afrezza® [package insert]. Danbury (CT): MannKind Corporation; 2014 Oct. Humulin® R [package insert]. Indianapolis (IN): Eli Lilly and Company; 2015 Mar.
- Humulin® R U-500 [package insert]. Indianapolis (IN): Eli Lilly and Company; 2014 Sep.
- Novolin® R [package insert]. Princeton (NJ): Novo Nordisk Inc.; 2013 Mar.
- Humulin® N [package insert]. Indianapolis (IN): Eli Lilly and Company; 2015 Feb.
- Novolin® N [package insert]. Princeton (NJ): Novo Nordisk Inc.; 2015 Feb.
- Levemir® [package insert]. Princeton (NJ): Novo Nordisk Inc.; 2015 Feb.
- Lantus<sup>®</sup> [package insert]. Bridgewater (NJ): Sanofi-Aventis U.S. LLC; 2015 Feb. Toujeo<sup>®</sup> [package insert]. Bridgewater (NJ): Sanofi-Aventis U.S. LLC; 2015 Feb.
- 13. NovoLog® Mix 70/30 [package insert]. Princeton (NJ): Novo Nordisk Inc.; 2015 Feb.
- 14. Humalog® Mix 50/50 [package insert]. Indianapolis (IN): Eli Lilly and Company; 2013 Nov.
- Humalog® Mix 75/25 [package insert]. Indianapolis (IN): Eli Lilly and Company; 2013 Nov.
   Humulin® 70/30 [package insert]. Indianapolis (IN): Eli Lilly and Company; 2015 Feb.
- 17. Novolin® 70/30 [package insert]. Princeton (NJ): Novo Nordisk Inc.; 2013 Mar.
- 18. Powers AC. Chapter 344. Diabetes Mellitus. In: Longo DL, Fauci AS, Kasper DL, Hauser SL, Jameson JL, Loscalzo J, editors. Harrison's Principles of Internal Medicine. 18th edition. New York: McGraw-Hill; 2012. http://accessmedicine.mhmedical.com
- 19. Hormones and synthetic substitutes 68:00, Antidiabetic agents 68:20, Insulins 68:20.08. In: McEvoy GK, editor; American Hospital Formulary Service. AHFS drug information 2007 [monograph on the Internet]. Bethesda (MD): American Society of Health-System Pharmacists; 2007 [cited 2012 Aug]. Available from: http://online.statref.com.
- 20. Nuffer W, Trujillo JM, Ellis SL. Technosphere insulin (Afrezza): a new, inhaled prandial insulin. Ann Pharmacother. 2015 Jan:49(1):99-106. doi: 10.1177/1060028014554648.
- 21. Home PD, Hallgren P, Usadel KH, Sane T, Faber J, Grill V, et al. Pre-meal insulin aspart compared with pre-meal soluble human insulin in type 1 diabetes. Diabetes Clin Res Pract. 2006 Feb;71(2):131-9.
- 22. Raskin P, Guthrie RA, Leiter L, Riis A, Jovanovic L. Use of insulin aspart, a fast-acting insulin analog, as the mealtime insulin in the management of patients with type 1 diabetes. Diabetes Care. 2000;23(5):583-8.
- Mathiesen ER, Kinsley B, Amiel SA, Heller S, McCance D, Duran S, et al. Maternal glycemic control and hypoglycemia in type 1 diabetic pregnancy. Diabetes Care. 2007 Apr;30(4):771-6.
- 24. Garg SK, Rosenstock J, Ways K. Optimized Basal-bolus insulin regimens in type 1 diabetes: insulin glulisine versus regular human insulin in combination with Basal insulin glargine. Endocr Pract. 2005;11(1):11-7.
- 25. Dreyer M, Prager R, Robinson A, Busch K, Ellis G, Souhami E, et al. Efficacy and safety of insulin glulisine in patients with type 1 diabetes. Horm Metab Res. 2005;37(11):702-7.
- 26. Philotheou A, Arslanian S, Blatniczky L, Peterkova V, Souhami E, Danne T. Comparable efficacy and safety of insulin glulisine and insulin lispro when given as part of a Basal-bolus insulin regimen in a 26-week trial in pediatric patients with type 1 diabetes. Diabetes Technol Ther. 2011 Mar;13(3):327-34.
- 27. van Ban AC, Bode BW, Sert-Langeron C, DeVries JH, Charpentier G. Insulin glulisine compared to insulin aspart and to insulin lispro administered by continuous subcutaneous insulin infusion in patients with type 1 diabetes: a randomized controlled trial. Diabetes Technol Ther. 2011 Jun;13(6):607-14.
- 28. Rave K, Klein O, Frick AD, Becker RHA. Advantage of premeal-injected insulin glulisine compared with regular human insulin in subjects with type 1 diabetes. Diabetes Care. 2006 Aug;29(8):1812-7.





- Anderson JH Jr, Brunelle RL, Koivisto VA, Pfutzner A, et al. Reduction of postprandial hyperglycemia and frequency of hypoglycemia in IDDM patients on insulin-analog treatment. Multicenter Insulin Lispro Study Group. Diabetes. 1997;46(2):265-70
- 30. Fairchild JM, Amber GR, Genoud-Lawton CH, Westman EA, Chan A, Howard NJ, et al. Insulin lispro versus regular insulin in children with type 1 diabetes on twice daily insulin. Pediatr Diabetes. 2000 Sep;1(3):135-41.
- 31. Mortensen H, Kocova M, Teng LY, Keiding J, Bruckner I, Philotheou A. Biphasic insulin aspart vs human insulin in adolescents with type 1 diabetes on multiple daily insulin injections. Pediatr Diabetes. 2006 Feb;7(1):4-10.
- 32. Chen JW, Lauritzen T, Bojesen A, Christiansen JS. Multiple mealtime administration of biphasic insulin aspart 30 versus traditional basal-bolus human insulin treatment in patients with type 1 diabetes. Diabetes Obes Metab. 2006 Nov;8(6):682-9.
- 33. Bode B, Weinstein R, Bell D, et al. Comparison of insulin aspart with buffered regular insulin and insulin lispro in continuous subcutaneous insulin infusion: A randomized study in type 1 diabetes. Diabetes Care 2002;25:439-444.
- 34. Weinzimer SA, Ternand C, Howard C, et al. A randomized trial comparing continuous subcutaneous insulin infusion of insulin aspart versus insulin lispro in children and adolescents with type 1 diabetes. Diabetes Care 2008;31:210-5.
- 35. Colquitt J, Royle P, Waugh N. Are analogue insulins better than soluble in continuous subcutaneous insulin infusion? Results of a meta-analysis. Diabet Med. 2003;20(10):863-6.
- 36. McSorley PT, Bell PM, Jacobsen LV, Kristensen A, Lindholm A. Twice-daily biphasic insulin aspart 30 versus biphasic human insulin 30: a double-blind crossover study in adults with type 2 diabetes mellitus. Clin Ther. 2002 Apr;24(4):530-9.
- 37. Bretzel RG, Arnolds S, Medding J, Linn Ť. A direct efficacy and safety comparison of insulin aspart, human soluble insulin, and human premix insulin (70/30) in patients with type 2 diabetes. Diabetes Care. 2004 May;27(5):1023-7.
- 38. Niskanen L, Jensen LE, Rastam J, Nygaard-Pedersen L, Erichsen K, Vora JP. Randomized, multinational, open-label, 2-period, crossover comparison of biphasic insulin aspart 30 and biphasic insulin lispro 25 and pen devices in adult patients with type 2 diabetes mellitus. Clin Ther. 2004;26(4):531-40.
- 39. Dailey G, Rosenstock J, Moses RG, Ways K. Insulin glulisine provides improved glycemic control in patients with type 2 diabetes. Diabetes Care. 2004;27(10):2363-8.
- 40. Rayman G, Profozic V, Middle M. Insulin glulisine imparts effective glycaemic control in patients with type 2 diabetes. Diabetes Res Clin Pract. 2007;76:304-12.
- 41. Rosenstock J, Ahmann AJ, Colon G, Scism-Bacon J, Jiang H, Martin S. Advancing insulin therapy in type 2 diabetes, previously treated with glargine plus oral agents: prandial premixed (insulin lispro protamine suspension/lispro) vs basal/bolus (glargine/lispro) therapy. Diabetes Care. 2008 Jan;31(1):20-5.
- 42. Vignati L, Anderson JH Jr, Iversen PW. Efficacy of insulin lispro in combination with NPH human insulin twice per day in patients with insulin-dependent or non-insulin-dependent diabetes mellitus. Multicenter Insulin Lispro Study Group. Clin Ther. 1997;19(6):1408-21.
- 43. Anderson JH Jr, Brunelle RL, Koivisto VA, Trautmann ME, Vignati L, DiMarchi R. Improved mealtime treatment of diabetes mellitus using an insulin analogue. Multicenter Insulin Lispro Study Group. Clin Ther. 1997;19(1):62-72.
- 44. Plank J, Siebenhofer A, Berghold A, Jeitler K, et al. Systematic review and meta-analysis of short-acting insulin analogs in patients with diabetes mellitus. Arch Intern Med. 2005;165(12):1337-44.
- 45. Siebenhofer A, Plank J, Berghold A, Jeitler K, Horvath K, Narath M, et al. Short-acting insulin analogs versus regular human insulin in patients with diabetes mellitus (review). Cochrane Database Syst Rev. 2006 Apr 19;(2):CD003287.
- 46. Pieber TR, Treichel HC, Hompesch B, Philotheou A, Mordhorst L, Gall MA, et al. Comparison of insulin detemir and insulin glargine in subjects with type 1 diabetes using intensive insulin therapy. Diabet Med. 2007 Jun;24(6):635-42.
- 47. Heller S, Koenen C, Bode B, et al. Comparison of insulin detemir and insulin glargine in a basal-bolus regimen, with insulin aspart as the mealtime insulin, in patients with type 1 diabetes: a 52-week, multinational, randomized, open-label, parallel-group, treat-to-target noninferiority trial. Clin Ther 2009;31:2086-97.
- 48. Vague P, Selam JL, Skeie S, De Leeuw I, Elte JW, Haahr H, Kristensen A, Draeger E. Insulin detemir is associated with more predictable glycemic control and reduced risk of hypoglycemia than NPH insulin in patients with type 1 diabetes on a basal-bolus regimen with premeal insulin aspart. Diabetes Care. 2003; 26(3):590-6.
- 49. Hermansen K, Fontaine P, Kukolja KK, Peterkova V, Leth G, Gall MA. Insulin analogs (insulin detemir and insulin aspart) versus traditional human insulins (NPH insulin and regular human insulin) in basal-bolus therapy for patients with type 1 diabetes. Diabetologia. 2004;47(4):622-9.
- 50. Home P, Bartley P, Russell-Jones D, Hanaire-Broutin H, Heeg JE, Abrams P, et al. Insulin detemir offers improved glycemic control compared with NPH insulin in people with type 1 diabetes. Diabetes Care. 2004 May;27(5):1081-7.
- 51. Russell-Jones D, Simpson R, Hylleberg B, Draeger E, Bolinder J. Effects of QD insulin detemir or neutral protamine Hagedorn on blood glucose control in patients with type 1 diabetes mellitus using a basal-bolus regimen. Clin Ther. 2004 May;26(5):724-36
- 52. Standl E, Lang H, Roberts A. The 12-month efficacy and safety of insulin detemir and NPH insulin in basal-bolus therapy for the treatment of type 1 diabetes. Diabetes Technol Ther. 2004;6(5):579-88.
- 53. De Leeuw I, Vague P, Selam JL, Skeie S, Lang H, Draeger E, Elte JW. Insulin detemir used in basal-bolus therapy in people with type 1 diabetes is associated with a lower risk of nocturnal hypoglycaemia and less weight gain over 12 months in comparison to NPH insulin. Diabetes Obes Metab. 2005;7(1):73-82.
- 54. Pieber TR, Draeger E, Kristensen A, Grill V. Comparison of three multiple injection regimens for type 1 diabetes: morning plus dinner or bedtime administration of insulin detemir vs morning plus bedtime NPH insulin. Diabet Med. 2005;22(7):850-7.
- 55. Kølendorf K, Ross GP, Pavlic-Renar I, Perriello G, et al. Insulin detemir lowers the risk of hypoglycemia and provides more consistent plasma glucose levels compared with NPH insulin in Type 1 diabetes. Diabet Med. 2006;23(7):729-35.
- 56. Robertson KJ, Schoenle E, Gucev Z, Mordhorst L, Gall MA, Ludvigsson J. Insulin detemir compared with NPH insulin in children and adolescents with type 1 diabetes. Diabet Med. 2007;24:27-34.





- 57. Bartley PC, Bogoev M, Larsen J, et al. Long-term efficacy and safety of insulin detemir compared to Neutral Protamine Hagedorn insulin in patients with Type 1 diabetes using a treat-to-target basal-bolus regimen with insulin aspart at meals: a 2-year, randomized, controlled trial. Diabet Med 2008;25:442-9.
- 58. Ratner RE, Hirsch IB, Neifing JL, Garg SK, Mecca TE, Wilson CA. Less hypoglycemia with insulin glargine in intensive insulin therapy for type 1 diabetes. U.S. Study Group of Insulin Glargine in Type 1 Diabetes. Diabetes Care. 2000;23(5):639-43.
- 59. Tan CY, Wilson DM, Buckingham B. Initiation of insulin glargine in children and adolescents with type 1 diabetes. Pediatr Diabetes. 2004 Jun;5(2):80-6.
- Ashwell SG, Amiel SA, Biloust RW, Dashora U, Heller SR, Hepburn DA, et al. Improved glycaemic control with insulin glargine plus insulin lispro: a multicentre, randomized, cross-over trial in people with type 1 diabetes. Diabet Med. 2006 Mar;23(3):285-92
- 61. Herwig J, Scholl-Schilling G, Böhles H. Glycaemic control and hypoglycaemia in children, adolescents and young adults with unstable type 1 diabetes mellitus treated with insulin glargine or intermediate-acting insulin. J Pediatr Endocrinol Metab. 2007 Apr;20(4):517-25.
- 62. Kudva YC, Basu A, Jenkins GD, Pons GM, Vogelsang DA, Rizza RA, et al. Glycemic variation and hypoglycemia inpatients with well-controlled type 1 diabetes on a multiple daily insulin injection program with use of glargine and Ultralente as basal insulin. Endocr Pract. 2007 May-Jun;13(3):244-50.
- 63. Chatterjee S, Jarvis-Kay J, Rengarajan T, Lawrence IG, McNally PG, Davies MJ. Glargine versus NPH insulin: efficacy in comparison with insulin aspart in a basal bolus regimen in type 1 diabetes-the glargine and aspart study (GLASS) a randomized cross-over study. Diabetes Res Clin Pract. 2007 Aug;77(2):215-22.
- 64. Manini R, Forlani G, Moscatiello S, Zannoni C, Marzocchi R, Marchesini G. Insulin glargine improves glycemic control and health-related quality of life in type 1 diabetes. Nutr Metab Cardiovasc Dis. 2007 Sept;17(7):493-8.
- 65. Rosenstock J, Park G, Simmerman J. Basal insulin glargine (HOE 901) versus NPH insulin in patients with type 1 diabetes on multiple daily insulin regimens. Diabetes Care. 2000 Aug;23(8):1137-42.
- 66. Rossetti P, Pampanelli S, Fanelli C, Porcellati F, Costa E, Torlone E, et al. Intensive replacement of basal insulin in patients with type 1 diabetes given rapid-acting insulin analog at mealtime. Diabetes Care. 2003 Mar;26(5):1490-6.
- 67. Pesić M, Zivić S, Radenković S, Velojić M, Dimić D, Antić S. Comparison between basal insulin glargine and NPH insulin in patients with diabetes type 1 on conventional intensive insulin therapy. Vojnosanit Pregl. 2007 April;64(4):247-52.
- 68. Dundar BN, Dundar N, Eren E. Comparison of the efficacy and safety of insulin glargine and insulin determir with NPH insulin in children and adolescents with type 1 diabetes mellitus receiving intensive insulin therapy. J Clin Res Pediatr Endocrinol. 2009;1(4):181-7.
- 69. Chase HP, Arslanian S, White NH, et al. Insulin glargine versus intermediate-acting insulin as the basal component of multiple daily injection regimens for adolescents with type 1 diabetes mellitus. J Pediatr 2008;153:547-53.
- 70. Ahern JAH, Boland EA, Doane R, Ahern JJ, Rose P, Vincent M, et al. Insulin pump therapy in pediatrics: a therapeutic alternative to safely lower A1C levels across all age groups. Pediatr Diabetes. 2002 Mar;3(1):10-5.
- 71. Riddle MC, Bolli GB, Ziemen M, Muehlen-Bartmer I, Bizet F, Home PD, et al. New insulin glargine 300 units/mL versus glargine 100 units/mL in people with type 2 diabetes using basal and mealtime insulin: glucose control and hypoglycemia in a 6-month randomized controlled trial (EDITION 1). Diabetes Care. 2014 Oct;37(10):2755-62. doi: 10.2337/dc14-0991. Epub 2014 Jul 30.
- 72. Yki-Järvinen H, Bergenstal R, Ziemen M, Wardecki M, Muehlen-Bartmer I, Boelle E, et al. New insulin glargine 300 units/mL versus glargine 100 units/mL in people with type 2 diabetes using oral agents and basal insulin: glucose control and hypoglycemia in a 6-month randomized controlled trial (EDITION 2). Diabetes Care. 2014 Dec;37(12):3235-43. doi: 10.2337/dc14-0990. Epub 2014 Sep 5.
- 73. Bolli GB, Riddle MC, Bergenstal RM, Ziemen M, Sestakauskas K, Goyeau H, et al. New insulin glargine 300 U/ml compared with glargine 100 U/ml in insulin-naïve people with type 2 diabetes on oral glucose-lowering drugs: a randomized controlled trial (EDITION 3). Diabetes Obes Metab. 2015 Apr;17(4):386-94. doi: 10.1111/dom.12438. Epub 2015 Feb 12.
- 74. Meneghini LF, Rosenberg KH, Koenen C, Merilainen MJ, Lükkeke HJ. Insulin detemir improves glycemic control with less hypoglycemia and no weight gain in patients with type 2 diabetes who were insulin naïve or treated with NPH or insulin glargine: clinical practice experience from a German subgroup of the PREDICTIVE study. Diabetes Obes Metab. 2007 May;9(3):418-27.
- 75. Hollander P, Cooper J, Bregnhøj J, et al. A 52-week, multinational, open-label, parallel-group, noninferiority, treat-to-target trial comparing insulin detemir with insulin glargine in a basal-bolus regimen with mealtime insulin aspart in patients with type 2 diabetes. Clin Ther 2008;30:1976-87.
- 76. Raskin P, Gylvin T, Weng W, et al. Comparison of insulin detemir and insulin glargine using a basal-bolus regimen in a randomized, controlled clinical study in patients with type 2 diabetes. Diabetes Metab Res Rev 2009;25:542-8.
- 77. Rosenstock J, Davies M, Home PD, et al. A randomised, 52-week, treat-to-target trial comparing insulin detemir with insulin glargine when administered as add-on to glucose-lowering drugs in insulin-naive people with type 2 diabetes. Diabetologia 2008;51:408-16.
- 78. King AB. Once-daily insulin detemir is comparable to once-daily insulin glargine in providing glycemic control over 24 hour in patients with type 2 diabetes: a double-blind, randomized, crossover study. Diabetes Obes Metab. 2009 Jan;11(1):69-71.
- 79. Meneghini L, Kesavadev J, Demissie M, Nazeri A, and Hollander P. Once-daily initiation of basal insulin as add-on to metformin: a 26-week, randomized, treat-to-target trial comparing insulin detemir with insulin glargine in patients with type 2 diabetes. Diabetes Obes Metab 2013;15(8):729-736.
- 80. Liebl A, Prager R, Binz K, et al. Comparison of insulin analogue regimens in people with type 2 diabetes mellitus in the PREFER Study: a randomized controlled trial. Diabetes Obes Metab 2009;11:45-52.
- 81. Haak T, Tiengo A, Draeger E, Suntaum M, Waldhausl W. Lower within-subject variability of fasting blood glucose and reduced weight gain with insulin detemir compared to NPH insulin in patients with type 2 diabetes. Diabetes Obes Metab. 2005 Jan;7(1):56-64.





- 82. Fajardo Montañana C, Hernández Herrero C, Rivas Fernández M. Less weight gain and hypoglycaemia with once-daily insulin detemir than NPH insulin in intensification of insulin therapy in overweight Type 2 diabetes patients: the PREDICTIVE BMI clinical trial. Diabet Med 2008;25:916-23.
- 83. Philis-Tsimikas A, Charpentier G, Clauson P, Ravn GM, Roberts VL, Thorsteinsson B. Comparison of once-daily insulin determined with NPH insulin added to a regimen of oral antidiabetic drugs in poorly controlled type 2 diabetes. Clin Ther. 2006 Oct;28(10):1569-81.
- 84. Montanana CF, Herrero CH, Fernandez MR. Less weight gain and hypoglycemia with once-daily insulin detemir than NPH insulin in intensification of insulin therapy in overweight type 2 diabetes patients-the PREDICTIVE BMI clinical trial. Diabet Med. 2008;25:916-23.
- 85. Hermansen K, Davies M, Derezinski T, Martinez Ravn G, Clauson P, Home P. A 26-week, randomized, parallel, treat-to-target trial comparing insulin detemir with NPH insulin as add-on therapy to oral glucose-lowering drugs in insulin-naive people with type 2 diabetes. Diabetes Care. 2006;29(6):1269-74.
- 86. Strojek K, Bebakar WM, Khutsoane DT, Pesic M, Smahelová A, Thomsen HF, et al. Once-daily initiation with biphasic insulin aspart 30 vs insulin glargine in patients with type 2 diabetes inadequately controlled with oral drugs: an open-label, multinational RCT. Curr Med Res Opin. 2009 Dec;25(12):2887-94.
- 87. Bretzel RG, Nuber U, Landgraf W, Owens DR, Bradley Ć, Linn T. Once-daily basal insulin glargine vs thrice-daily prandial insulin lispro in people with type 2 diabetes on oral hypoglycemic agents (APOLLO): an open randomized controlled trial. Lancet. 2008 Mar 29;371(9618):1073-84.
- 88. Buse JB, Wolffenbuttel BHR, Herman WH, Shemonsky NK, Jiang HH, Fahrbach JL, et al. DURAbility of basal vs lispro mix 75/25 insulin efficacy (DURABLE) trial 24-week results. Diabetes Care. 2009;32:1007-13.
- 89. Yki-Järvinen H, Dressler A, Ziemen M. Less nocturnal hypoglycemia and better post-dinner glucose control with bedtime insulin glargine compared with bedtime NPH insulin during insulin combination therapy in type 2 diabetes. Diabetes Care. 2000 Aug;23(8):1130-6.
- 90. Riddle MC, Rosenstock J, Gerich J. The treat-to-target trial: randomized addition of glargine or human NPH insulin to oral therapy of type 2 diabetic patients. Diabetes Care. 2003 Nov;26(11):3080-6.
- 91. Rosenstock J, Fonseca V, McGill JB, et al. Similar progression of diabetic retinopathy with insulin glargine and neutral protamine Hagedorn (NPH) insulin in patients with type 2 diabetes: a long-term, randomised, open-label study. Diabetologia 2009;52:1778-88.
- 92. Fritsche A, Schweitzer MA, Häring HU. Glimepiride combined with morning insulin glargine, bedtime neutral protamine Hagedorn insulin, or bedtime insulin glargine in patients with type 2 diabetes. Ann Intern Med. 2003 June;138(12):952-9.
- 93. Pan CY, Sinnassamy P, Chung KD, Kim KW; LEAD Study Investigators Group. Insulin glargine versus NPH insulin therapy in Asian type 2 diabetes patients. Diabetes Res Clin Pract. 2007 Apr;76(1):111-8.
- 94. Eliaschewitz FG, Calvo C, Valbuena H, Ruiz M, Aschner P, Villena J, et al; HOE 901/4013 LA Study Group. Therapy in type 2 diabetes: insulin glargine vs NPH insulin both in combination with glimepiride. Arch Med Res. 2006 May;37(4):495-501.
- 95. Yki-Järvinen H, Kauppinen-Mäkelin RK, Tiikkainen M, Vähätalo M, Virtamo H, Nikkilä K, et al. Insulin glargine or NPH combined with metformin in type 2 diabetes: the LANMET study. Diabetologia. 2006 Mar;49(3):442-51.
- 96. Holman RR, Thorne KI, Farmer AJ, et al. Addition of biphasic, prandial, or basal insulin to oral therapy in type 2 diabetes. N Engl J Med 2007;357:1716-30.
- 97. Holman RR, Farmer AJ, Davies MJ, et al. Three-year efficacy of complex insulin regimens in type 2 diabetes. N Engl J Med 2009;361:1736-47.
- 98. Garber AJ, Clauson P, Pedersen CB, Kølendorf K. Lower risk of hypoglycemia with insulin detemir than with neutral protamine Hagedorn insulin in older persons with type 2 diabetes: a pooled analysis of phase III trials. J Am Geriatr Soc. 2007 Nov;55(11):1735-40.
- 99. Raslovà K, Tamer SC, Clauson P, Karl D. Insulin detemir results in less weight gain than NPH insulin when used in basal-bolus therapy for type 2 diabetes mellitus, and this advantage increases with baseline body mass index. Clin Drug Investig. 2007;27(4):279-85.
- 100. Siegmund T, Weber S, Blankenfeld H, Oeffner A, Schumm-Draeger PM. Comparison of insulin glargine versus NPH insulin in people with type 2 diabetes mellitus under outpatient-clinic conditions for 18 months using a basal-bolus regimen with a rapid-acting insulin analogue as mealtime insulin. Exp Clin Endocrinol Diabetes. 2007 Jun;115(6):349-53.
- 101. Rosenstock J, Dailey G, Massi-Benedetti M, Fritsche A, Lin Z, Salzman A. Reduced hypoglycemia risk with insulin glargine: a meta-analysis comparing insulin glargine with human NPH insulin in type 2 diabetes. Diabetes Care. 2005;28(4):950-5.
- 102. Horvath K, Jeitler K, Berghold A, Ebrahim SH, Gratzer TW, Plank J, et al. Long-acting insulin analogs versus NPH insulin (human isophane insulin) for type 2 diabetes mellitus. Cochrane Database Sys Rev. 2007 Apr 18;(2):CD005613.
- 103. Bazzano LA, Lee LJ, Shi L, et al. Safety and efficacy of glargine compared with NPH insulin for the treatment of Type 2 diabetes: a meta-analysis of randomized controlled trials. Diabet Med 2008;25:924-32.
- 104. Davidson JA, Liebl A, Christiansen JS, et al. Risk for nocturnal hypoglycemia with biphasic insulin aspart 30 compared with biphasic human insulin 30 in adults with type 2 diabetes mellitus: a meta-analysis. Clin Ther 2009;31:1641-51.
- 105. Fakhoury W, Lockhart I, Kotchie RW, Aagren M, LeReun C. Indirect comparison of once daily insulin detemir and glargine in reducing weight gain and hypoglycemic episodes when administered in addition to conventional oral anti-diabetic therapy in patients with type-2 diabetes. Pharmacology. 2008;82(2):156-63.
- 106. Singh SR, Ahmad F, Lal A, et al. Efficacy and safety of insulin analogs for the management of diabetes mellitus: a meta-analysis. CMAJ 2009;180:385-97.
- 107. Yenigun M, Honka M. Switching patients from insulin glargine-based basal bolus regiments to a once daily insulin detemir-based basal-bolus regimen: results from a subgroup of the PREDICTIVE study. Int J Clin Pract. 2009 Mar;63(3):425-32.
- 108. Ignaut DA, Schwartz SL, Sarwat S, et al. Comparative device assessments: Humalog KwikPen compared with vial and syringe and FlexPen. Diabetes Educ 2009;35:789-98.





- 109. Korytkowski M, Bell D, Jacobsen C, Suwannasari R, and the FlexPen Study Team. A multicenter, randomized, open-label, comparative, two-period crossover trial of preference, efficacy, and safety profiles of a prefilled disposable pen and conventional vial/syringe for insulin injection in patients with type 1 or 2 diabetes mellitus. Clin Ther. 2003;25(11):2836-48.
- 110. Mu PW, Chen YM, Lu HY, Wen XQ, Zhang YH, Xie RY, et al. Effects of a combination of oral anti-diabetes drugs with basal insulin therapy on β-cell function and glycaemic control in patients with newly diagnosed type 2 diabetes. Diabetes Metab Res Rev. 2012;28:236-40.
- 111. Okerson T, Yan P, Stonehouse A, Brodows R. Effects of exenatide on systolic blood pressure in subjects with type 2 diabetes. Am J Hypertens. 2010;23:334-9.
- 112. Diamant M, Van Gaal L, Stranks S, Northrup J, Cao D, Taylor K, et al. Once weekly exenatide compared to insulin glargine titrated to target in patients with type 2 diabetes (DURATION-3): an open-label randomized trial. Lancet. 2010;375:2234-43.
- 113. Diamant M, Van Gaal L, Stranks S, Guerci B, MacConell L, Haber H, et al. Safety and efficacy of once-weekly exenatide compared to insulin glargine titrated to target in patients with type 2 diabetes over 84 weeks. Diabetes Care. 2012;35:683-9.
- 114. Bergenstal R, Lewin A, Bailey T et al. Efficacy and safety of biphasic insulin aspart 70/30 versus exenatide in subjects with type 2 diabetes failing to achieve glycemic control with metformin and a sulfonylurea. Curr Med Res Opin. 2009;25(1): 65-75.
- 115. Heine RJ, Van Gaal LF, Johns D, et al. Exenatide versus insulin glargine in patients with suboptimally controlled type 2 diabetes: a randomized trial. Ann Intern Med. 2005;143(8):559-69.
- 116. Secnik Boye K, Matza LS, Oglesby A, et al. Patient-reported outcomes in a trial of exenatide and insulin glargine for the treatment of type 2 diabetes. Health Qual Life Outcomes. 2006;4:80.
- 117. Nauck MA, Duran S, Kim D. et al. A comparison of twice-daily exenatide and biphasic insulin aspart in patients with type 2 diabetes who were suboptimally controlled with sulfonylurea and metformin: a non-inferiority study. Diabetologia. 2007;50(2):259-67.
- 118. Kabadi MU, Kabadi U. Efficacy of sulfonylureas with insulin in type 2 diabetes mellitus. Ann Pharmacother. 2003;37(11):1572-
- 119. Russell-Jones D, Vaag A, Schmitz O, Sethi BK, Lalic N, Antic S, et al. Liraglutide vs insulin glargine and placebo in combination with metformin and sulfonylurea therapy in type 2 diabetes mellitus (LEAD-5 met+SU): a randomized controlled trial. Diabetologia. 2009;52:2046-55.
- 120. Civera M, Merchante A, Salvador M, Sanz J, Martínez I. Safety and efficacy of repaglinide in combination with metformin and bedtime NPH insulin as an insulin treatment regimen in type 2 diabetes. Diabetes Res Clin Pract. 2008 Jan;79(1):42-7.
- 121. Cesur M, Corapcioglu D, Gursoy A, Gonen S, Özduman M, Emral R, et al. A comparison of glycemic effects of glimepiride, repaglinide, and insulin glargine in type 2 diabetes mellitus during Ramadan fasting. Diabetes Res Clin Pract. 2007 Feb;75(2):141-7.
- 122. Chisalita SI, Lindström T, Eson Jennersjö P, Paulsson JF, Westermark GT, Olsson AG, Arnqvist HJ. Differential lipid profile and hormonal response in type 2 diabetes by exogenous insulin aspart versus the insulin secretagogue repaglinide, at the same glycemic control. Acta Diabetol. 2009 Mar;46(1):35-42. Epub 2008 Sep 6.
- 123. Meneghini LF, Traylor L, Schwartz SL. Improved glycemic control with insulin glargine versus pioglitazone as add-on therapy to sulfonylurea or metformin in patients with uncontrolled type 2 diabetes mellitus (abstract). Endocr Pract. 2010 Jul-Aug;16(4):588-99.
- 124. Dorkhan M, Frid A, Groop L. Differences in effects of insulin glargine or pioglitazone added to oral anti-diabetic therapy in patients with type 2 diabetes: what to add--insulin glargine or pioglitazone? Diabetes Res Clin Pract 2008:82:340-5.
- 125. Aljabri K, Kozak SE, Thompson DM. Addition of pioglitazone or bedtime insulin to maximal doses of sulfonylurea and metformin in type 2 diabetes patients with poor glucose control: a prospective, randomized trial. Am J Med. 2004;15;116(4):230-5.
- 126. Ligvay I, Legendre J, Kaloyanova P, et al. Insulin-based versus triple oral therapy for newly diagnosed type 2 diabetes: which is better? Diabetes Care 2009;32:1789-95.
- 127. Ibrahim MI, Hamdy A, Shafik A, et al. The role of adding metformin in insulin-resistant diabetic pregnant women: a randomized controlled trial. Arch Gynecol Obstet 2014; 289:959–965.
- 128. Spaulonci CP, Bernardes LS, Trindade TC, et al. Randomized trial of metformin vs insulin in the management of gestational diabetes. Am J Obstet Gynecol 2013;209:34.e1-7.
- 129. Niromanesh S, Alavi A, Sharbaf FR, et al. Metformin compared with insulin in the management of gestational diabetes mellitus: A randomized clinical trial. Diabetes Research and Clinical Practice 2012;98:422-429.
- 130. Poolsup N, Suksomboon N, Amin M (2014) Efficacy and Safety of Oral Antidiabetic Drugs in Comparison to Insulin in Treating Gestational Diabetes Mellitus: A Meta-Analysis. PLoS ONE 2014;9(10): e109985. doi:10.1371/journal.pone.0109985.
- 131. Nichols GA, Gomez-Caminero A. Weight changes following the initiation of new anti-hyperglycemic therapies. Diabetes Obes Metab. 2007 Jan;9(1):96-102.
- 132. Black C, Donnelly P, McIntyre L, Royle PL, Shepherd JP, Thomas S. Meglitinide analogs for type 2 diabetes mellitus. Cochrane Database Syst Rev. 2007 Apr 18;(2):CD004654.
- 133. Saenz A, Fernandez-Esteban I, Mataix A, Ausejo M, Roque M, Moher D. Metformin monotherapy for type 2 diabetes mellitus. Cochrane Database Syst Rev. 2005 Jul 20;(3):CD002966.
- 134. Monami M, Dicembrini I, Martelli D, Mannucci E. Safety of dipeptidyl peptidase-4 inhibitors: a meta-analysis of randomized clinical trials. Curr Med Res Opin. 2011;27 Suppl 3:57-64.
- 135. Shyangdan DS, Royle P, Clar C, Sharma P, Waugh N, Snaith A. Glucagon-like peptide analogues for type 2 diabetes mellitus. Cochrane Database of Systematic Reviews 2011, Issue 10. Art. No.: CD006423. DOI: 10.1002/14651858.CD006423.pub2.
- 136. Gangji AS, Cukierman T, Gerstein HC, et al. A systematic review and meta-analysis of hypoglycemia and cardiovascular events: a comparison of glyburide with other secretagogues and with insulin. Diabetes Care. 2007;30(2):389-94.
- 137. Lincoff AM, Wolski K, Nicholls SJ, Nissen SE. Pioglitazone and risk of cardiovascular events in patients with type 2 diabetes mellitus: a meta-analysis of randomized trials. JAMA. 2007 Sep 12;298(10):1180-8.





- 138. Karter AJ, Ahmed AT, Liu J, Moffet HH, Parker MM. Pioglitazone initiation and subsequent hospitalization for congestive heart failure. Diabetic Med. 2005 Aug;22:986-93.
- 139. Nissen SE, Wolski K. Effect of rosiglitazone on the risk of myocardial infarction and death from cardiovascular causes. N Engl J Med. 2007;356(24):2457-71.
- 140. Kheirbek RE, Alemi F, Zargoush M. Comparative effectiveness of hypoglycemic medications among veterans. J Manag Care Pharm. 2013;19(9):740-44.
- 141. The Diabetes Control and Complications Trial Research Group. The effect of intensive treatment of diabetes on the development and progression of long-term complications in insulin-dependent diabetes mellitus. N Engl J Med. 1993;329(14):977-86.
- 142. UK Prospective Diabetes Study (UKPDS) Group. Intensive blood-glucose control with sulphonylureas or insulin compared with conventional treatment and risk of complications in patients with type 2 diabetes (UKPDS 33). Lancet. 1998 Sep 12:352(9131):837-53.
- 143. Bregman D. Clinical study report: Study MKC-TI-171 (A phase 3, multicenter, open-label, randomized, forced-titration clinical trial evaluating the efficacy and safety of Technosphere insulin inhalation powder in combination with basal insulin versus insulin aspart in combination with basal insulin in subjects with type 1 diabetes mellitus over a 24-week treatment period). 2013.
- 144. Shumel B. Clinical study report: Study MKC-TI-175 (A phase 3, multicenter, double-blind, placebo-controlled, randomized, clinical trial evaluating the efficacy and safety of prandial Technosphere insulin inhalation powder versus Technosphere inhalation powder (placebo) in insulin-naive subjects with type 2 diabetes mellitus poorly controlled with oral antidiabetic agents over a 24-week treatment period). 2013.
- 145. The American Diabetes Association. Standards of medical care in diabetes-2014. Diabetes Care. 2014 Jan;37(Suppl 1):S14-80. doi: 10.2337/dc14-S014.
- 146. Inzucchi SE, Bergenstal RM, Buse JB, Diamant M, Ferrannini E, Nauck M, et al. Management of hyperglycemia in type 2 diabetes: a patient-centered approach. Position statement of the American Diabetes Association (ADA) and the European Association for the Study of Diabetes (EASD). Diabetes Care. 2012 Jun;35(6):1364-79.
- 147. Handelsman Y, Mechanick JI, Blonde L, Grunberger G, Bloomgarden ZT, Bray GA, et al. American Association of Clinical Endocrinologists Medical Guidelines for clinical practice for developing a diabetes mellitus comprehensive care plan: executive summary. Endocr Pract. 2011;17:287-302.
- 148. Garber ÁJ, Abrahamson MJ, Barzilay JI, Blonde L, Bloomgarden ZT, Bush MA et al. American Association of Clinical Endocrinologists Comprehensive Diabetes Management Algorithm 2013. Endocr Pract. 2013;19(2):327-36.
- 149. National Institute for Health and Clinical Excellence. Type 2 diabetes: the management of type 2 diabetes. [guideline on the Internet]. London: NICE; 2009 May [cited 2014 Oct]. Available from: http://www.nice.org.uk/guidance/cg87.
- 150. Redmon B, Caccamo D, Flavin P, Michels R, Myers C, O'Connor P, Roberts J, Setterlund L, Smith S, Sperl-Hillen J. Institute for Clinical Systems Improvement. Diagnosis and Management of Type 2 Diabetes Mellitus in Adults. Updated July 2014.
- 151. International Diabetes Federation Clinical Guidelines Task Force. Global guideline for Type 2 diabetes. Brussels: International Diabetes Federation, 2012. [cited Oct 2014]. Available at www.idf.org.
- 152. Silverstein J, Klingensmith G, Copeland K, et al. Care of children and adolescents with type 1 diabetes: a statement of the American Diabetes Association. Diabetes Care 2005;28:186-212.
- 153. Copeland, K.C., Silverstein, J., Moore, K.R., Prazar, G.E., Raymer, T., Shiffman, R.N., & et al. (2013). Management of newly diagnosed type 2 diabetes mellitus (T2DM) in children and adolescents. Pediatrics 2013;131(2):364-382.
- 154. National Institute for Clinical Excellence. Type 1 diabetes: diagnosis and management of type 1 diabetes in children, young people, and adults [guideline on the internet]. London (UK): National Institute for Clinical Excellence; 2014 July [cited 2014 Oct]. Available from: http://www.nice.org.uk/guidance/cg015.
- 155. Chiang JL, Kirkman MS, Laffel LMB, and Peters AL; Type 1 Diabetes Sourcebook Authors. Type 1 Diabetes Through the Life Span: A Position Statement of the American Diabetes Association. Diabetes Care 2014;37(7):2034-2054.Home PD, Hallgren P, Usadel KH, Sane T, Faber J, Grill V, et al. Pre-meal insulin aspart compared with pre-meal soluble human insulin in type 1 diabetes. Diabetes Clin Res Pract. 2006 Feb;71(2):131-9.
- 156. Clinical Pharmacology [database on the internet]. Tampa (FL): Gold Standard, Inc.; 2015 [cited 2015 April 15]. Available from: http://www.clinicalpharmacology.com.
- 157. Micromedex® Healthcare Series [intranet database]. Version 5.1. Greenwood Village, Colo: Thomson Healthcare. [Cited 2014 Sep]. Available from: http://www.thomsonhc.com/.
- 158. Drug Facts and Comparisons [database on the Internet]. St. Louis: Wolters Kluwer Health, Inc.; 2013 [cited 2014 Sep]. Available from: http://online.factsandcomparisons.com.









# Therapeutic Class Overview Sedative Hypnotics

# **Therapeutic Class**

## Overview/Summary:

Insomnia is the most common sleep disorder in adulthood, affecting 33 to 69% of the population. It is estimated that five to ten percent of adults experience specific insomnia disorders. <sup>1,2</sup> Insomnia is a disorder that results from a difficulty in initiating or maintaining sleep, waking too early, or sleep that is considered nonrestorative or poor quality. <sup>1,3</sup> Furthermore, individuals with insomnia must also report at least one of the following types of daytime impairment as a result of the difficulties experienced with sleep: fatigue/malaise; impairment in memory, attention, or concentration; social or work-related dysfunction; poor school performance; irritability; day time sleepiness; loss of motivation, energy, or initiative; increased tendency for work or driving related accidents/errors; tension headaches; gastrointestinal symptoms; or concerns/worries about sleep. In individuals with insomnia, these complaints occur despite having sufficient opportunity and circumstances for sleep. <sup>1,2</sup> According to the International Classification of Sleep Disorders, insomnia may be classified as one of the following: short-term insomnia, chronic insomnia or other insomnia (defined as patients who experience difficulty initiating or maintaining sleep but do not meet all of the criteria for either short-term or chronic insomnia). <sup>2</sup>

There are several classes of medications available for the management of insomnia. 4-6 Doxepin (Silenor®) is a tricyclic antidepressant that is Food and Drug Administration (FDA)-approved for the treatment of insomnia characterized by difficulties with sleep maintenance. The exact mechanism by which doxepin exerts its therapeutic effect on insomnia has not been elucidated; however, it is most likely due to antagonism of the histamine-1 receptor. Ramelteon (Rozerem®) is a melatonin agonist that binds to melatonin receptors with much higher affinity compared to melatonin.8 Similar to ramelteon, tasimelteon (Hetlioz<sup>®</sup>) is also a melatonin agonist and it is indicated for the treatment non-24 hour sleep-wake disorder, a disorder that is characterized by the extension of the natural sleepwake cycle beyond 24 hours. 9 Suvorexant (Belsomra®) belongs to a novel class of orexin receptor antagonists and is thought to suppress the wake-drive by blocking the binding of wake-promoting neuropeptides. 10 Doxepin, ramelteon, tasimelteon and suvorexant are not available generically; however; doxepin is available generically in higher doses that are approved for the treatment of depression and anxiety. 6 Benzodiazepines relieve insomnia by reducing sleep latency and increasing total sleep time. Benzodiazepines increase stage two sleep while decreasing rapid eye movement sleep, stage three and stage four sleep. 5 The benzodiazepines bind to y-aminobutyric acid subtype A (GABA<sub>△</sub>) receptors in the brain, thereby stimulating GABAergic transmission and hyperpolarization of neuronal membranes.<sup>5</sup> The benzodiazepines primarily differ in their duration of action. Triazolam (Halcion®) has a short duration of action, while estazolam (ProSom®) and temazepam (Restoril®) are intermediate-acting agents. Flurazepam (Dalmane®) and quazepam (Doral®) are generally considered long-acting benzodiazepines. <sup>11-15</sup> All of the benzodiazepines are available generically with the exception of quazepam. The nonbenzodiazepine sedative hypnotics are structurally distinct from the benzodiazepines resulting in more specific activity at the GABA receptor. As a result, the nonbenzodiazepine sedative hypnotics are associated with less anxiolytic and anticonvulsant activity compared to the benzodiazepines. <sup>4</sup> Zaleplon (Sonata®) has a duration of approximately one hour, and thus is an effective treatment for patients with difficulty falling asleep. 16 Zolpidem has a duration of less than two and a half hours and may also be useful for patients with difficulties initiating sleep. Zolpidem is available in as an immediate-release tablet (Ambien®), oral spray (Zolpimist®), sublingual tablet (Edluar® and Intermezzo®) and extended-release tablet (Ambien CR®). The sublingual tablet (Intermezzo®) is the only zolpidem formulation that is approved for the treatment of insomnia due to middle-of-the-night awakenings. 17-21 Of the nonbenzodiazepine sedative hypnotics, eszopiclone (Lunesta®) has the longest half-life (approximately five to seven hours); therefore it is effective in treating sleep onset insomnia and sleep maintenance insomnia.<sup>22</sup> Currently zaleplon, eszopiclone and zolpidem (immediate-release and extended-release tablets) are available generically.





Table 1. Current Medications Available in the Therapeutic Class<sup>7-21</sup>

Generic	Table 1. Current Medications Available in the Therapeutic Class <sup>(*2)</sup> Generic Food and Drug Administration Approved Dosage Generic			
(Trade Name)	Food and Drug Administration Approved Indications	Dosage Form/Strength	Availability	
Doxepin	Treatment of insomnia characterized by	Tablet:	Availability	
(Silenor®)	difficulties with sleep maintenance	3 mg		
(Silerior)	difficulties with sleep maintenance		-	
Estazolam	Short-term treatment of insomnia characterized	6 mg Tablet:		
(ProSom <sup>®*</sup> )	by difficulty in falling asleep, frequent nocturnal	1 mg	а	
	awakenings, and/or early morning awakenings	2 mg		
Eszopiclone	Treatment of insomnia	Tablet:		
(Lunesta <sup>®</sup> )		1 mg	_	
		2 mg		
		3 mg		
Flurazepam	Treatment of insomnia characterized by	Capsule:		
(Dalmane <sup>®*</sup> )	difficulty in falling asleep, frequent nocturnal	15 mg	а	
	awakenings, and/or early morning awakenings	30 mg		
Quazepam	Treatment of insomnia characterized by	Tablet:		
(Doral <sup>®</sup> )	difficulty in falling asleep, frequent nocturnal	15 mg	-	
	awakenings, and/or early morning awakenings			
Ramelteon	Treatment of insomnia characterized by	Tablet:		
(Rozerem <sup>®</sup> )	difficulty with sleep onset	8 mg	-	
Suvorexant	Treatment of insomnia characterized by	Tablet:		
(Belsomra®)	difficulties with sleep onset and/or sleep	5 mg		
,	maintenance	10 mg	_	
		15 mg		
		20 mg		
Tasimelteon	Treatment of non-24-hour sleep-wake disorder	Capsule:		
(Hetlioz <sup>®</sup> )	Trouble of their 21 floar cloop waite alcorder	20 mg	-	
Temazepam	Short-term treatment of insomnia	Capsule:		
(Restoril <sup>®</sup> *)	Chert term a caunent or meening	7.5 mg		
(Trootorii )		15 mg	а	
		22.5 mg	а	
		30 mg		
Triazolam	Short-term treatment of insomnia	Tablet:		
(Halcion <sup>®*</sup> )	Onort term treatment of mooning	0.125 mg	0	
(Halolott )		0.125 mg	а	
Zaleplon	Short-term treatment of insomnia	Capsule:		
(Sonata <sup>®*</sup> )	Short-term treatment of insomina	5 mg	0	
(Soliata )		10 mg	а	
Zolpidem	Short-term treatment of insomnia characterized	Extended-release		
(Ambien <sup>®</sup> *,	by difficulties with sleep initiation <sup>†</sup> , treatment of	tablet:		
Ambien CR <sup>®*</sup> ,	insomnia characterized by difficulties with	6.25 mg		
Edluar <sup>®</sup> ,	sleep onset and/or sleep maintenance <sup>‡</sup> ,			
Intermezzo <sup>®</sup> ,	treatment of insomnia when a middle-of-the-	12.5 mg		
Zolpimist®)	night awakening is followed by difficulty	Immediate release		
Zoipinnist )		Immediate-release		
	returning to sleep <sup>§</sup>	tablet:	а	
		5mg		
		10 mg		
		Cubling and talate		
		Sublingual tablet:		
		5 mg*		
		10 mg*		
		1.75 mg <sup>†</sup>		





Generic (Trade Name)	Food and Drug Administration Approved Indications	Dosage Form/Strength	Generic Availability
		3.5 mg†	
		Oral mist: 5 mg/ actuation	

<sup>\*</sup>Generic available in at least one dosage form or strength.

#### **Evidence-based Medicine**

- The result of clinical studies consistently demonstrate that the sedative hypnotics are more effective compared to placebo in patients experiencing insomnia. 22-84
- The result of several meta-analyses have demonstrated that the benzodiazepine significantly improve sleep latency and total sleep time in patients with insomnia. 77,78,80,81,84
- Some studies indicate that zaleplon may result in less residual effects and rebound insomnia when compared to zolpidem. 63,65
- Several agents have demonstrated efficacy in the presence of various comorbidities or specific subpopulations. Eszopiclone and ramelteon have been found to be beneficial across multiple symptoms, including sleep disturbances, mood disturbances, anxiety and hot flashes in peri- and postmenopausal women. <sup>55,35</sup> Eszopiclone has also been found to improve sleep-related symptoms in patients with depression, Parkinson disease, and post-traumatic stress disorder. <sup>29,32,33</sup> Ramelteon has demonstrated efficacy in patients with comorbid generalized anxiety disorder and also in patients with substance abuse. 41,57 Zolpidem extended-release has demonstrated efficacy, when coadministered with escitalopram, in patients with both major depressive disorder as well as generalized anxiety disorder. 70,71 Zolpidem and zaleplon have both demonstrated safety and efficacy in patients with nonpsychotic psychiatric disorders. 66 Efficacy has also been established in populations of elderly patients. Doxepin has demonstrated safety and efficacy in elderly patients through 12 weeks, without causing residual sedation or increasing the risk of complex sleep behaviors. <sup>24,28</sup> Eszopiclone has demonstrated safety and efficacy over two weeks in elderly patients and ramelteon over five weeks. <sup>36,50</sup>
- Furthermore, efficacy of the Furthermore, efficacy of the non-benzodiazepine hypnotics has been demonstrated to be sustained for up to one year. Eszopiclone and zolpidem extended-release have demonstrated sustained efficacy through six months while ramelteon and zoloidem immediaterelease have demonstrated sustained efficacy over the course of a year. 30,37,38,56,69,76

#### **Key Points within the Medication Class**

- According to Current Clinical Guidelines:
  - Guidelines do not recommend one sedative hypnotic over another.<sup>1</sup>
  - All agents have been shown to result in positive effects on sleep latency, total sleep time and wake time after sleep onset. Selection of an agent should take into consideration the patient's specific symptom pattern, patient preferences, any comorbid disease states and concurrent medications, as well as the individual side effect profile for each option. Zaleplon and ramelteon have short half-lives, work well to reduce sleep latency and are unlikely to result in residual sedation; however, they have little effect on waking after sleep onset.
  - Eszopiclone and temazepam have longer half-lives, are more likely to improve sleep maintenance, and are more likely to produce residual sedation.
  - Triazolam has been associated with rebound anxiety and is not considered a first-line treatment.1
  - The use of doxepin for insomnia in the absence of co-morbid depression is not addressed in clinical guidelines, as the low-dose formulation was not available when these guidelines were published.1





<sup>†</sup>Ambien® (zolpidem), Edluar® (zolpidem sublingual), and Zolpimist® (zolpidem oral mist).

<sup>‡</sup> Intermezzo® (zolpidem sublingual). § Ambien CR® (zolpidem extended-release).

Depending on the patient's specific complaint of sleep initiation or sleep maintenance, consideration should be given to the pharmacokinetic parameters of the available hypnotics. Agents with a longer half-life may be preferred in those with sleep maintenance issues, while agents with a shorter time to maximum concentration may be preferred in patients with sleep initiation complaints. If a patient does not respond to the initial agent, a different agent within the same class is appropriate after evaluating the patient's response to the first agent.

## Other Key Facts:

- Currently, estazolam, eszopiclone, flurazepam, temazepam, triazolam, zaleplon and zolpidem (immediate-release and extended-release tablets) are available generically.
- However; doxepin is available generically in higher doses that are approved for the treatment of depression and anxiety.6

- Schutte-Rodin S, Broch L, Buysse D, et al. Clinical guideline for the evaluation and management of chronic insomnia in adults. American Academy of Sleep Medicine (AASM). J Clin Sleep Med 2008;4:487-504.
- Bonnet MH, Arand DL. Overview of insomnia. In: Basow DS (Ed). UpToDate [database on the internet]. Waltham (MA): UpToDate; 2012 [cited 2015 May 2]. Available from: http://www.utdol.com/utd/index.do.
- NIH state-of-the-science conference statement on manifestations and management of chronic insomnia in adults. [internet] NIH Consens Sci Statements. 2005 [cited 2015 May 2] Jun 13-15; 22(2) 1-30.
- Bonnet MH, Arand DL. Treatment of insomnia. In: Basow DS (Ed). UpToDate [database on the internet]. Waltham (MA): UpToDate; 2012 [cited 2015 May 2]. Available from: http://www.utdol.com/utd/index.do.
- Dopp JM. Chapter 81. Sleep Disorders. In: Talbert RL, DiPiro JT, Matzke GR, Posey LM, Wells BG, Yee GC, eds. Pharmacotherapy: A Pathophysiologic Approach. 8th ed. New York: McGraw-Hill; 2011. http://www.accesspharmacy.com.ezproxy.mcphs.edu/content.aspx?aID=7990389. Accessed September 3, 2012.
- DRUGS@FDA.com [database on the internet]. Rockville (MD): U.S. Food and Drug Administration [cited 2015 May 2]. Available from: http://www.accessdata.fda.gov/scripts/cder/drugsatfda/index.cfm.
- Silenor® [package insert]. San Diego (CA): Somaxon Pharmaceuticals, Inc; 2010 Mar.
- Rozerem® [package insert]. Deerfield (IL): Takeda Pharmaceuticals America Inc.; 2010 Nov.
- Hetlioz® [package insert on the internet]. Washington (DC): Vanda Pharmaceuticals, Inc.; 2014 Dec. [cited 2015 Apr 30]. Available from: http://www.hetlioz.com/pdf/HetliozPI.pdf.
- 10. Belsomra® [package insert on the internet]. Whitehouse Station (NJ): Genetech, Inc.; 2014 Aug [cited 2015 Apr 30]. Available from: http://www.merck.com/product/usa/pi\_circulars/b/belsomra/belsomra\_pi.pdf.
- Prosom<sup>®</sup> [package insert]. North Chicago (IL): Abbott Laboratories; 2006 Jun.
- 12. Flurazepam<sup>®</sup> [package insert]. Eatontown (NJ): West-ward Pharmaceutical Corp.; 2010 Dec.
- 13. Doral<sup>®</sup> [package insert]. Somerset (NJ): Questcor Pharmaceuticals; 2013 Apr.
- Temazepam® [package insert]. Princeton (NJ): Sandoz Inc.; 2010 Aug.
- 15. Halcion® [package insert]. Peapack (NJ): Greenstone LLC; 2014 Sep.
- 16. Sonata® [package insert]. Bristol (TN): King Pharmaceuticals Inc.; 2011 Aug.
- Ambien® [package insert]. Bridgewater (NJ): Sanofi-Aventis U.S LLC; 2014 Oct. 17.
- Ambien CR® [package insert]. Bridgewater (NJ): Sanofi-Aventis U.S LLC; 2014 Oct.
- Edluar® [package insert]. Somerset (NJ): Meda Pharmaceuticals Inc; 2014 Oct. 20. Intermezzo® [package insert]. Stamford (CT): Purdue Pharma L.P.; 2013 Feb.
- Zolpimist<sup>®</sup> [package insert]. Richmond (VA): ECR Pharmaceuticals; 2013 May.
   Lunesta<sup>®</sup> [package insert]. Marlborough (MA): Sunovion Pharmaceuticals Inc.; 2014 May.
- 23. Drug Facts and Comparisons 4.0 [database on the Internet]. St. Louis: Wolters Kluwer Health, Inc.; 2012 [cited 2015 May 6]. Available from: http://online.factsandcomparisons.com.
- 24. Lankford A, Rogowski R, Essink B, Ludington E, Durrence HH, Roth T. Efficacy and safety of doxepin 6 mg in a four-week outpatient trial of elderly adults with chronic primary insomnia. Sleep Medicine. 2012;13:133-8.
- 25. Scharf M, Rogowski R, Hull S, Cohn M, Mayleben D, Feldman N, et al. Efficacy and safety of doxepin 1, 3, and 6 mg in elderly patients with primary insomnia: a randomized, double-blind, placebo-controlled crossover study. J Clin Psychiatry. 2008;69:1157-64.
- 26. Krystal AD, Lankford A, Durrence HH, Ludington E, Jochelson P, Rogowski R, et al. Efficacy and safety of doxepin 3 and 6 mg in a 35-day sleep laboratory trial in adults with chronic primary insomnia. Sleep. 2011;34(10):1433-42.
- 27. Roth T, Durrence H, Jochelson P, Peterson G, Ludington E, Rogowski R, et al. Efficacy and safety of doxepin 6 mg in a model of transient insomnia. Sleep Medicine. 2010;11:843-7.
- 28. Krystal AD, Durrence HH, Scharf M, Jachelson P, Rogowski R, Ludington E, et al. Efficacy and safety of doxepin 1 and 3 mg in a 12-week sleep laboratory and outpatient trial of elderly subjects with chronic primary insomnia. Sleep. 2010;33(11):1553-61.
- 29. McCall WV, Blocker JN, D'Agostino R, Kimball J, Boggs N, Lasater B, et al. Treatment of insomnia in depressed insomniacs: effects on health-related quality of life, objective and self-reported sleep, and depression. J Clin Sleep Med. 2010;6(4):322-9.
- 30. Zammit G, McNabb L, Caron J, Amato D, Roth T. Efficacy and safety of eszopiclone across six weeks of treatment for primary insomnia. Curr Med Res Opin. 2004 Dec;20(12):1979-91.
- 31. Ancoli-Israel S, Krystal AD, McCall WV, et al. A 12-week, randomized, double-blind, placebo-controlled study evaluating the effect of eszopiclone 2 mg on sleep/wake function in older adults with primary and comorbid insomnia. Sleep. 2010;33:225-34.





- 32. Menza M, Dobkin RD, Marin H, et al. Treatment of insomnia in Parkinson's disease: a controlled trial of eszopiclone and placebo. Mov Disord. 2010;25:1708-14.
- 33. Pollack MH, Hoge EA, Worthington JJ, et al. Eszopiclone for the treatment of posttraumatic stress disorder and associated insomnia: a randomized, double-blind, placebo-controlled trial. J Clin Psychiatry. 2011;72:892-7.
- 34. Erman MK, Zammit G, Rubens R, et al. A polysomnographic placebo-controlled evaluation of the efficacy and safety of eszopiclone relative to placebo and zolpidem in the treatment of primary insomnia. J Clin Sleep Med. 2008;4:229-34.
- 35. Joffe H, Petrillo L, Viguera A, et al. Eszopiclone improves insomnia and depressive and anxious symptoms in perimenopausal and postmenopausal women with hot flashes: a randomized, double-blinded, placebo-controlled crossover trial. Am J Obstet Gynecol. 2010;202:171.e1-11.
- 36. Scharf M, Erman M, Rosengerg R, Seiden D, McCall WV, Amato D, Wessel TC. A two-week efficacy and safety study of eszopiclone in elderly patients with primary insomnia. Sleep. 2005;28(6):720-7.
- Krystal AD, Walsh JK, Laska E, Caron J, Amato DA, Wessel TC, Roth T. Sustained efficacy of eszopiclone over six months of nightly treatment: results of a randomized, double-blind, placebo-controlled study in adults with chronic insomnia. Sleep. 2003 Nov 1:26(7):793-9.
- 38. Walsh JK, Krystal AD, Amato DA, Rubens R, Caron J, Wessel TC, Schaefer K, Roach J, Wallenstein F, Roth T. Nightly treatment of primary insomnia with eszopiclone for six months: effect on sleep, quality of life, and work limitations. Sleep. 2007:30(8):959-68.
- 39. Rosenberg R, Caron J, Roth T, Amato D. An assessment of the efficacy and safety of eszopiclone in the treatment of transient insomnia in healthy adults. Sleep Med. 2005;6:15-22.
- 40. Uchimura N, Kamijo A, Kuwahara H, Uchiyama M, Shimizu T, Chiba S, et al. A randomized placebo-controlled polysomnographic study of eszopiclone in Japanese patients with primary insomnia. Sleep Med. 2012 Dec;13(10):1247-53.
- 41. Johnson MW, Suess PÉ, Griffiths RR. Ramelteon: a novel hypnotic lacking abuse liability and sedative adverse effects. Arch Gen Psych. 2006 Oct;63:1149-57.
- 42. Roth T, Stubbs C, Walsh JK. Ramelteon (TAK-375), a selective MT1/MT2-receptor agonist, reduces latency to persistent sleep in a model of transient insomnia related to a novel sleep environment. Sleep. 2005;28(3):303-7.
- 43. Mayer G, Wang-Weigand S, Roth-Schechter B, et al. Efficacy and safety of six-month nightly ramelteon administration in adults with chronic primary insomnia. Sleep. 2009;32:351-60.
- 44. Uchiyama M, Hamamura M, Kuwano T, et al. Evaluation of subjective efficacy and safety of ramelteon in Japanese subjects with chronic insomnia. Sleep Med. 2011;12:119-26.
- Uchiyama M, Hamamura M, Kuwano T, et al. Long-term safety and efficacy of ramelteon in Japanese patients with chronic insomnia. Sleep Med. 2011;12:127-33.
- 46. Gooneratne NS, Gehrman P, Gurubhagavatula I, et al. Effectiveness of ramelteon for insomnia symptoms in older adults with obstructive sleep apnea: a randomized placebo-controlled pilot study. J Clin Sleep Med. 2010;6:572-80.
- 47. Uchimura N, Ogawa A, Hamamura M, Hashimoto T, Nagata H, Uchiyama M. Efficacy and safety of ramelteon in Japanese adults with chronic insomnia: a randomized, double-blind, placebo-controlled study [abstract]. Expert Rev Neurother. 2011;11(2):215-24.
- 48. Kohsaka M, Kanemura T, Taniguci M, Kuwahara H, Mikami A, Kamikawa K, et al. Efficacy and tolerability of ramelteon in a double-blind, placebo-controlled, crossover study in Japanese patients with chronic primary insomnia [abstract]. Expert Rev Neurother. 2011:11(10):1389-97.
- 49. Wang-Weigand S, Watissee M, Roth T. Use of a post-sleep questionnaire-interactive voice response system (PSQ-IVRS) to evaluate the subjective sleep effects of ramelteon in adults with chronic insomnia. Sleep Medicine. 2011;12:920-3.
- 50. Roth T, Seiden D, Sainati S, Wang-Weigand S, Zhang J, Zee P. Effects of ramelteon on patient-reported sleep latency in older adults with chronic insomnia. Sleep Med. 2006 Jun;7(4):312-8.
- 51. Erman M, Seiden D, Zammit G, Sainati S, Zhang J. An efficacy, safety, and dose response study of ramelteon in patients with chronic primary insomnia. Sleep Med. 2006;7:17-24.
- 52. Wang-Weigand S, McCue M, Ogrinc F, Mini L. Effects of ramelteon 8 mg on objective sleep latency in adults with chronic insomnia on nights 1 and 2: pooled analysis. Curr Med Res and Opin. 2009;25(5):1209-13.
- 53. Zammit G, Schwartz H, Roth T, Wang-Weigand S, Sainati S, Zhang J. The effects of ramelteon in a first-night model of transient insomnia. Sleep Medicine. 2009;10:55-9.
- 54. Zammit G, Wang-Weigand S, Rosenthal M, Peng X. Effect of ramelteon on middle of the night balance in older adults with chronic insomnia. J Clin Sleep Med. 2009;5(1):34-40.
- 55. Dobkin RD, Menza M, Bienfait KL, Allen LA, Marin H, Gara MA. Ramelteon for the treatment of insomnia in menopausal women. Menopause Int. 2009;15(1):13-8.
- 56. Richardson GS, Zammit G, Wang-Weigand S, Zhang J. Safety and subjective sleep effects of ramelteon administration in adults and older adults with chronic primary insomnia: a one-year, open-label study. J Clin Psychiatry. 2009;70(4):467-76.
- 57. Gross PK, Nourse R, Wasser TE. Ramelteon for insomnia symptoms in a community sample of adults with generalized anxiety disorder: an open label study. J Clin Sleep Med. 2009;5(1):28-33.
- 58. Herring WJ, Connor KM, Ivgy-May N, Snyder E, Liu K, Snavely DB, et al. Suvorexant in Patients with Insomnia: Results from Two 3-Month Randomized Controlled Clinical Trials. Biol Psychiatry. 2014 Oct 23. [Epub ahead of print].
- 59. Michelson D, Snyder E, Paradis E, Chengan-Lui M, Snavely DB, Hutzelmann J, et al. Safety and efficacy of suvorexant during 1-year treatment of insomnia with subsequent abrupt treatment discontinuation: a phase 3 randomized, double-blind, placebo-controlled trial. Lancet Neurol. 2014 May; 13(5):461-71.
- Sun H, Kennedy WP, Wilbraham D, Lewis N, Calder N, Xiaodong Li, et al. Effects of Suvorexant, an Orexin Receptor Antagonist, on Sleep Parameters as Measured by Polysomnography in Healthy Men. Sleep. 2013 Feb 1;36(2):259-67.
- 61. Rajaratnam SM, Polymeropoulos MH, Fisher DM, Roth T, Scott C, Birznieks G, et al. Melatonin agonist tasimelteon (VEC-162) for transient insomnia after sleep-time shift: two randomised controlled multicentre trials. Lancet. 2009;373(9662):482-91.
- 62. Huang YS, Hsu SC, Liu SI, et al. A double-blind, randomized, comparative study to evaluate the efficacy and safety of zaleplon vs zolpidem in shortening sleep latency in primary insomnia. Chang Gung Med J. 2011;34:50-6.





- 63. Danjou P, Paty I, Fruncillo R, Worthington P, Unruh M, Cevallos W, Martin P. A comparison of the residual effects of zaleplon and zolpidem following administration five to two hours before awakening. Br J Clin Pharmacol. 1999;48:367-74.
- Verster JC, Volkerts ER, Schreuder AHCML, Eijken EJE, van Heuckelum JHG, Veldhuijzen DS, et al. Residual effects of middle-of-the-night administration of zaleplon and zolpidem on driving ability, memory functions, and psychomotor performance. J Clin Psychopharmacol. 2002 Dec;22(6):576-83.
- 65. Dundar Y, Dodd S, Strobl J, Boland A, Dickson R, Walley T. Comparative efficacy of newer hypnotic drugs for the short-term management of insomnia: a systematic review and meta-analysis. Hum Psychopharmacol Clin Exp. 2004:19:305-22.
- 66. Elie R, Ruther E, Farr I, Emilien G, Salinas E. Sleep latency is shortened during four weeks of treatment with zaleplon, a novel nonbenzodiazepine hypnotic. Zaleplon Clinical Study Group. J Clin Psychiatry. 1999 Aug;60(8):536-44.
- Zammit GK, Corser B, Doghramji K, Fry JM, James S, Krystal A, et al. Sleep and residual sedation after administration of zaleplon, zolpidem, and placebo during experimental middle-of-the-night awakening. J Clin Sleep Med. 2006 Oct 15;2(4):417-
- 68. Hindmarch I, Legangneux E, Stanley N, Emegbo S, Dawson J. A double-blind, placebo-controlled investigation of the residual psychomotor and cognitive effects of zolpidem-MR in healthy elderly volunteers. Br J Clin Pharmacol. 2006;62(5):538-45.
- 69. Krystal AD, Erman M, Zammit GK, et al. Long-term efficacy and safety of zolpidem extended-release 12.5 mg, administered three to seven nights per week for 24 weeks, in patients with chronic primary insomnia: a six-month, randomized, double-blind, placebo-controlled, parallel-group, multicenter study. Sleep. 2008;31:79-90.
- 70. Fava M, Asnis GM, Shirvastava RK, Lydiard B, Bastani B, Sheehan DV, et al. Improved insomnia symptoms and sleep-related next-day functioning in patients with comorbid major depressive disorder and insomnia following concomitant zolpidem extended-release 12.5 mg and escitalopram treatment: a randomized controlled trial. J Clin Psychiatry. 2011;72(7):914-28.
- 71. Fava M, Asnis GM, Shrivastava R, Lydiard B, Bastani B, Sheehan D, et al. Zolpidem extended-release improves sleep and next-day symptoms in comorbid insomnia and generalized anxiety disorder. J Clin Psychopharmacol. 2009;29:222-30.
- 72. Erman M, Guiraud A, Joish VN, Lerner D. Zolpidem extended-release 12.5 mg associated with improvements in work performance in a six month randomized, placebo-controlled trial, Sleep, 2008;31(10):1371-8.
- 73. Roth T, Hull SG, Lankford A, Rosenberg R, Scharf MB. Low-dose sublingual zolpidem tartrate is associated with dose-related improvement in sleep onset and duration in insomnia characterized by middle of the night awakenings. Sleep. 2008;31(9):1277-84.
- 74. Staner L, Eriksson M, Cornette F, et al. Sublingual zolpidem is more effective than oral zolpidem in initiating early onset of sleep in the post-nap model of transient insomnia: a polysomnographic study. Sleep Med. 2009;10:616-20.
- 75. Staner C, Joly F, Jacquot N, et al. Sublingual zolpidem in early onset of sleep compared to oral zolpidem: polysomnographic study in patients with primary insomnia. Curr Med Res Opin. 2010;26:1423-31.
- 76. Roehrs TA, Randall S, Harris E, et al. Twelve months of nightly zolpidem does not lead to dose escalation: a prospective placebo-controlled study. Sleep. 2011;34:207-12.
- Roth T, Roehrs T, Vogel G. Zolpidem in the treatment of transient insomnia: a double-blind, randomized comparison with placebo. Sleep. 1995 May;18(4):246-51.
- 78. Scharf M, Roth T, Vogel G, Walsh J. A multicenter, placebo-controlled study evaluating zolpidem in the treatment of chronic insomnia. J Clin Psychiatry. 1994 May;55(5):192-9.
- Valente KD, Hasan R, Tavares SM, Gattaz WF. Lower doses of sublingual Zolpidem are more effective than oral Zolpidem to anticipate sleep onset in healthy volunteers. Sleep Med. 2013 Jan;14(1):20-3.
- 80. Holbrook A, Crowther R, Lotter A, Cheng C, King D. Meta-analysis of benzodiazepine use in the treatment of insomnia. CMAJ. 2000 Jan 25;162(2):225-33.
- Smith M, Perlis M, Park A, Smith M, Pennington J, Giles D, et al. Comparative meta-analysis of pharmacotherapy and behavior therapy for persistent insomnia. Am J Psychiatry. 2002 Jan;159(1):5-11.
- 82. Nowell PD, Mazumdar S, Buysse DJ, Dew MA, Reynolds CF, Kupfer DJ. Benzodiazepines and zolpidem for chronic insomnia. A meta-analysis of treatment efficacy. JAMA. 1997 Dec 24/31;278(24):2170-7.

  83. Buscemi N, Vandermeer B, Friesen C, Bialy L, Tubman M, Ospina M, Klassen TP, Witmans M. The efficacy and safety of drug
- treatments for chronic insomnia in adults: a meta-analysis of RCTs. J Gen Intern Med. 2007 Sep;22(9):1335-50.
- Winkler A, Auer C, Doering BK, Rief W, et al. Drug treatment of primary insomnia: a meta-analysis of polysomnographic randomized controlled trials. CNS Drugs. 2014 Sep;28(9):799-816.
- Sack RL, Auckley D, Auger RR, Carskadon MA, Wright KP, Vitiello MV, et al. Circadian rhythm sleep disorders: part II, advanced sleep phase disorder, delayed sleep phase disorder, free-running disorder, and irregular sleep-wake rhythm. An American Academy of Sleep Medicine review. Sleep. 2007 Nov;30(11):1484-501.





# Therapeutic Class Overview Beta-adrenergic antagonists (single-entity)

Therapeutic Class Overview/Summary: The beta-adrenergic blocking agents ( $\beta$ -blockers) are Food and Drug Administration (FDA)-approved for the treatment of angina, arrhythmias, essential tremor, heart failure, hypertension, hypertrophic aortic stenosis, migraine prophylaxis, myocardial infarction, and pheochromocytoma. The  $\beta$ -blockers differ with regards to their adrenergic-receptor blocking, membrane stabilizing and intrinsic sympathomimetic activities, as well as lipophilicity. There are at least three distinct types of  $\beta$  receptors distributed throughout the body ( $\beta$ 1,  $\beta$ 2, and  $\beta$ 3).  $\beta$ 1-receptors are located predominantly in the heart and kidneys.  $\beta$ 2-receptors are located in the lungs, gastrointestinal tract, liver, uterus, vascular smooth muscle, and skeletal muscle.  $\beta$ 3-receptors are located in fat cells.  $\beta$ -blockers primarily exert their effects through a blockade of  $\beta$ 1 and  $\beta$ 2 receptor subtypes. Agents that have a greater affinity for  $\beta$ 1 receptors are considered to be cardioselective. These agents may be safer in patients with asthma, chronic obstructive pulmonary disease, and peripheral vascular disease because they produce less inhibition of  $\beta$ 2 receptors, which mediate vasoconstriction and bronchospasm. Cardioselectivity is dose dependent; therefore,  $\beta$ 2 blockade can occur at higher doses. Carvedilol and labetalol also block  $\alpha$ -adrenergic receptors.

Current clinical guidelines identify  $\beta$ -blockers as effective in many indications. Their place in therapy varies depending on indication and other patient specific factors. Specific treatment guidelines are summarized in Table 12. <sup>29-61</sup> The beta-adrenergic blocking agents that are included in this review are listed in Table 1 and comparative information on cardioselectivity is highlighted in Table 2. This review encompasses all dosage forms and strengths for the single-entity products. A significant majority of these agents are available as a generic product.

Table 1. Current Medications Available in the Therapeutic Class 1-26

Generic (Trade Name)	Food and Drug Administration-Approved Indications	Dosage Form/Strength	Generic Availability
Acebutolol HCl (Sectral®*)	Management of ventricular premature beats; hypertension alone or in combination with other antihypertensives	Capsule: 200 mg 400 mg	а
Atenolol (Tenormin <sup>®</sup> *)	To decrease angina frequency and increase exercise tolerance due to coronary atherosclerosis; hypertension alone or in combination with other antihypertensives; hemodynamically stable patients with definite or suspected acute myocardial infarction to reduce cardiovascular mortality	Tablet: 25 mg 50 mg 100 mg	а
Betaxolol HCl (Kerlone <sup>®</sup> *)	Hypertension alone or in combination with other antihypertensives	Tablet: 10 mg 20 mg	а
Bisoprolol fumarate (Zebeta <sup>®</sup> *)	Hypertension alone or in combination with other antihypertensives	Tablet: 5 mg 10 mg	а
Carvedilol (Coreg <sup>®</sup> *)	Essential hypertension, alone or in combination with other antihypertensives; mild to severe chronic heart failure of ischemic or cardiomyopathic origin to increase survival and, also, to reduce the risk of hospitalizations; reduce cardiovascular mortality in clinically stable patients who have survived the acute phase	Tablet: 3.125 mg 6.25 mg 12.5 mg 25 mg	а





Generic (Trade Name)	Food and Drug Administration-Approved Indications	Dosage Form/Strength	Generic Availability
	of a myocardial infarction and have a left ventricular ejection fraction of ≤40% (with or without symptomatic heart failure)		
Carvedilol Phosphate (Coreg CR)	Essential hypertension, alone or in combination with other antihypertensives; mild to severe chronic heart failure of ischemic or cardiomyopathic origin to increase survival and, also, to reduce the risk of hospitalizations; reduce cardiovascular mortality in clinically stable patients who have survived the acute phase of a myocardial infarction and have a left ventricular ejection fraction of ≤40% (with or without symptomatic heart failure)	Extended-release capsule: 10 mg 20 mg 40 mg 80 mg	-
Esmolol (Brevibloc <sup>®</sup> *)	Intraoperative and Postoperative Tachycardia and/or Hypertension that occur during induction and tracheal intubation, during surgery, on emergence from anesthesia and in the postoperative period; Supraventricular Tachycardia or Noncompensatory Sinus Tachycardia, short term control of ventricular rate in patients with atrial fibrillation or atrial flutter in perioperative, postoperative, or other emergent circumstances	Injection: 10 mg/mL  IV solution (Brevibloc®): 10 mg/mL 20 mg/mL	а
Labetalol HCl (Trandate <sup>®</sup> *)	Hypertension alone or in combination with other antihypertensives (tablet); Hypertension, control of blood pressure in severe hypertension (injection)	Injection: 5 mg/mL Tablet: 100 mg 200 mg 300 mg	а
Metoprolol tartrate (Lopressor®*)	Angina, long-term maintenance treatment; Hypertension alone or in combination with other antihypertensives; Hemodynamically stable patients with definite or suspected acute myocardial infarction to reduce cardiovascular mortality	Injection: 5 mg/5 mL Tablet: 25 mg 50 mg 100 mg	а
Metoprolol succinate (Toprol XL®*)	Angina, long-term maintenance treatment; Hypertension alone or in combination with other antihypertensives; Stable, symptomatic (NYHA Class II or III) heart failure of ischemic, hypertensive, or cardiomyopathic origin; Hemodynamically stable patients with definite or suspected acute myocardial infarction to reduce cardiovascular mortality	Extended-release tablet: 25 mg 50 mg 100 mg 200 mg	а
Nadolol (Corgard <sup>®</sup> *)	Angina, long-term maintenance treatment; Hypertension alone or in combination with	Tablet: 20 mg	а



Generic (Trade Name)	Food and Drug Administration-Approved Indications	Dosage Form/Strength	Generic Availability
,	other antihypertensives	40 mg	
Nebivolol HCl (Bystolic®*)	Hypertension alone or in combination with other antihypertensives	80 mg Tablet: 2.5 mg 5 mg 10 mg 20 mg	-
Penbutolol sulfate (Levatol®)	Mild to moderate arterial hypertension alone or in combination with other antihypertensives	Tablet: 20 mg	-
Pindolol	Hypertension alone or in combination with other antihypertensives	Tablet: 5 mg 10 mg	а
Propranolol HCI (Hemangeol®, Inderal LA®*, Inderal XL®, Innopran XL®)	To decrease angina frequency and increase exercise tolerance due to coronary atherosclerosis (24-hour capsule); Persistent premature ventricular extrasystoles that impair the well-being of the patient and do not respond to conventional measures (injection); Short-term treatment of supraventricular tachycardia, including Wolff-Parkinson-White syndrome and thyrotoxicosis, to decrease ventricular rate (injection); To abolish tachyarrhythmias due to excessive catecholamine action during anesthesia when other measures fail (injection); To control ventricular rate in life-threatening digitalis-induced arrhythmias (injection); To control ventricular rate in patients with atrial fibrillation and a rapid ventricular response(tablet); Hypertension alone or in combination with other antihypertensives; Improves NYHA functional class in symptomatic patients with hypertropic subaortic stenosis (24-hour capsule); Reduce cardiovascular mortality in patients who have survived the acute phase of myocardial infarction and are clinically stable (tablet); Adjunct to alpha-adrenergic blockade to control blood pressure and reduce symptoms of catecholamine-secreting tumors (tablet); Familial or hereditary essential tremor (injection); Treatment of proliferating infantile hemangioma requiring systemic therapy (oral solution); Prophylaxis of migraine headache (24-hour capsule)	capsule: 60 mg 80 mg 120 mg 160 mg Injection: 1 mg/mL Oral solution: 20 mg/5 mL 40 mg/5 mL  Oral Solution (Hemangeol®): 4.28 mg/mL  Tablet: 10 mg 20 mg 40 mg 60 mg 80 mg	a
Sotalol HCI (Betapace <sup>®</sup> *, Betapace AF <sup>®</sup> *, Sotylize <sup>®</sup> ,	Documented ventricular arrhythmias that in the judgement of the physician are lifethreatening; Maintenance of normal sinus rhythm in patients with symptomatic atrial	Injection: 150 mg/10 mL Oral Solution	а





Generic (Trade Name)	Food and Drug Administration-Approved Indications	Dosage Form/Strength	Generic Availability
Sorine <sup>®†</sup> )	fibrillation/atrial flutter who are currently in sinus rhythm	(Sotylize <sup>®</sup> ): 5 mg/mL	
		Tablet: 80 mg 120 mg 160 mg 240 mg	
Timolol Maleate	Hypertension alone or in combination with other antihypertensives; Reduce cardiovascular mortality and reinfarction in patients who have survived the acute phase of myocardial infarction and are clinically stable; Prophylaxis of migraine headache	Tablet: 5 mg 10 mg 20 mg	а

HCl=hydrochloride

#### **Evidence-based Medicine**

- Despite the extensive experience with β-blockers in clinical practice, there have been no studies suggesting that any of these agents have major advantages or disadvantages in relation to the others for the treatment of many cardiovascular diseases. When any available β-blocker is titrated properly, it can be effective in patients with an arrhythmia, hypertension, or angina pectoris and other indications. 63-185
- The safety and efficacy of sotalol hydrochloride oral solution (Sotylize®) was established using preexisting clinical trial data used for the FDA-approval sotalol hydrochloride (Betapace<sup>®</sup>, Betapace AF<sup>®</sup>).

#### **Key Points within the Medication Class**

- According to Current Clinical Guidelines:
  - β-blockers as effective in many indications. Their place in therapy varies depending on indication and other patient specific factors.
- Other Key Facts:
  - $\circ$  β-blockers primarily exert their effects through a blockade of β1 and β2 receptor subtypes. Agents that have a greater affinity for  $\beta 1$  receptors are considered to be cardioselective.
    - These agents may be safer in patients with asthma, chronic obstructive pulmonary disease, and peripheral vascular disease. 27-28
  - Carvedilol and labetalol also block  $\alpha$ -adrenergic receptors.  $^{27\text{-}28}$

- Sectral® [package insert]. Bridgewater (NJ): Promius Pharma, LLC; 2008 Apr.
- Tenormin® [package insert]. Wilmington (DE): AstraZeneca LP; 2012 Oct.
- betaxolol tablets [package insert]. Newtown (PA): KVK-TECH, INC.; 2011 Aug.
- Coreg® [package insert]. Research Triangle Park (NC): GlaxoSmithKline; 2011 Feb.
- Coreg CR® [package insert]. Research Triangle Park (NC): GlaxoSmithKline; 2011 Feb.
- Zebeta® [package insert]. Pomona (NY): Duramed Pharmaceuticals; 2011 Feb.
- Brevibloc® [package insert]. Deerfield (IL): Baxter Healthcare Corp.; 2014 Apr. Trandate® [package insert]. San Diego (CA): Prometheus Laboratories Inc.; 2010 Nov.
- Labetalol injection [package insert]. Schaumburg (IL): SAGENT Pharmaceuticals; 2011 Jan.
- Lopressor® tablets [package insert]. East Hanover (NJ): Validus Pharmaceuticals LLC; 2013 Mar.
   Lopressor® injection [package insert]. East Hanover (NJ): Novartis Pharmaceuticals LLC; 2015 Jul.
   Toprol-XL® [package insert]. Wilmington (DE): AstraZeneca LP; 2014 May.
- 13. Corgard® [package insert]. New York (NY): Pfizer Inc; 2013 Jul.
- 14. Bystolic® [package insert]. St. Louis (MO): Forest Pharmaceuticals; 2011 Dec.
- 15. Levatol® [package insert]. Smyrna (GA): Schwarz Pharma; 2011 May.





<sup>\*</sup> Generic available in at least one formulation

<sup>†</sup> Branded generic product

- 16. Pindolol® [package insert]. Morgantown (WV): Mylan Pharmaceuticals, Inc.; 2010 Jun.
- Hemangeol® [package insert]. Parsippany (NJ): Pierre Fabre Pharmaceuticals, Inc.; 2014 Mar Inderal LA® [package insert]. Cranford (NJ): Akrimax Pharmaceuticals, LLC; 2012 Jun.
- 19. InnoPran XL<sup>®</sup> [package insert]. Cranford (NJ): Akrimax Pharmaceuticals, LLC; 2013 Nov.
- Propranolol injection [package insert]. Schaumburg (IL): APP Pharmaceuticals, LLC; 2008 Feb.
- Propranolol tablet [package insert]. Corona (CA): Watson Pharma, Inc.; 2009 Mar.
- Betapace® [package insert]. Wayne (NJ): Bayer HealthCare Pharmaceuticals Inc; 2011 Aug.
- Betapace AF® [package insert]. Wayne (NJ): Bayer HealthCare Pharmaceuticals; 2011 Aug.
- Sotalol injection [package insert]. Lake Bluff (IL): Academic Pharmaceuticals Inc.; 2009 Aug.
- Sotylize® [package insert]. Atlanta (GA): Arbor Pharmaceuticals, LLC; 2014 Oct.
- Timolol [package insert]. Morgantown (WV): Mylan Pharmaceuticals Inc.; 2006 Aug.
- 27. DiPiro JT, Talbert RL, Yee GC, Matzke GR, Wells BG, Posey LM, editors. Pharmacotherapy: a pathophysiologic approach. 9th edition. New York (NY): McGraw-Hill; 2014.
- Podrid PJ. Major side effects of beta blockers. In: Basow DS (Ed). UpToDate [database on the internet]. Waltham (MA): UpToDate; 2015 [cited 2015 Mar]. Available from: http://www.utdol.com/utd/index.do.
- 29. Fraker T, Fihn S, Gibbons RJ, Abrams J, Chatterjee K, Daley J, et al. 2007 chronic angina focused update of the ACC/AHA 2002 guidelines for the management of chronic stable angina: a report of the American College of Cardiology/American Heart Association task force on practice guidelines writing group to develop the focused update of the 2002 guidelines for the management of patients with chronic stable angina. Circulation. 2007 Dec 4;116(23):2762-72.
- 30. The Task Force on the management of stable coronary artery disease of the European Society of Cardiology. 2013 ESC guidelines on the management of stable coronary artery disease. Eur Heart J 2013;34:2949-3003; doi:10.1093/eurhearti/eht296.
- 31. Qaseem A, Fihn SD, Dallas P, Williams S, Owens DK, Shekelle P, et al. Management of Stable Ischemic Heart Disease: Summary of a Clinical Practice Guideline From the American College of Physicians/American College of Cardiology Foundation/American Heart Association/American Association for Thoracic Surgery/Preventive Cardiovascular Nurses Association/Society of Thoracic Surgeons. Ann Intern Med. 2012;157:735-743. doi:10.7326/0003-4819-157-10-201211200-
- 32. Amsterdam EA, Wenger NK, Brindis RG, Casey Jr DE, Ganiats TG, Holmes Jr DR, Jaffe AS, Jneid H, Kelly RF, Kontos MC, Levine GN, Liebson PR, Mukherjee D, Peterson ED, Sabatine MS, Smalling RW, Zieman SJ, 2014 AHA/ACC Guideline for the Management of Patients With Non-ST-Elevation Acute Coronary Syndromes, Journal of the American College of Cardiology (2014), doi: 10.1016/j.jacc.2014.09.017.
- 33. Hamm CW, Bassand JP, Agewall S, Bax J, Boersma E, Bueno H, et al. ESC guidelines for the management of acute coronary syndromes in patients presenting without persistent ST-segment elevation. Eur Heart J. 2011;32:2999-3054.
- 34. O'Gara PT, Kushner FG, Ascheim DD, Casey DE, Chung MK, de Lemos JA, et al. 2013 ACCF/AHA guideline for the management of ST-elevation myocardial infarction. J Am Coll Cardiol. 2012. doi:10.1016/j.jacc.2012.11.019.
- 35. Steg G, James SK, Atar D, Badano LP, Blomstrom-Lundqvist C, Borger MA, et al. ESC guidelines for the management of acute myocardial infarction in patients presenting with ST-segment elevation. Eur Heart J. 2012;33:2569-2619.
- 36. National Institute for Health and Clinical Excellence. MI: secondary prevention. Secondary prevention in primary and secondary care for patients following a myocardial infarction. London (UK): National Institute for Health and Clinical Excellence (NICE); 2013 May [cited 2014 Dec]. Available from: http://www.nice.org.uk/guidance/cg172.
- 37. Yancy CW, Jessup M, Bozkurt B, et al. 2013 ACCF/AHA Guideline for the Management of Heart Failure: A Report of the American College of Cardiology Foundation/American Heart Association Task Force on Practice Guidelines. J Am Coll Cardiol. 2013;62(16):e147-e239. doi:10.1016/j.jacc.2013.05.019.
- 38. Lindenfeld J, Albert N, Boehmer J, Collins S, Ezekowitz J, Givertz M, et al. HFSA 2010 comprehensive heart failure practice guideline. J Card Fail. 2010;16(6):e1-e194.
- McMurray JJV, Adamopoulos S, Anker SD, Auricciho A, Bohm M, Dickstein K, et al. ESC guidelines for the diagnosis and treatment of acute and chronic heart failure 2012. Eur Heart J. 2012;33:1787-1847.
- 40. January CT, Wann L, Alpert JS, et al. 2014 AHA/ACC/HRS Guideline for the Management of Patients With Atrial Fibrillation: A Report of the American College of Cardiology/American Heart Association Task Force on Practice Guidelines and the Heart Rhythm Society. J Am Coll Cardiol. 2014;64(21):e1-e76. doi:10.1016/j.jacc.2014.03.022.
- 41. National Institute for Health and Clinical Excellence, Atrial fibrillation; the management of atrial fibrillation, CG180, 2014. http://www.nice.org.uk/guidance/CG180.
- Mckeown PP, Gutterman D. Executive summary: American College of Chest Physicians guidelines for the prevention and management of postoperative atrial fibrillation after cardiac surgery. Chest. 2005 Aug;128(2 Suppl):1S-5S.
- 43. Zipes DP, Camm AJ, Borggrefe M, Buxton AE, Chaitman B, Fromer M, et al. ACC/AHA/ESC 2006 guidelines for the management of patients with ventricular arrhythmias and the prevention of sudden cardiac death: A report of the American College of Cardiology/American Heart Association Task Force on Practice Guidelines and the European Society of Cardiology Committee for Practice Guidelines (Writing Committee to Develop Guidelines for Management of Patients with Ventricular Arrhythmias and the Prevention of Sudden Cardiac Death): Developed in collaboration with the European Heart Rhythm Association and the Heart Rhythm Society. Circulation. 2006;114(10):e385-e484.
- 44. The Task Force for the Diagnosis and Management of Hypertrophic Cardiomyopathy of the European Society of Cardiology (ESC). 2014 ESC Guidelines on diagnosis and management of hypertrophic cardiomyopathy. European Heart Journal 2014;35:2733-2779. doi:10.1093/eurheartj/ehu284.
- 45. James PA, Oparil S, Carter BL, Cushman WC, Dennison-Himmelfarb C, Handler J, et al. 2014 evidence-based guideline for the management of high blood pressure in adults: report from the panel members appointed to the Eighth Joint National Committee (JNC 8). JAMA. 2014 Feb 5;311(5):507-20.





- 46. Whitworth JA; World Health Organization, International Society of Hypertension Writing Group. 2003 World Health Organization (WHO)/International Society of Hypertension (ISH) statement on management of hypertension. J Hypertens. 2003 Nov;21(11):1983-92.
- 47. Mancia G, De Backer G, Dominiczak A, Cifkova R, Fagard R, Germano G, et al. 2007 guidelines for the management of arterial hypertension: the task force for the management of arterial hypertension of the European Society of Hypertension (ESH) and of the European Society of Cardiology (ESC). J Hypertens. 2007 Jun;25(6):1105-87.
- 48. Mancia G, Laurent S, Agabiti-Rosei E, Ambosioni E, Burnier M, Caulfield M et al. Reappraisal of European guidelines on hypertension management: a European society of hypertension task force document. Journal of Hypertension. 2009;27(11):2121-58.
- 49. The Task Force for the management of arterial hypertension of the European Society of Hypertension (ESH) and of the European Society of Cardiology (ESC). 2013 ESH/ESC Guidelines for the management of arterial hypertension. Journal of Hypertension 2013; 31:1281–1357.
- 50. National Institute for Health and Clinical Excellence (NICE). Hypertension: the clinical management of primary hypertension in adults [guideline on the Internet]. London (UK): NICE; 2011 Aug [cited 2015 Mar]. Available from: http://www.nice.org.uk/nicemedia/live/13561/56007/56007.pdf.
- 51. Flack JM, Sica DA, Bakris G, et al. Management of High Blood Pressure in Blacks: An Update of the International Society on Hypertension in Blacks Consensus Statement. Hypertension. 2010; 56:780-800.
- 52. Kidney Disease Outcomes Quality Initiative (K/DOQI). K/DOQI clinical practice guidelines on hypertension and antihypertensive agents in chronic kidney disease. Am J Kidney Dis. 2004 May;43(5 Suppl 1):S1-290.
- 53. KDIGO clinical practice guideline for the management of blood pressure in chronic kidney disease. Kidney Int Suppl. 2012 Dec;2(5):337-414.
- 54. American Diabetes Association. Standards of Medical Care in Diabetes-2015. Diabetes Care 2015;38(Suppl. 1):S1-S93.
- 55. Gilmore B, Michael M. Treatment of acute migraine headache. Am Fam Physician. 2011 Feb 1;83(3):271-80.
- 56. Modi S. Lowder DM. Medications for migraine prophylaxis. Am Fam Physician. 2006 Jan 1;73(1):72-8.
- 57. Silberstein SD, Holland S, Freitag F, Dodick DW, Argoff C, Ashman E. Évidence-based guideliné update: Pharmacologic treatment for episodic migraine prevention in adults. Neurology 2012;78(17):1337-1345.
- Evers S, Afra J, Frese A, et al.; European Federation of Neurological Societies. EFNS guideline on the drug treatment of migraine--revised report of an EFNS task force. Eur J Neurol 2009;16:968-81.
- 59. National Cancer Institute. Pheochromocytoma and paraganglioma treatment (PDQ<sup>®</sup>) [Internet]. Bethesda (MD): National Institutes of Health (US), National Cancer Institute; 2012 Nov 19 [cited 2015 Mar]. Available from: http://www.cancer.gov/cancertopics/pdg/treatment/pheochromocytoma/healthprofessional/allpages.
- Zesiewicz TA, Elble R, Louis ED, Hauser RA, Sullivan KL, Dewey RB Jr, et al. Practice Parameter: Therapies for essential tremor: Report of the Quality Standards Subcommittee of the American Academy of Neurology. Neurology. 2005 Jun 28;64(12):2008-20.
- 61. Zesiewicz TA, Elble RJ, Louis ED, et al. Evidence-based guideline update: Treatment of essential tremor. Neurology 2011;77(19):1752-1755.
- 62. Micromedex® 2.0, (electronic version). Truven Health Analytics, Greenwood Village, Colorado, USA. [Cited: Aug 3 2015]. Available at: http://www.micromedexsolutions.com/.
- 63. Frishman WH. Alpha and beta-adrenergic blocking drugs. In: Cardiovascular pharmacotherapeutics. 2nd ed. Frishman WH, Sonnenblick EH, Sica DA, editors. New York (NY): McGraw Hill; 2003; 67-97.
- 64. Pandhi P, Sethi V, Sharma BK, Wahi PL, Sharma PL. Double blind cross-over clinical trial of acebutolol and propranolol in angina pectoris. Int J Clin Pharmacol Ther Toxicol. 1985 Nov;23(11):598-600.
- 65. Jackson G, Schwartz J, Kates RE, Winchester M, Harrison DC. Atenolol: once-daily cardioselective beta blockade for angina pectoris. Circulation. 1980;61(3):555-60.
- 66. Kardas P. Compliance, clinical outcome, and quality of life of patients with stable angina pectoris receiving once-daily betaxolol versus twice daily metoprolol: a randomized controlled trial. Vasc Health Risk Manag. 2007 Jun;3(2):235–42.
- 67. van der Does R, Hauf-Zachariou U, Pfarr E, Holtbrügge W, König S, Griffiths M, Lahiri A. Comparison of safety and efficacy of carvedilol and metoprolol in stable angina pectoris. Am J Cardiol. 1999 Mar 1;83(5):643-9.
- 68. Weiss R, Ferry D, Pickering E, Smith LK, Dennish G 3rd, Krug-Gourley S, et al; Effectiveness of three different doses of carvedilol for exertional angina. Carvedilol-Angina Study Group. Am J Cardiol. 1998 Oct 15; 82(8):927-31.
- 69. Hauf-Zachariou U, Blackwood RA, Gunawardena KA, O'Donnell JG, Garnham S, Pfarr E. Carvedilol versus verapamil in chronic stable angina: a multicentre trial. Eur J Clin Pharmacol. 1997;52(2):95-100.
- 70. Savonitto S, Ardissiono D, Egstrup K, Rasmussen K, Bae EA, Omland T, et al. Combination therapy with metoprolol and nifedipine versus monotherapy in patients with stable angina pectoris. Results of the International Multicenter Angina Exercise (IMAGE) Study. J Am Coll Cardiol. 1996 Feb;27(2):311-6.
- 71. Turner GG, Nelson RR, Nordstrom LA, Diefenthal HC, Gobel FL. Comparative effect of nadolol and propranolol on exercise tolerance in patients with angina pectoris. Br Heart J. 1978;40:1361-70.
- 72. Lui HK, Lee G, Dhurandhar R, Hungate EJ, Laddu A, Dietrich P, et al. Reduction of ventricular ectopic beats with oral acebutolol: a double-blind, randomized crossover study. Am Heart J. 1983;105:722-6.
- 73. Lee CH, Nam GB, Park HG, Kim HY, Park KM, Kim J, et al. Effects of antiarrhythmic drugs on inappropriate shocks in patients with implantable cardioverter defibrillators. Circ J. 2008 Jan;72(1):102-5.
- Connolly SJ, Dorian P, Roberts RS, et al. Comparison of β-blockers, amiodarone plus β-blockers, or sotalol for prevention of shocks from implantable cardioverter defibrillators: The OPTIC study: A randomized trial. JAMA. 2006 Jan 11;295:165-71.
- 75. Balcetyte-Harris N, Tamis JE, Homel P, Menchavez E, Steinberg JŚ. Randomized study of early intravenous esmolol versus oral beat-blockers in preventing post-CABG atrial fibrillation in high risk patients identified by signal0average ECG: Results of a pilot study. A N E. 2002 Apr;7(2):86-91.





- 76. Kettering K, Mewis C, Dörnberger V, Vonthein R, Bosch RF, Kühlkamp V. Efficacy of metoprolol and sotalol in the prevention of recurrences of sustained ventricular tachyarrhythmias in patients with an implantable cardioverter defibrillator. Pacing Clin Electrophysiol. 2002 Nov;25(11):1571-6.
- 77. Seidl K, Hauer B, Schwick NG, Zahn R, Senges J. Comparison of metoprolol and sotalol in preventing ventricular tachyarrhythmias after the implantation of a cardioverter/defibrillator. Am J Cardiol. 1998 Sep 15;82(6):744-8.
- 78. Steeds RP, Birchall AS, Smith M, Channer KS. An open label, randomized, crossover study comparing sotalol and atenolol in the treatment of symptomatic paroxysmal atrial fibrillation. Heart. 1999 Aug;82(2):170-5.
- 79. Calzetti S, Findley LJ, Gresty MA, Perucca E. Metoprolol and propranolol in essential tremor: a double-blind, controlled study. J Neurol Neurosurg Psychiatry. 1981 Jul;44(9):814-9.
- 80. Yetimalar Y, Gulumsér I, Kurt T, Basoglu M. Olanzapine versus propranolol in essential tremor. Clin Neurol Neurosurg. 2005 Dec;108(1):32-5.
- 81. Gironell À, Kulisevsky J, Barbanoj M, López-Villegas D, Hernández G, Pascual-Sedano B. A randomized placebo-controlled comparative trial of gabapentin and propranolol in essential tremor. Arch Neurol. 1999 Apr;56(4):475-80.
- 82. CIBIS Investigators and Committees. A randomized trial of beta-blockade in heart failure. The Cardiac Insufficiency Bisoprolol Study (CIBIS). Circulation. 1994 Oct;90(4):1765-73.
- 83. CIBIŚ-ÌI Investigators and Committees. The Cardiac Insufficiency Bisoprolol Study II (CIBIS-II): a randomized trial. Lancet. 1999 Jan 2;353(9146):9-13.
- 84. Contini M, Apostolo A, Cattadori G, et al. Multiparametric comparison of CARvedilol, vs. NEbivolol, vs. Blsoprolol in moderate heart failure: the CARNEBI trial. Int J Cardiol. 2013 Oct 3;168(3):2134-2140.
- 85. Willenheimer R, van Veldhuisen DJ, Silke B, Erdmann E, Follath F, Krum H, et al; CIBIS III Investigators. Effect on survival and hospitalization of initiating treatment for chronic heart failure with bisoprolol followed by enalapril, as compared with the opposite sequence: results of the randomized Cardiac Insufficiency Bisoprolol Study (CIBIS) III. Circulation. 2005 Oct 18;112(16):2426-35.
- 86. Packer M, Coats AJ, Fowler MB, Katus HA, Krum H, Mohacsi P, et al; Carvedilol Prospective Randomized Cumulative Survival Study Group. Effect of carvedilol on survival in severe chronic heart failure. N Engl J Med. 2001 May 31;344(22):1651-8.
- 87. Packer M, Fowler MB, Roecker EB, Coats AJS, Katus HA, Krum H, et al. Effect of carvedilol on the morbidity of patients with severe chronic heart failure: results of the carvedilol prospective randomized cumulative survival (COPERNICUS) study. Circulation. 2002;106:2194-99.
- 88. Packer M, Bristow MR, Cohn JN, Colucci WS, Fowler MB, Gilbert EM, et al. The effect of carvedilol on morbidity and mortality in patients with chronic heart failure. N Engl J Med. 1996 May 23; 334(21):1349-55.
- 89. Dargie HJ; CAPRICORN Investigators. Effect of carvedilol on outcome after myocardial infarction in patients with left-ventricular dysfunction: the CAPRICORN randomised trial. Lancet. 2001 May 5;357(9266):1385-90.
- 90. Krum H, Sackner-Berstein JD, Goldsmith RL, Kukin ML, Schwartz B, Penn J, et al. Double-blind, placebo-controlled study of the long-term efficacy of carvedilol in patients with severe chronic heart failure (abstract). Circulation. 1995;92:1499-506.
- 91. Bristow MR, Gilbert ÉM, Abraham WT, Adams KF, Fowler MB, Hershberger RÉ, et al. Carvedilol produces dose-related improvements in left ventricular function and survival in subjects with chronic heart failure. MOCHA Investigators. Circulation. 1996 Dec 1;94(11):2807-16.
- 92. Poole-Wilson PA, Swedberg K, Cleland JG, Di Lenarda A, Hanrath P, et al; Carvedilol Or Metoprolol European Trial Investigators. Comparison of carvedilol and metoprolol on clinical outcomes in patients with chronic heart failure in the Carvedilol Or Metoprolol European Trial (COMET): randomised controlled trial. Lancet. 2003 Jul 5;362(9377):7-13.
- 93. Packer M, Antonopoulos GV, Berlin JA, Chittams J, Konstam MA, Udelson JE. Comparative effects of carvedilol and metoprolol on left ventricular ejection fraction in heart failure: results of a meta-analysis. Am Heart J. 2001 Jun;141(6):899-907.
- 94. Arumanayagam M, Chan S, Tong S, Sanderson JE. Antioxidant properties of carvedilol in heart failure: a double-blind randomized controlled trial. J Cardiovas Pharmacol. 2001 Jan;37(1):48-54.
- 95. Sanderson JE, Chan SK, Yip G, Yeung LY, Chan KW, Raymond K, Woo KS. Beta-blockade in heart failure: a comparison of carvedilol with metoprolol. J Am Coll Cardiol. 1999 Nov 1;34(5):1522-8.
- 96. Lechat P, Packer M, Chalon S, Cucherat M, Arab T, Boissel JP. Clinical effects of beta-adrenergic blockade in chronic heart failure: a meta-analysis of double-blind, placebo-controlled, randomized trials. Circulation. 1998 Sep 22;98(12):1184-91.
- 97. Brophy JM, Joseph L, Rouleau JL. Beta-blockers in congestive heart failure. A Bayesian meta-analysis. Ann Intern Med. 2001 Apr 3;134(7):550-60.
- 98. Whorlow SL, Krum H. Meta-analysis of effect of beta-blocker therapy on mortality in patients with New York Heart Association class IV chronic congestive heart failure. Am J Cardiol. 2000 Oct 15;86(8):886-9.
- Bouzamondo A, Hulot JS, Sanchez P, Lechat P. Beta-blocker benefit according to severity of heart failure. Eur J Heart Fail. 2003 Jun;5(3):281-9.
- 100. Jabbour A, Macdonald, PS, Keogh AM, Kotlyar E, Mellemkjaer S, et al. Differences between beta-blockers in patients with chronic heart failure and chronic obstructive pulmonary disease. J Am Coll Cardiol 2010;55:1780-7.
- 101. MERIT-HF Study Group. Effect of metoprolol CR/XL in chronic heart failure: Metoprolol CR/XL Randomized Intervention Trial in Congestive Heart Failure (MERIT-HF) Lancet. 1999 Jun 12;353(9169):2001-7.
- 102. Goldstein S, Fagerberg B, Hjalmarson Á, Kjekshus J, Waagstein F, Wedel H, et al. Metoprolol controlled release/extended release in patients with severe heart failure. J Am Coll Cardiol. 2001;38:932-8.
- 103. Waagstein F, Bristow MR, Swedberg K, Camerini F, Fowler MB, Silver MA, et al. Beneficial effects of metoprolol in idiopathic dilated cardiomyopathy. Metoprolol in Dilated Cardiomyopathy (MDC) Trial Study Group. Lancet. 1993 Dec 11:342(8885):1441-6.
- 104. Di Lenarda Á, Sabbadini G, Salvatore L, Sinagra G, Mestroni L, Pinamonti B, et al. Long-term effects of carvedilol in idiopathic dilated cardiomyopathy with persistent left ventricular dysfunction despite chronic metoprolol. The Heart-Muscle Disease Study Group. J Am Coll Cardiol. 1999 Jun;33(7):1926-34.





- 105. Maack C, Elter T, Nickenig G, LaRosee K, Crivaro M, Stäblein A, et al. Prospective crossover comparison of carvedilol and metoprolol in patients with chronic heart failure. J Am Coll Cardiol. 2001 Oct;38(4):939-46.
- 106. Metra M, Giubbini R, Nodari S, Boldi E, Modena MG, Dei Cas L. Differential effects of beta-blockers in patients with heart failure: A prospective, randomized, double-blind comparison of the long-term effects of metoprolol versus carvedilol. Circulation. 2000 Aug 1;102(5):546-51.
- 107. Reim HG, Wagner W. Hemodynamic effects of acebutolol and propranolol in hypertensive patients during exercise. Int J Clin Pharmacol Ther Toxicol. 1985 May;23(5):238-43.
- 108. Fogari R, Zoppi A. Half-strength atenolol-chlorthalidone combination (Tenoretic mite) in the treatment of elderly hypertensive patients. Int J Clin Pharmacol Ther Toxicol. 1984 Jul;22(7):386-93.
- 109. Leonetti G, Pasotti C, Capra A. Low-dose atenolol-chlorthalidone combination for treatment of mild hypertension. Int J Clin Pharmacol Ther Toxicol. 1986 Jan;24(1):43-7.
- 110. Nissinen A, Tuomilehto J. Evaluation of the antihypertensive effect of atenolol in fixed or free combination with chlorthalidone. Pharmatherapeutica. 1980;2(7):462-8.
- 111. Johnson JA, Gong Y, Bailey KR, et al. Hydrochlorothiazide and atenolol combination antihypertensive therapy: Effects of drug initiation order. Clin Pharmacol Ther. 2009;86:533-9.
- 112. Dhakam Z, Yasmin, McEniery CM, Burton T, Brown MJ, Wilkinson IB, et al. A comparison of atenolol and nebivolol in isolated systolic hypertension. J Hypertens. 2008 Feb;26(2):351-6.
- 113. Fogari R, Zoppi A, Lazzari P, Mugellini A, Lusardi P, Preti P, Van Nueten L, Vertommen C. Comparative effects of nebivolol and atenolol on blood pressure and insulin sensitivity in hypertensive subjects with type II diabetes. J Hum Hypertens. 1997 Nov:11(11):753-7.
- 114. Dietz R, Dechend R, Yu C, et al. Effects of the direct renin inhibitor aliskiren and atenolol alone or in combination in patients with hypertension. J Renin Angiotensin Aldosterone Syst 2008;9:163-175.
- 115. Wald DS, Law M, Mills S, Bestwick JP, Morris JK, Wald NJ. A 16-week, randomized, double-blind, placebo-controlled, crossover trial to quantify the combined effect of an angiotensin-converting enzyme inhibitor and a beta-blocker on blood pressure reduction. Clin Ther. 2008 Nov;30(11):2030-9.
- 116. Pareek A, Salkar H, Mulay P, Desai S, Chandurkar N, Redkar N. A randomized, comparative, multicenter, evaluation of atenolol/amlodipine combination with atenolol alone in essential hypertension patients. Am J Ther. 2010;17:46-52.
- 117. Chapman N, Dobson J, Wilson S, Dahlöf B, Sever PS, Wedel H, Poulter NR; Anglo-Scandinavian Cardiac Outcomes Trial Investigators. Effect of spironolactone on blood pressure in subjects with resistant hypertension. Hypertension. 2007 Apr;49(4):839-45.
- 118. Pepine CJ, Kowey PR, Kupfer S, et al. Predictors of adverse outcome among patients with hypertension and coronary artery disease. J Am Coll Cardiol. 2006;47(3):547-51.
- 119. Hilleman DE, Ryschon KL, Mohiuddin SM, Wurdeman RL. Fixed-dose combination vs monotherapy in hypertension: a metaanalysis evaluation. J Hum Hypertens. 1999;13:477-83.
- 120. Davidov ME, Glazer N, Wollam G, Zager PG, Cangiano J. Comparison of betaxolol, a new beta 1-adrenergic antagonist, to propranolol in the treatment of mild to moderate hypertension. Am J Hypertens. 1988 Jul;1(3 Pt 3):206S-210S.
- 121. Czuriga I, Riecansky I, Bodnar J, Fulop T, Kruzsicz V, Kristof E, Edes I, For The NEBIS Investigators; NEBIS Investigators Group. Comparison of the new cardioselective beta-blocker nebivolol with bisoprolol in hypertension: the Nebivolol, Bisoprolol Multicenter Study (NEBIS). Cardiovasc Drugs Ther. 2003 May;17(3):257-63.
- 122. Stoschitzky K, Stoschitzky G, Brussee H, Bonelli C, Dobnig H. Comparing beta-blocking effects of bisoprolol, carvedilol and nebivolol. Cardiology. 2006;106(4):199-206.
- 123. Lewin AJ, Lueg MC, Targum S, et al. A clinical trial evaluating the 24-hour effects of bisoprolol/hydrochlorothiazide 5 mg/6.25 mg combination in patients with mild to moderate hypertension. Clin Cardiol. 1993 Oct;16(10):732-6.
- 124. Benetos A, Consoli S, Safavian A, Dubanchet A, Safar M. Efficacy, safety, and effects on quality of life of bisoprolol/hydrochlorothiazide versus amlodipine in elderly patients with systolic hypertension. Am Heart J. 2000 Oct;140(4):E11.
- 125. Prisant LM, Weir MR, Papademetriou V, et al. Low-dose combination therapy: an alternative first-line approach to hypertension treatment. Am Heart J. 1995 Aug;130(2):359-66.
- 126. Frishman WH, Bryzinski BS, Coulson LR, et al. A multifactorial trial design to assess combination therapy in hypertension. Treatment with bisoprolol and hydrochlorothiazide. Arch Intern Med. 1994 Jul 11;154(13):1461-8.
- 127. Frishman WH, Burris JF, Mroczek WJ, et al. First-line therapy option with low-dose bisoprolol fumarate and low-dose hydrochlorothiazide in patients with stage I and stage II systemic hypertension. J Clin Pharmacol. 1995 Feb;35(2):182-8.
- 128. Hamaad A, Lip GYH, Nicholls D, MacFadyen RJ. Comparative dose titration response to the introduction of bisoprolol or carvedilol in stable chronic systolic heart failure. Cardiovasc Drugs Ther. 2007 Sep 26;21:437-44.
- 129. Erdogan O, Ertem B, Altun A. Comparison of antihypertensive efficacy of carvedilol and nebivolol in mild-to-moderate primary hypertension: a randomized trial. Anadolu Kardiyol Derg. 2011;11:310-3.
- 130. Saunders E, Curry C, Hinds J, Kong BW, Medakovic M, Poland M, Roper K. Labetalol compared with propranolol in the treatment of black hypertensive patients. J Clin Hypertens. 1987 Sep;3(3):294-302.
- 131. McAreavey D, Ramsey LE, Latham L, McLaren AD, Lorimer AR, Reid JL, et al. Third drug trial: comparative study of antihypertensive agents added to treatment when blood pressure remains uncontrolled by a beta blocker plus thiazide diuretic. Br Med J (Clin Res Ed). 1984 Jan 14;288(6411):106-11.
- 132. Wright JT Jr, Bakris G, Greene T, et al. Effects of blood pressure lowering and antihypertensive drug class on progression of hypertensive kidney disease: results from the AASK trial. JAMA. 2002 Nov 20;288(19):2421-31.
- 133. Dafgard T, Forsen B, Lindahl T. Comparative study of hydrochlorothiazide and a fixed combination of metoprolol and hydrochlorothiazide essential hypertension. Ann Clin Res. 1981;13 Suppl 30:37-44.
- 134. Smilde JG. Comparison of the antihypertensive effect of a double dose of metoprolol versus the addition of hydrochlorothiazide to metoprolol. Eur J Clin Pharmacol. 1983;25(5):581-3.





- 135. Liedholm H, Ursing D. Antihypertensive effect and tolerability of two fixed combination of metoprolol and hydrochlorothiazide followed by a long-term tolerance study with one combination. Ann Clin Res. 1981;13 Suppl 30:45-53.
- 136. Materson BJ, Cushman WC, Goldstein G, et al. Treatment of hypertension in the elderly: I. Blood pressure and clinical changes: results of a Department of Veterans Affairs cooperative study. Hypertension. 1990 Apr;15(4):348-60.
- 137. Greathouse M. Nebivolol efficacy and safety in patients with stage I-II hypertension. Clin Cardiol. 2010;33(4):E20-E7.
- 138. Neutel JM, Smith DHG, Gradman AH. Adding nebivolol to ongoing antihypertensive therapy improves blood pressure and response rates in patients with uncontrolled stage I-II hypertension. J Hum Hyperten. 2010;24:64-73.
- 139. Weiss RJ, Saunders E, Greathouse M. Efficacy and tolerability of nebivolol in stage I-II hypertension: a pooled analysis of data from three randomized, placebo-controlled monotherapy trials. Clin Ther. 2011;33:1150-61.
- 140. Rosei EA, Rizzoni D, Comini S, Boari G; Nebivolol-Lisinopril Study Group. Evaluation of the efficacy and tolerability of nebivolol versus lisinopril in the treatment of essential arterial hypertension: a randomized, multicentre, double-blind study. Blood Press Suppl. 2003 May:1:30-5.
- 141. Mazza A, Gil-Extremera B, Maldonato A, Toutouzas T, Pessina AC. Nebivolol vs amlodipine as first-line treatment of essential arterial hypertension in the elderly. Blood Press. 2002;11(3):182-8.
- 142. Van Bortel LM, Bulpitt CJ, Fici F. Quality of life and antihypertensive effect with nebivolol and losartan. Am J Hypertens. 2005 Aug;18(8):1060-6.
- 143. Van Bortel LM, Fici F, Mascagni F. Efficacy and tolerability of nebivolol compared with other antihypertensive drugs: a metaanalysis. Am J Cardiovasc Drugs. 2008;8(1):35-44.
- 144. Veterans Administration Cooperative Study Group on Antihypertensive Agents. Efficacy of nadolol alone and combined with bendroflumethiazide and hydralazine for systemic hypertension. Am J Cardiol. 1983 Dec 1;52(10):1230-37.
- 145. Frick MH, Hartikainen M, Pörsti P. Penbutolol, a new non-selective beta-adrenergic blocking compound in the treatment of hypertension. A comparison with propranolol. Ann Clin Res. 1978 Apr;10(2):105-6.
- 146. Finnerty FA Jr, Gyftopoulos A, Berry C, McKenney A. Step 2 regimens in hypertension: an assessment. JAMA. 1979 Feb 9:241(6):579-81.
- 147. Veterans Administration Cooperative Study Group on Antihypertensive Agents. Propranolol in the treatment of essential hypertension. JAMA. 1977 May 23:237(21):2303-10.
- 148. Stevens JD, Mullane JF. Propranolol-hydrochlorothiazide combination in essential hypertension. Clin Ther. 1982;4(6):497-509.
- 149. de Leeuw PW, Notter T, Zilles P. Comparison of different fixed antihypertensive combination drugs: a double-blind, placebo-controlled parallel group study. J Hypertens. 1997 Jan;15(1):87-91.
- 150. Casas JP, Chua W, Loukogeorgakis S, et al. Effect of inhibitors of the renin-angiotensin system and other antihypertensive drugs on renal outcomes: systematic review and meta-analysis. Lancet. 2005 Dec 10;366:2026-33.
- 151. Baguet JP, Legallicier B, Auquier P, Robitail S. Updated meta-analytical approach to the efficacy of antihypertensive drugs in reducing blood pressure. Clin Drug Investig. 2007;27(11):735-53.
- 152. Gottlieb SS, McCarter RJ. Comparative effects of three beta blockers (atenolol, metoprolol, and propranolol) on survival after acute myocardial infarction. Am J Cardiol. 2001 Apr 1;87(7):823-6.
- 153. Testa G, Cacciatore F, Della-Morte D, et al. Atenolol use is associated with long-term mortality in community-dwelling older adults with hypertension. Geriatr Gerontol Int. 2014 Jan;14(1):153-158.
- 154. Black HR, Elliott WJ, Grandits G, Grambsch P, Lucente T, White WB, et al; CONVINCE Research Group. Principal results of the Controlled Onset Verapamil Investigation of Cardiovascular End Points (CONVINCE) Trial. JAMA. 2003 Apr 23-30;289(16):2073-82.
- 155. Dahlöf B, Devereux RB, Kjeldsen SE, Julius S, Beevers G, de Faire U, et al; LIFE Study Group. Cardiovascular morbidity and mortality in the Losartan Intervention For End point reduction in hypertension study (LIFE): a randomised trial against atenolol. Lancet. 2002 Mar 23;359(9311):995-1003.
- 156. Julius S, Alderman MH, Beevers G, et al. Cardiovascular risk reduction in hypertensive black patients with left ventricular hypertrophy: the LIFE study. J Am Coll Cardiol. 2004;43:1047-55.
- 157. Lindholm LH, Ibsen H, Dahlöf B, Devereux RB, Beevers G, de Faire U, et al; LIFE Study Group. Cardiovascular morbidity and mortality in patients with diabetes in the Losartan Intervention For End point reduction in hypertension study (LIFE): a randomised trial against atenolol. Lancet. 2002;359:1004-10.
- 158. Kjeldsen SE, Dahlöf B, Devereux RB, Julius S, Aurup P, Edelman J, et al, Snapinn S, Wedel H; LIFE (Losartan Intervention for End point Reduction) Study Group. Effects of losartan on cardiovascular morbidity and mortality in patients with isolated systolic hypertension and left ventricular hypertrophy: a Losartan Intervention for End point Reduction (LIFE) substudy. JAMA. 2002 Sep 25;288(12):1491-8.
- 159. Fossum E, Olsen M, Hoieggen A, Wachtell K, Reims H, Kjeldsen S et al. Long-term effects of a losartan-compared with and atenolol-based treatment regimen on carotid artery plaque development in hypertensive patients with left ventricular hypertrophy: ICARUS, a LIFE substudy. J Clin Hypertens. 2006;8:169-73.
- 160. Kizer J, Dahlof B, Kjeldsen S, Julius S, Beevers G, de Faire U et al. Stroke reduction in hypertensive adults with cardiac hypertrophy randomized to losartan versus atenolol: the losartan intervention for endpoint reduction in hypertension study. Hypertension. 2005;45:46-52.
- 161. Wachtell K, Lehto M, Gerdts E, Olsen M, Hornestam B, Dahlof B et al. Angiotensin II receptor blockade reduces new-onset atrial fibrillation and subsequent stroke compared to atenolol: the losartan intervention for endpoint reduction in hypertension (LIFE) study. J Am Coll Cardiol. 2005;45:712-9.
- 162. Wachtell K, Hornestam B, Lehto M, Slotwiner D, Gerdts E, Olsen M et al. Cardiovascular morbidity and mortality in hypertensive patients with a history of atrial fibrillation: the losartan intervention for endpoint reduction in hypertension (LIFE) study. J Am Coll Cardiol. 2005;45:705-11.
- 163. Dahlöf B, Lindholm LH, Hansson L, Scherstén B, Ekbom T, Wester PO. Morbidity and mortality in the Swedish Trial in Old Patients with Hypertension (STOP-Hypertension). Lancet. 1991 Nov 23;338(8778):1281-5.





- 164. Hannson L, Lindholm LH, Ekbom T, Dahlöf B, Lanke J, Scherstén B, et al. Randomized trial of old and new antihypertensive drugs in elderly patients: cardiovascular mortality and morbidity the Swedish Trial in Old Patients with Hypertension-2 (STOP) study. Lancet. 1999 Nov 20;354(9192):1751-6.
- 165. Dahlof B, Sever PS, Poulter NR, et al, for the ASCOT Investigators. Prevention of cardiovascular events with an antihypertensive regimen of amlodipine adding perindopril as required versus atenolol adding bendroflumethiazide as required, in the Anglo-Scandinavian Cardiac Outcomes Trial-Blood Pressure Lowering Arm (ASCOT-BPLA): a multicentre randomized controlled trial. Lancet. 2005 Sep 10;366(9489):895-906.
- 166. Pepine CJ, Handberg EM, Cooper-DeHoff RM, et al. A calcium antagonist vs a non-calcium antagonist hypertension treatment strategy for patients with coronary artery disease: the international verapamil-trandolapril study (INVEST): a randomized controlled trial. JAMA. 2003 Dec 3;290(21):2805-16.
- 167. Mancia G, Messerli F, Bakris G et al. Blood Pressure Control and Improved Cardiovascular Outcomes in the International Verapamil SR-Trandolapril Study. Hypertension. 2007;50:299-305.
- 168. Bangalore S, Messerli F, Cohen J, Bacher P, Sleight P, Mancia G, et al. Verapamil-sustained release-based treatment strategy at reducing cardiovascular events in patients with prior myocardial infarction: an International VErapamil SR-Trandolapril (INVEST) substudy. Am Heart J. 2008;156:241-7.
- 169. Iliuta L, Christodorescu R, Filpescu D, Moldovan H, Radulescu B, Vasile R. Prevention of perioperative atrial fibrillation with beta blockers in coronary surgery: betaxolol versus metoprolol. Interact Cardiovasc Thorac Surg. 2009;9:89-93.
- 170. Jonsson G, Abdelnoor M, Müller C, Kjeldsen SE, Os I, Westheim A. A comparison of the two beta-blockers carvedilol and atenolol on left ventricular ejection fraction and clinical endpoints after myocardial infarction. a single-centre, randomized study of 232 patients. Cardiology. 2005 Mar 21;103(3):148-55.
- 171. Pasternak B, Svanström H, Melbye M, Hviid A. Association of treatment with carvedilol vs metoprolol succinate and mortality in patients with heart failure. JAMA Intern Med. 2014 Oct;174(10):1597-1604.
- 172. Olsson G, Wikstrand J, Warnold I, Manger Cats V, McBoyle D, Herlitz J, et al. Metoprolol-induced reduction in postinfarction mortality: pooled results from five double-blind randomized trials. Eur Heart J. 1992 Jan:13(1):28-32.
- 173. Piccini JP, Al-Khatib SM, Wojdyla DM, et al. Comparison of safety of sotalol versus amiodarone in patients with atrial fibrillation and coronary artery disease. Am J Cardiol. 2014;114(5):716-722.
- 174. No authors listed. A multicenter study on timolol in secondary prevention after myocardial infarction (abstract). Acta Med Scand Suppl. 1983;674:1-129.
- 175. Patel K, Fonarow GC, Ekundayo OJ, et al. Beta-blockers in older patients with heart failure and preserved ejection fraction: class, dosage, and outcomes. Int J Cardiol. 2014 May 15;173(3):393-401.
- 176. Hansson L, Hedner T, Lund-Johansen P, Kjeldsen SE, Lindholm LH, Syvertsen JO, et al. Randomized trial of effects of calcium antagonists compared with diuretics and β-blockers on cardiovascular morbidity and mortality in hypertension: the Nordic Diltiazem (NORDIL) study. Lancet. 2000 Jul 29;356(9227):359-65.
- 177. Messerli FH, Grossman E, Goldbourt U. Are beta-blockers efficacious as first-line therapy for hypertension in the elderly? A systematic review. JAMA. 1998 Jun 17;279(23):1903-7.
- 178. Wiysonge CS, Bradley H, Mayosi BM, Maroney R, Mbewu A, Opie LH, et al. Beta-blockers for hypertension. Cochrane Database Syst Rev. 2007 Jan 24;(1):CD002003. doi: 10.1002/14651858.CD002003.pub2.
- 179. Lindholm LH, Carlberg B, Samuelsson O. Should beta blockers remain first choice in the treatment of primary hypertension? A meta-analysis. Lancet. 2005 Oct 29-Nov 4;366(9496):1545-53.
- 180. Freemantle N, Cleland J, Young P, Mason J, Harrison J. Beta blockade after myocardial infarction: systematic review and meta regression analysis. BMJ. 1999 Jun 26;318(7200):1730-7.
- 181. Schellenberg R, Lichtenthal A, Wohling H, Graf C, Brixius K. Nebivolol and metoprolol for treating migraine: An advance in β-blocker treatment? Headache. 2008 Jan;48(1):118-25.
- 182. Silberstein SD, Dodick DW, Lindblad AS, Holroyd K, Harrington M, Matthew NT, et al. Randomized, placebo-controlled trial of propranolol added to topiramate in chronic migraine. Neurology. 2012;78:976-84.
- 183. Tfelt-Hansen P, Standnes B, Kangasneimi P, Hakkarainen H, Olesen J. Timolol vs propranolol vs placebo in common migraine prophylaxis a double-blind multicenter trial. Acta Neurol Scand. 1984;69:1-8.
- 184. Linde K, Rossnagel K. Propranolol for migraine prophylaxis. Cochrane Database Syst Rev. 2004;(2):CD003225. doi: 10.1002/14651858.CD003225.pub2.
- 185. Léauté-Labrèze C, Hoeger P, Mazereeuw-Hautier J, et al. A randomized, controlled trial of oral propranolol in infantile hemangioma. N Engl J Med. 2015 Feb 19;372(8):735-46.
- 186. Drug Facts and Comparisons 4.0 [database on the Internet]. St. Louis: Wolters Kluwer Health, Inc.; 2015 [cited 2015 Mar]. Available from: http://online.factsandcomparisons.com.





# Therapeutic Class Overview Onychomycosis Agents

# **Therapeutic Class**

Overview/Summary: This review will focus on the antifungal agents Food and Drug Administration (FDA)-approved for the treatment of onychomycosis. 1-9 Onychomycosis is a progressive infection of the nail bed which may extend into the matrix or plate, leading to destruction, deformity, thickening and discoloration. Of note, these agents are only indicated when specific types of fungus have caused the infection, and are listed in Table 1. Additionally, ciclopirox is only FDA-approved for mild to moderate onychomycosis without lunula involvement. The mechanisms by which these agents exhibit their antifungal effects are varied. For ciclopirox (Penlac®) the exact mechanism is unknown. It is believed to block fungal transmembrane transport, causing intracellular depletion of essential substrates and/or ions and to interfere with ribonucleic acid (RNA) and deoxyribonucleic acid (DNA).1 The azole antifungals, efinaconazole (Jublia®) and itraconazole tablets (Onmel®) and capsules (Sporanox®) works via inhibition of fungal lanosterol 14-alpha-demethylase, an enzyme necessary for the biosynthesis of ergosterol. By decreasing ergosterol concentrations, the fungal cell membrane permeability is increased, which results in leakage of cellular contents.<sup>2,5,6</sup> Griseofulvin microsize (Grifulvin V®) and ultramicrosize (GRIS-PEG®) disrupts the mitotic spindle, arresting metaphase of cell division. Griseofulvin may also produce defective DNA that is unable to replicate. The ultramicrosize tablets are absorbed from the gastrointestinal tract at approximately one and one-half times that of microsize griseofulvin, which allows for a lower dose of griseofulvin to be administered.<sup>3,4</sup> Tavaborole (Kerydin<sup>®</sup>), is an oxaborole antifungal that interferes with protein biosynthesis by inhibiting leucyl-transfer ribonucleic acid (tRNA) synthase (LeuRS), which prevents translation of tRNA by LeuRS. The final agent used for the treatment of onychomycosis, terbinafine hydrochloride (Lamisil®), is an allylamine antifungal. While its mechanism is not known, it is asserted it probably exerts its effect by inhibiting the fungal enzyme squalene monooxygenase, which creates a deficiency in ergosterol, a component of fungal membranes necessary for normal growth.8

Table 1. Current Medications Available in the Therapeutic Class 1-8

Generic (Trade Name)	Food and Drug Administration- Approved Indications	Dosage Form/Strength	Generic Availability
Ciclopirox (Penlac <sup>®</sup> )	Mild to moderate onychomycosis <sup>†</sup> of the finger or toenail without lunula involvement	Topical solution: 8%	-
Efinaconazole (Jublia®)	Onychomycosis <sup>†</sup> of the toenail	Topical solution: 10%	-
Griseofulvin microcrystalline (Grifulvin V <sup>®</sup> *)	Onychomycosis <sup>†</sup> of the finger or toenail; tinea corporis, tinea pedis, tinea cruris, tinea barbae, tinea capitis	Oral Suspension: 125 mg/5 mL Tablet: 500 mg	a
Griseofulvin ultramicrocrystalline (GRIS-PEG®*)	Onychomycosis <sup>†</sup> of the finger or toenail; tinea corporis, tinea pedis, tinea cruris, tinea barbae, tinea capitis	Tablet: 125 mg 250 mg	а
Itraconazole (Onmel <sup>®</sup> , Sporanox <sup>®</sup> *)	Onychomycosis <sup>†</sup> of the finger <sup>‡</sup> or toenail <sup>§</sup> , Blastomycosis <sup>‡</sup> , Histoplasmosis <sup>‡</sup> , Aspergillosis <sup>‡</sup>	Capsule: 100 mg Tablet: 200 mg	а
Tavaborole (Kerydin <sup>®</sup> )	Onychomycosis <sup>†</sup> of the toenail	Topical solution: 5%	-
Terbinafine hydrochloride (Lamisil <sup>®</sup> *)	Onychomycosis <sup>†</sup> of the finger <sup>¶</sup> or toenail <sup>¶</sup>	Tablet: 250 mg	а





\*Generic available in at least one dosage form or strength

†Caused by Trichophyton rubrum (ciclopirox); caused by trichophyton rubrum and Trichophyton mentagrophytes (efinaconazole, itraconazole [Onmel®], tavaborole); caused by Trichophyton rubrum, Trichophyton tonsurans, Trichophyton mentagrophytes, Trichophyton interdigitalis, Trichophyton verrucosum, Trichophyton megnini, Trichophyton gallinae, Trichophyton crateriform, Trichophyton sulphureum, Trichophyton schoenleinii, Microsporum audouini, Microsporum canis, Microsporum gypseum and Epidermophyton floccosum (griseofulvin); causative pathogens not reported for itraconazole (Sporanox®) or terbinafine ‡Sporanox® tablets only

§Onmel<sup>®</sup> and Sporanox<sup>®</sup> tablets only Lamisil<sup>®</sup> tablets only

#### **Evidence-based Medicine**

- Older agents such as itraconazole, griseofulvin and terbinafine HCl have been well studied. In headto-head studies, terbinafine HCl and itraconazole provided an improved cure rate over griseofulvin microsize and ultramicrosize tablets. 9-13
- Studies comparing terbinafine HCl to itraconazole have reported inconsistent results with numerous clinical trials reporting improved clinical and/or mycological cure rates with terbinafine HCI while several published studies have shown no difference between the agents. 13-28
- The safety and efficacy of ciclopirox nail lacquer topical solution has been evaluated in two doubleblind placebo-controlled trials which lasted for 48 weeks each. Both studies showed a significant improvement in mycological cure and culture results for ciclopirox compared with placebo (P<0.001 for both outcomes in both studies).29
- The safety and efficacy of once daily use of efinaconazole topical solution for the treatment of onychomycosis of the toenail were assessed in two 52-week vehicle-controlled study. The efinaconazole group had complete cure rates of 17.8% and 15.2% of compared to 3.3% and 5.5% in the vehicle group (P<0.001).
- Itraconazole tablets were approved based on one 12 week, randomized, controlled study in patients with onychomycosis. It was compared to itraconazole capsules and placebo. At week-52, 22,3% of patients in the itraconazole tablets group had complete cure compared to 1.0% in the placebo group (P value not reported). The mycological and clinical cure rates were 44% and 6% and 26% and 3% in the itraconazole tablets and placebo groups, respectively (P value not reported). Efficacy results comparing itraconazole to itraconazole capsules were found to be similar (P value not reported).<sup>5,31</sup>
- The safety and efficacy of tavaborole for the treatment of onychomycosis of the toenail was assessed in two 52-week randomized controlled trials compared with vehicle solution. Complete cure rates in the two studies for tavaborole were 6.5% and 9.1% compared with 0.5% and 1.5% for the vehicle group. A greater proportion of patients in the tavaborole-treated groups experienced mycological cure and complete or almost complete cure compared to vehicle-treated groups (P values not reported).5

### **Key Points within the Medication Class**

- Treatment guidelines for onychomycosis infections have not been updated recently, with the last update being in 2005. 32,33
- According to Clinical Guidelines: 32,33
  - o Oral therapy is more effective, and should be utilized in more serious cases.
  - o Combination therapy with an oral and topical agent may be useful in the more severe cases.
  - o Oral terbinafine or itraconazole is recommended over griseofulvin due to a much higher cure
  - Neither guideline mentions newer agents as they were not FDA-approved at the time of publication
- Other Key Facts: 1-8
  - o Treatment with topical therapy is longer than oral therapy. Oral therapy with terbinafine HCl or itraconazole is six to 12 weeks depending on indication compared with upwards of 48 weeks with topical therapies.
  - Limited systemic absorption with the topical agents provides reduced adverse effects, usually limited to local reactions.
  - Oral therapy is associated with more side effects and drug interactions that may limit use.





- In addition to a black-box warning for drug interactions, itraconazole has a black-box warning regarding its use in patients with congestive heart failure, which may have a negative inotropic effect.
- Itraconazole tablets (Onmel<sup>®</sup>) does not provide any clinical advantage over the generic 100 mg capsules other than reduced pill burden.
- Ciclopirox and griseofulvin are approved in pediatric patients (age ≥12 years and ≥2 years, respectively).
- No dosage adjustment is required for any renal or hepatic impairment for any agent; however, terbinafine HCl is not recommended in patients with creatinine clearance (CrCl) <50 ml /min</li>
- Terbinafine HCl and ciclopirox are pregnancy category B, while griseofulvin is X.
   Itraconazole, efinaconazole and tavaborole are listed as pregnancy category C; however, itraconazole tablets and capsules are contraindicated in pregnant patients or to women contemplating pregnancy.
- Other formulations of itraconazole (oral solution, Sporanox<sup>®</sup>), terbinafine HCI (granules, Lamisil<sup>®</sup>) and ciclopirox (gel, cream, lotion, suspension and shampoo) do not carry an FDA-approved indication for onychomycosis.
- Only griseofulvin microcrystalline, griseofulvin ultramicrocrystalline and terbinafine HCl are available generically.

- 1. Penlac<sup>®</sup> [package insert]. Bridgewater (NJ): Valeant Pharmaceuticals North America LLC, 2012 Nov.
- Jublia<sup>®</sup> [package insert]. Bridgewater (NJ): Valeant Pharmaceuticals North America LLC, 2015 Feb.
- Grifulvin V<sup>®</sup> [package insert]. Los Angeles (CA): Ortho Dermatologics, 2011 Sep.
- 4. GRIS-PEG® [package insert]. Farmingdale (NY): Pedinol Pharmacal Inc., 2010 Nov.
- 5. Onmel® [package insert]. Greensboro (NC): Merz Pharmaceuticals LLC, 2012 Nov.
- 6. Sporanox® capsules [package insert]. Titusville (NJ): Jannsen Pharmaceuticals, Inc., 2015 Apr.
- 7. Kerydin® [package insert]. Palo Alto (CA): Anacor Pharmaceuticals, Inc., 2015 Jan.
- 8. Lamisii<sup>®</sup> tablet [package insert]. East Hanover (NJ): Novartis Pharmaceutical Corp., 2015 Feb.
- Korting H, Schäfer-Korting M, Zienicke H, Georgii A, Ollert M. Treatment of tinea unguium with medium and high doses of ultramicrosize griseofulvin compared to that with itraconazole. Antimicrob Agents Chemother. 1993;37(10):2064-8.
- 10. Hoffmann H, Brautigam M, Weidinger G, Zaun H. Treatment of toenail onychomycosis: a randomized, double-blind study with terbinafine and griseofulvin. Arch Dermatol. 1995;131(8):919-22.
- 11. Haneke E, Tausch I, Brautigam M, Weidinger G, Welzel D. Short-duration treatment of fingernail dermatophytosis: a randomized, double-blind study with terbinafine and griseofulvin. J Am Acad Dermatol. 1995;32(1):72-7.
- 12. Faergemann J, Anderson C, Hersle K, et al. Double-blind, parallel-group comparison of terbinafine and griseofulvin in the treatment of toenail onychomycosis. J Am Acad Dermatol. 1995;32(5):750-3.
- 13. Haugh M, Helou S, Boissel J, Cribier B. Terbinafine in fungal infections of the nails: a meta-analysis of randomized clinical trials. Br J Dermatol. 2002;147:118-21.
- Brautigam M. Terbinafine vs itraconazole: a controlled clinical comparison in onychomycosis of the toenails. J Am Acad Dermatol. 1998;38:S53-6.
- 15. Evans E, Sigurgeirsson B. Double blind, randomized study of continuous terbinafine compared to intermittent itraconazole in treatment of toenail onychomycosis. Br Med J. 1999;318(7190):1031-5.
- 16. Sigurgeirsson B, Olafsson J, Steinsson J, et al. Long-term effectiveness of treatment with terbinafine vs itraconazole in onychomycosis: a five-year blinded prospective follow-up study. Arch Dermatol. 2002;138:353-7.
- 17. Sigurgeirsson B, Billstein S, Rantanen T, et al. L.I.O.N. study: efficacy and tolerability of continuous terbinafine (Lamisil®) compared to intermittent itraconazole in the treatment of toenail onychomycosis. Br J Dermatol. 1999;141(Suppl 56):5-14.
- 18. Heikkila H, Stubb S. Long-term results in patients with onychomycosis treated with terbinafine or itraconazole. Br J Dermatol. 2002;146:250-3.
- De Backer M, De Vroey C, Lesaffre E, Scheys I, De Keyser P. Twelve weeks of continuous oral therapy for toenail onychomycosis caused by dermatophytes: a double-blind comparative trial of terbinafine 250 mg/day vs itraconazole 200 mg/day. J Am Acad Dermatol. 1998;38(5):PS057-PS063.
- 20. Brautigam M, Nolting S, Schopf R, Weidinger G. Randomized double blind comparison of terbinafine and itraconazole for treatment of toenail tinea infection. BMJ. 1995;311:919-22.
- 21. Tosti A, Piraccini B, Stinchi C, et al. Treatment of dermatophyte nail infections: an open randomized study comparing intermittent terbinafine therapy with continuous terbinafine treatment and intermittent itraconazole therapy. Journal of the American Academy of Dermatology. 1996;34:595-600.
- 22. Gupta AK, Cooper EA, and Paquet M. Recurrences of Dermatophyte Toenail Onychomycosis during Long-Term Follow-up after Successful Treatments with Mono- and Combined Therapy of Terbinafine and Itraconazole. Journal of Cutaneous Medicine and Surgery. 2013;17(3):201-206.
- 23. Chang C, Young-Xu Y, Kurth T, et al. The safety of oral antifungal treatments for superficial dermatophytosis and onychomycosis: a meta-analysis. Am J Med 2007;120:791-8.





- 24. Gupta A, Konnikov N, Lynde C. Single-blind, randomized, prospective study on terbinafine and itraconazole for treatment of dermatophyte toenail onychomycosis in the elderly. J Am Acad Dermatol. 2001;44(3):479-84.
- 25. Degreef H, Del Palacio A, Mygind S, et al. Randomized double-blind comparison of short-term itraconazole and terbinafine therapy for toenail onychomycosis. Acta Derm Venereol. 1999;79:221-3.
- 26. Bahadir S, Inaloz H, Alpay K, et al. Continuous terbinafine or pulse itraconazole: a comparative study on onychomycosis. JEADV. 2000;14:422-30.
- 27. Arenas R, Dominguez-cherit J, Fernandez L. Open randomized comparison of itraconazole vs terbinafine in onychomycosis. Int J Dermatol. 1995;34(2):138-43.
- Honeyman J, Talarico F, Arruda L, et al. Itraconazole vs terbinafine (LAMISIL®): which is better for the treatment of onychomycosis? JEADV. 1997;9:215-21.
- 29. Gupta AK, Fleckman P, Baran R, et al. Ciclopirox nail lacquer solution 8% in the treatment of toenail onychomycosis. J Am Acad Dermatol. 2000;43:S70-S80.
- 30. Elewski BE, Rich P, Pollak R. Efinaconazole 10% solution in the treatment of toenail onychomycosis: two Phase III multicenter, randomized, double-blind studies. J Am Acad Dermatol. 2014 Feb; 70(2):399.
- 31. Maddin S, Quiring J, Bulger L. Randomized, placebo-controlled, phase 3 study of itraconazole for the treatment of onychomycosis. J Drugs Dermatol. 2013 Jul 1;12(7):758-63.
- 32. Lecha M, Effendy I, Feuilhade de Chauvin M, et al. Taskforce on Onychomycosis Education. Treatment options-development of consensus guidelines. J Eur Acad Dermatol Venereol 2005;19(Suppl 1):25-33.
- 33. Roberts D, Taylor W, Boyle J, et al. British Association of Dermatologists. Guidelines for treatment of onychomycosis. Br J Dermatol 2003:148:402-10.
- 34. Edwards JE, Jr.. Chapter 198. Diagnosis and Treatment of Fungal Infections. In: Longo DL, Fauci AS, Kasper DL, Hauser SL, Jameson J, Loscalzo J. eds. Harrison's Principles of Internal Medicine, 18e. New York, NY: McGraw-Hill; 2012 [cited 2015 April 29]. http://accessmedicine.mhmedical.com.
- 35. Micromedex® 2.0, (electronic version). Truven Health Analytics, Greenwood Village, Colorado, USA. [cited 2015 April 29]. www.micromedexsolutions.com.
- Clinical Pharmacology [database online]. Tampa, FL: Gold Standard, Inc.; 2015 [cited 2015 April 29]. www.clinicalpharmacology.com.





# Therapeutic Class Overview Anticonvulsants

# **Therapeutic Class**

Overview/Summary: The anticonvulsants are Food and Drug Administration (FDA)-approved for the prevention and/or treatment of various seizure disorders either as monotherapy or adjunctive therapy. Some anticonvulsants are also FDA-approved for the prevention of migraines, and management of bipolar disorders, fibromyalgia, neuropathic pain and other non-seizure related conditions. The specific FDA-approved indications for each of these agents are outlined in Table 1.1-48 Seizure disorders are classified into four major categories: partial seizures (seizures beginning locally), generalized seizures (bilaterally symmetrical and without local onset), unilateral seizures (seizures that are predominantly unilateral) and unclassified epileptic seizures (seizures that are unclassifiable because of incomplete data). Partial seizures are subdivided into those with elementary symptomatology, those with complex symptomatology, and those that are secondarily generalized. Partial seizures with elementary symptomatology include those with motor symptoms (e.g., Jacksonian seizures) or with autonomic symptoms. Partial seizures with complex symptomatology are also known as temporal lobe or psychomotor seizures. Generalized seizures include tonic-clonic (grand mal) seizures, absence (petit mal) seizures, myoclonic seizures and akinetic seizures. Two or more seizures that occur sequentially without full recovery of consciousness between the seizures or seizures that last more than 30 minutes are known as status epilepticus.49

Pharmacologic management of epilepsy should be individualized, and focused on controlling seizures, avoiding treatment-related adverse events and maintaining or restoring quality of life. Prior to 1990, six major antiepileptic drugs were available for the treatment of various forms of epilepsy, including carbamazepine, ethosuximide, phenobarbital, phenytoin, primidone and valproic acid. Over the past decade, many new chemical entities have become available in the United States. The newer antiepileptic drugs have better adverse event and drug interaction profiles, and they do not require serum concentration monitoring. Phonogenetic anticonvulsants are FDA-approved for the treatment of various seizure disorders; however, these agents are primarily utilized in the treatment of partial, or focal, seizures and generalized tonic-clonic seizures. Currently there are several generic anticonvulsants available, and at least one generic agent is available within each anticonvulsant subclass.

Table 1. Current Medications Available in Therapeutic Class 1-48

Generic (Trade Name)	Food and Drug Administration Approved Indications	Dosage Form/Strength	Generic Availability
Barbiturates		i ommod ongui	7 11 0 11 1 1 1 1 1 1 1 1 1 1 1 1 1 1 1
Phenobarbital	Anticonvulsant (tablet), emergency control of certain acute convulsive episodes (injection), long term anticonvulsant for the treatment of generalized tonic-clonic and cortical focal seizures (injection), treatment of generalized and partial seizures (elixir), hypnotic, for short term treatment of insomnia (injection), preanesthetic (injection), sedative	Elixir: 20 mg/5 mL  Injection: 65 mg/mL 130 mg/mL  Tablet: 15 mg 16.2 mg 30 mg 32.4 mg 60 mg 64.8 mg 97.2 mg 100 mg	V
Primidone (Mysoline <sup>®</sup> *)	Control of grand mal, psychomotor, and focal epileptic seizures, used alone or	Tablet: 50 mg	<b>√</b>





Generic	Food and Drug Administration Approved	Dosage	Generic
(Trade Name)	Indications	Form/Strength	Availability
(**************************************	concomitantly with other anticonvulsants	250 mg	
Benzodiazepines			
Clobazam (Onfi <sup>®</sup> )	Adjunctive treatment of seizures associated with Lennox-Gastaut Syndrome in patients two years of age or older	Tablet: 5 mg 10 mg 20 mg	-
Clonazepam (Klonopin <sup>®</sup> *)	Treatment of Lennox-Gastaut Syndrome (petit mal variant), akinetic, and myoclonic seizures, alone or as adjunct therapy, treatment of panic disorder, with or without agoraphobia	Orally disintegrating tablet: 0.125 mg 0.25 mg 0.5 mg 1 mg 2 mg Tablet:	V
Diazepam (Diastat <sup>®</sup> *)	Management of selected, refractory, patients	0.5 mg 1 mg 2 mg Rectal gel:	
	with epilepsy, on stable regimens of antiepileptic drugs, who require intermittent use of diazepam to control bouts of increased seizure activity	2.5 mg 10 mg 20 mg	V
Hydantoins			
Ethotoin (Peganone®)	Control of generalized tonic-clonic and complex partial seizures	Tablet: 250 mg	-
Phenytoin (Phenytek <sup>®</sup> *, Dilantin <sup>®</sup> *)	Control of status epilepticus of the grand mal type (injection), control of generalized tonic-clonic and complex partial seizures (chewable tablet, extended-release capsule, suspension), prevention and treatment of seizures occurring during or following neurosurgery	Chewable tablet: 50 mg  Extended-release capsule: 30 mg 100 mg 200 mg 300 mg  Injection: 50 mg/mL	$\checkmark$
		Suspension: 125 mg/5 mL	
Succinimides			
Ethosuximide (Zarontin <sup>®</sup> *)	Control of absence epilepsy	Capsule: 250 mg	$\checkmark$
		Syrup: 250 mg/5 mL	
Methsuximide (Celontin®)	Control of absence seizures that are refractory to other drugs	Capsule: 300 mg	-





Generic	Food and Drug Administration Approved	Dosage	Generic
(Trade Name)	Indications	Form/Strength	Availability
Anticonvulsants, Misc	cellaneous		_
Carbamazepine (Carbatrol®*, Epitol®*, Equetro®, Tegretol®*, Tegretol XR®*)	Generalized tonic-clonic seizures, mixed seizure patterns, partial seizures with complex symptomatology, acute treatment of manic or mixed episodes associated with bipolar disorder (Equetro®), trigeminal neuralgia	Chewable tablet: 100 mg  Extended- release capsule: 100 mg 200 mg 300 mg  Extended- release tablet: 100 mg 200 mg	V
		400 mg Suspension: 100 mg/5 mL Tablet: 200 mg	
Divalproex (Depakote <sup>®</sup> *, Depakote ER <sup>®</sup> *)	Adjunctive therapy in patients with multiple seizure types, that include absence seizures (extended-release, delayed-release), monotherapy and adjunctive therapy of complex partial seizures and simple and complex absence seizures, acute treatment of the manic episodes associated with bipolar disorder (delayed-release), acute treatment of manic or mixed episodes associated with bipolar disorder (extended-release), prophylaxis of migraine headaches (extended-release, delayed-release)	Capsule (sprinkle): 125 mg  Delayed-release tablet: 125 mg 250 mg 500 mg  Extended-release tablet: 250 mg 500 mg	$\checkmark$
Eslicarbazepine (Aptiom <sup>®</sup> )	Adjunctive treatment of partial-onset seizures	Tablet: 200 mg 400 mg 600 mg 800 mg	-
Ezogabine (Potiga <sup>®</sup> )	Adjunctive therapy in the treatment of partial onset seizures	Tablet: 50 mg 200 mg 300 mg 400 mg	-
Felbamate (Felbatol <sup>®</sup> *)	Patients who respond inadequately to alternative treatments and whose epilepsy is so severe that a substantial risk of aplastic anemia and/or liver failure is deemed acceptable in light of the benefits conferred by its use	Suspension: 600 mg/5 mL Tablet: 400 mg 600 mg	V





Generic	Food and Drug Administration Approved	Dosage	Generic
(Trade Name)	Indications	Form/Strength	Availability
Gabapentin (Neurontin <sup>®</sup> *)	Adjunctive therapy in the treatment of partial seizures, postherpetic neuralgia	Capsule: 100 mg 300 mg 400 mg Solution: 250 mg/5 mL Tablet:	$\checkmark$
		600 mg 800 mg	
Lacosamide (Vimpat <sup>®</sup> )	Adjunctive therapy in the treatment of partial seizures	Injection: 200 mg/20 mL	
		Solution: 10 mg/mL	-
		Tablet: 50 mg 100 mg 150 mg 200 mg	
Lamotrigine (Lamictal®*, Lamictal CD®*, Lamictal ODT® Lamictal XR®*)	Adjunctive therapy in the treatment of partial seizures, adjunctive therapy in the treatment of primary generalized tonic-clonic seizures, adjunctive therapy for seizures associated with Lennox–Gastaut syndrome (chewable and orally disintegrating tablets), monotherapy in patients with partial seizures who are receiving treatment with carbamazepine, phenobarbital, phenytoin, primidone, or valproate as the single antiepileptic drugs, maintenance treatment of bipolar disorder to delay the time to occurrence of mood episodes in patients treated for acute mood episodes with standard therapy (chewable and orally disintegrating tablets)	Chewable tablet: 2 mg 5 mg 25 mg Extended- release tablet: 25 mg 50 mg 100 mg 200 mg 250 mg 300 mg Orally disintegrating tablet: 25 mg 50 mg 100 mg 200 mg 100 mg 200 mg 200 mg 200 mg	<b>√</b>





Generic (Trade Name)	Food and Drug Administration Approved Indications	Dosage Form/Strength	Generic Availability
Levetiracetam (Elepsia XR®, Keppra®*, Keppra XR®*)	Adjunctive therapy in the treatment of myoclonic seizures in patients with juvenile myoclonic epilepsy (injection, tablets), adjunctive therapy in the treatment of partial seizures, adjunctive therapy in the treatment of primary generalized tonic-clonic seizures (injection, tablets),	Extended-release tablet: 500 mg 750 mg  Extended-release tablet (Elepsia XR®): 1,000 mg 1,500 mg  Injection: 500 mg/5 mL  Solution: 100 mg/mL  Tablet: 250 mg 500 mg 750 mg	V
Oxcarbazepine (Oxtellar XR®, Trileptal®*)	Monotherapy and adjunctive therapy in the treatment of partial seizures	1,000 mg Extended- release tablet: 150 mg 300 mg 600 mg Suspension: 300 mg/5 mL  Tablet: 150 mg 300 mg 600 mg	<b>√</b>
Perampanel (Fycompa <sup>®</sup> )	Adjunctive therapy in the treatment of partial onset seizures <sup>†</sup>	Tablet: 2 mg 4 mg 6 mg 8 mg 10 mg 12 mg	-
Pregabalin (Lyrica <sup>®</sup> )	Adjunctive therapy in the treatment of partial seizures, fibromyalgia, neuropathic pain associated with diabetic peripheral neuropathy, neuropathic pain associated with spinal cord injury, postherpetic neuralgia	Capsule: 25 mg 50 mg 75 mg 100 mg 150 mg 200 mg 225 mg 300 mg Solution:	-





Generic	Food and Drug Administration Approved	Dosage	Generic
(Trade Name)	Indications	Form/Strength	Availability
		20 mg/mL	_
Rufinamide (Banzel®)	Adjunctive therapy for seizures associated	Suspension:	
, i	with Lennox–Gastaut syndrome	40 mg/mL	
	·		
		Tablet:	-
		200 mg	
		400 mg	
Tiagabine (Gabitril®*)	Adjunctive therapy in the treatment of partial	Tablet:	
	seizures	2 mg	,
		4 mg	$\sqrt{}$
		12 mg	
		16 mg	
Topiramate (Qudexy	Adjunctive therapy in patients with partial	Capsule	
XR <sup>®</sup> , Topamax <sup>®</sup> *,	onset or primary generalized tonic-clonic	(sprinkle):	
Trokendi XR®)	seizures, adjunctive therapy for seizures	15 mg	
	associated with Lennox–Gastaut syndrome,	25 mg	
	monotherapy (initial) in patients with partial		
	onset or primary generalized tonic-clonic	Tablet:	
	seizures, prophylaxis of migraine headaches	25 mg	
		50 mg	
		100 mg	1
		200 mg	V
		Estandad	
		Extended-	
		release	
		capsule: 25 mg	
		50 mg	
		100 mg	
		150 mg	
		200 mg	
Valproic acid	Adjunctive therapy in patients with multiple	Capsule:	
(Depakene®*	seizure types, that include absence seizures,	250 mg	
Stavzor®)	monotherapy and adjunctive therapy of		
	complex partial seizures and simple and	Delayed-	
	complex absence seizures, acute treatment	release	
	of the manic episodes associated with	capsule:	.1
	bipolar disorder (delayed-release),	125 mg	ν
	prophylaxis of migraine headaches (delayed-	250 mg	
	release)	500 mg	
		Solution:	
(0)		250 mg/5 mL	
Vigabatrin (Sabril®)	Adjunctive therapy for adult patients with	Solution	
	refractory complex partial seizures who have	(powder):	
	inadequately responded to several	500 mg	
	alternative treatments and for whom the		
	potential benefits outweigh the risk of vision	Tablet:	_
	loss (tablet), monotherapy for pediatric	500 mg	
	patients (one month to two years of age) with		
	infantile spasms for whom the potential		
	benefits outweigh the potential risk of vision		
	loss (solution)		





Generic	Food and Drug Administration Approved Indications	Dosage	Generic
(Trade Name)		Form/Strength	Availability
Zonisamide (Zonegran <sup>®</sup> *)	Adjunctive therapy in the treatment of partial seizures	Capsule: 25 mg 50 mg 100 mg	<b>√</b>

<sup>\*</sup>Generic available in at least one dosage form or strength.

†With or without secondarily generalized seizures in patients with epilepsy aged 12 years and older.

#### **Evidence-based Medicine**

- The safety and efficacy of Elepsia XR<sup>®</sup> (levetiracetam extended-release tablets) was established based on the clinical trials used to approve Keppra ER<sup>®</sup> (levetiracetam extended-release tablets).
- Hancock et al conducted a meta-analysis of 14 randomized controlled trials which included infants and children with infantile spasms. Treatment with vigabatrin was associated with a complete cessation of spasms in 7/20 (35%) patients compared to 2/20 (10%) patients treated with placebo. A >70% reduction in the number of spasms was reported in 40% of patients treated with vigabatrin compared to 15% of patients treated with placebo.<sup>54</sup>
- Another meta-analysis by Hancock et al included trials that evaluated the safety and efficacy of felbamate, lamotrigine, rufinamide and topiramate in the treatment of Lennox-Gastaut Syndrome (LGS). While all of these agents demonstrated some efficacy, the optimum treatment of LGS remained uncertain as no single drug was highly efficacious. Felbamate, lamotrigine, rufinamide and topiramate may be helpful as add-on therapy.<sup>55</sup>
- The results of a study by Ng et al demonstrated that the mean percent reduction in weekly drop seizures was 41.2% with clobazam 0.25 mg/kg/day (P=0.0120), 49.4% with clobazam 0.5 mg/kg/day (P=0.0015) and 68.3% with clobazam 1.0 mg/kg/day (P<0.0001) compared to 12.1% for placebo. 55
- In a study by Porter et al, treatment with ezogabine 600, 900 and 1,200 mg reduced the total monthly seizure frequency from baseline by 23, 29 and 35% compared to 13% with placebo (P<0.001 for all).<sup>56</sup> In a second study of patients with drug-resistant partial epilepsy, ezogabine 1,200 mg daily reduced the total monthly seizure frequency from baseline by 44.3% compared to 17.5% with placebo (P<0.001).<sup>58</sup>
- Perampanel is approved as adjunctive therapy in patients with partial onset seizures. In one study perampanel 8 or 12 mg significantly reduced seizure frequency compared to placebo (P=0.0261 and P=0.0158 for 8 and 12 mg, respectively); however, there was no significant difference in the proportion of patients who achieved a seizure reduction >50% from baseline compared to the placebo group. Similar results were reported in a second study (P<0.001 and P=0.011 for 8 and 12 mg, respectively); however, more patients treated with perampanel 8 or 12 mg had a reduced seizure frequency >50% from baseline compared to placebo (P=0.002 and P<0.001 for 8 and 12 mg, respectively). In a third study, treatment with perampanel 4 or 8 mg significantly reduced seizure frequency compared to placebo (P=0.003 and P<0.001 for 4 mg and 8 mg, respectively). Moreover, a greater proportion of patients treated with perampanel 4 or 8 mg achieved a reduction in seizure frequency >50% from baseline compared to placebo (P=0.013 and P<0.001 for 4 and 8 mg, respectively).
- The most recent Food and Drug Administration-approved anticonvulsant, eslicarbazepine, was based on the results of three double-blind, multi-center, randomized, placebo-controlled trials. Each of these trials compared adjunctive treatment with eslicarbazepine to placebo in patients who were currently receiving one to three anti-epileptic drugs. In the first and second published trials, the investigators compared eslicarbazepine at a dose of 400, 800 and 1,200 mg once daily to placebo for 12 weeks. <sup>62,63</sup> In a pooled analysis of the three studies (third trial has not been published), the primary endpoint of seizure frequency per four weeks was 7.7 in the placebo group (N=406) compared to 7.3 with eslicarbazepine 400 mg (N=185; P=0.8136), 6.1 with 800 mg (N=375; P=0.0001) and 5.7 with 1,200 mg (N=352; P<0.0001). The proportion of patients who achieved a seizure reduction of at least 50% from baseline was 20.9% in the placebo group compared to 22.2% with eslicarbazepine 400 mg, 32.3% with 800 mg and 40.9% with 1,200 mg. <sup>62-64</sup> A fourth double-blind, multi-center, randomized, placebo-controlled trial compared adjunctive treatment with eslicarbazepine to placebo in patients who were currently receiving one to two anti-epileptic drugs. Investigators compared eslicarbazepine





at a dose of 800 and 1,200 mg once daily to placebo for 12 weeks. The primary endpoint of seizure frequency per four weeks was 7.3 in the placebo group (N=88) compared to 5.7 with eslicarbazepine 800 mg (N=85; P=0.048) and 5.5 with 1,200 mg (N=80; P=0.021). The proportion of patients who achieved a seizure reduction of at least 50% from baseline was 22.6% in the placebo group compared to 34.5% with eslicarbazepine 800 mg (P=0.106) and 37.7% with 1,200 mg (P=0.020).  $^{65}$ 

# **Key Points within the Medication Class**

- According to Current Clinical Guidelines:
  - The 2012 National Institute for Clinical Excellence guideline recommends carbamazepine and lamotrigine as first-line treatment of children, young people, and adults with newly diagnosed focal seizures (partial seizures). Levetiracetam, oxcarbazepine or sodium valproate should be offered if first-line therapies prove inadequate, and adjunctive therapy should be considered if a second well-tolerated antiepileptic also proves inadequate. Sodium valproate is recommended first-line for the treatment of children, young people, and adults with newly diagnosed generalized tonic-clonic focal seizures. Lamotrigine should be offered if sodium valproate proves inadequate, and carbamazepine and oxcarbazepine should be considered. Adjunctive therapy with clobazam, lamotrigine, levetiracetam, sodium valproate, or topiramate should be offered to all patients if first-line therapies are inadequate.
  - O Vigabatrin (oral solution) is Food and Drug Administration (FDA)-approved for the management of infantile spasm. According to the 2012 American Academy of Neurology medical management of infantile spasms guideline, there is insufficient evidence to support the use of agents other than adrenocorticotropic hormone and vigabatrin. Evidence suggests that adrenocorticotropic hormone may be preferred over vigabatrin for short-term management.<sup>66</sup>
  - o Clobazam, clonazepam, lamotrigine, rufinamide and topiramate are FDA-approved for the management of Lennox Gastaut Syndrome. Sodium valproate is recognized as first-line, with lamotrigine recommended as adjunctive therapy if needed.<sup>49</sup>
  - o Treatment guidelines recommend valproate and carbamazepine as potential beneficial options for the management of adults with a manic or mixed bipolar episode. Lamotrigine, topiramate, or gabapentin are unlikely beneficial in this clinical situation and oxcarbazepine may be considered for treatment. With regard to bipolar depression in adults, lamotrigine should be considered as a potential first-line option, and patients who do not respond to initial monotherapy should receive combination therapy with lithium. <sup>67-71</sup>
  - o Divalproex, topiramate and valproic acid are FDA-approved for the prophylaxis of migraine headaches, and all should be offered for migraine prevention according to the 2012 guidelines from the American Academy of Neurology/American Headache Society. Furthermore, carbamazepine may be considered for migraine prevention as it is a possibly effective treatment, and lamotrigine is ineffective.<sup>72</sup>
  - o According to the American Academy of Neurology, anticonvulsants, antidepressants, opioids and other pharmacologic agents (capsaicin, isosorbide dinitrate spray, and lidocaine patch) are potential treatment options for painful diabetic neuropathy. If clinically appropriate, pregabalin should be offered for treatment. Gabapentin and sodium valproate are other anticonvulsants that should be considered for treatment.<sup>73</sup>
  - According to the American Academy of Neurology, first-line therapies for the management of postherpetic neuralgia include tricyclic antidepressants, gabapentin, pregabalin, opioids, and topical lidocaine. At this time the use of these therapies for long-term management remains uncertain.<sup>74</sup>
  - o The use of anticonvulsants in the management of fibromyalgia is not addressed in the European League Against Rheumatism guidelines.<sup>75</sup>
- Other Key Facts:
  - The majority of anticonvulsants are available in a generic formulation, and there is at least one generic agent available within each pharmacologic class.
  - o Clobazam was approved by the FDA in 2011; however, this agent has been available internationally for several years for the treatment of anxiety and epilepsy.





- Ezogabine has a unique mechanism of action in that it may act as an anticonvulsant by reducing excitability through the stabilization of neuronal potassium channels in an "open"
- Perampanel is a first-in-class anticonvulsant that works as a highly selective, non-competitive AMPA-type glutamate receptor antagonist. 76
- The most recently FDA-approved anticonvulsant, eslicarbazepine, provides for another treatment option for patients with partial-onset seizures.

#### References

- Facts and Comparisons® eAnswers [database on the Internet]. St. Louis: Wolters Kluwer Health, Inc.; 2014 [cited 2014 Jun]. Available from: http://online.factsandcomparisons.com.
- Banzel® [package insert]. Woodcliff Lake (NJ): Eisai Co., Ltd.; 2015 Jun.
- Celontin® [package insert]. New York (NY): Parke-Davis; 2013 Aug.
- Clonazepam [package insert]. Corona (CA): Watson Laboratories, Inc.; 2008 Mar.
- Depakote® [package insert]. North Chicago (IL): AbbVie Inc.; 2013 May.
- Depakote ER® [package insert]. North Chicago (IL): AbbVie Inc.; 2013 May.
- Diastat® [package insert]. San Antonio (TX): DPT Laboratories, LTD.; 2005 Sep. Dilantin® [package insert]. New York (NY): Parke-Davis; 2011 Aug.
- Dilantin Infatabs® [package insert]. New York (NY): Parke-Davis; 2011 Jul.
- Epitol® [package insert]. Sellersville (PA): Teva Pharmaceuticals; 2011 May.
- Equetro® [package insert]. Parsippany (NJ): Validus Pharmaceuticals LLC; 2012 Nov.
- Ethosuximide capsule [package insert]. Sellersville (PA): Teva Pharmaceuticals USA; 2012 Jul.
- Ethosuximide syrup [package insert]. Atlanta (GA): Milkart, Inc.; 2003 Mar.
- Felbatol® [package insert]. Somerset (NJ): Meda Pharmaceuticals Inc.; 2011 Nov.
- 15. Fycompa® [package insert]. Woodcliff Lake (NJ): Eisai Co., Ltd.; 2013 Jun.
- Gabitril<sup>®</sup> [package insert]. Frazer (NY): Cephalon Inc.; 2010 Sep. Keppra<sup>®</sup> injection [package insert]. Smyrna (GA): UCB Inc.; 2013 Jul.
- 17
- Keppra® solution and tablet [package insert]. Smyrna (GA): UCB, Inc.; 2013 Jul.
- Keppra XR® [package insert]. Smyrna (GA): UCB Inc.; 2012 Jun.
  Lamictal CD®, ODT®, and tablet [package insert]. Research Triangle Park (NC): GlaxoSmithKline; 2015 May.
- Lamictal XR® [package insert]. Research Triangle Park (NC): GlaxoSmithKline; 2012 Oct. 21
- Lyrica® [package insert]. New York (NY): Pfizer; 2013 Jun. 22.
- Neurontin<sup>®</sup> [package insert]. New York (NY): Pfizer; 2012 Dec. 23
- Onfi® [package insert]. Deerfield (IL): Lundbeck Inc.; 2013 May.
- Oxtellar XR® [package insert]. Rockville (MD): Supernus Pharmaceuticals Inc.; 2012 Oct.
- Peganone® [package insert]. Lebanon (NJ): Recordati Rare Diseases Inc.; 2013 Feb.
- Phenobarbital elixir [package insert]. Huntsville (AL): Qualitest Pharmaceuticals; 2012 Jan.
- Phenobarbital injection [package insert]. Eatontown (NJ): West-ward Pharmaceuticals Corp.; 2011 Jun.
- Phenobarbital tablet [package insert]. West-ward Pharmaceuticals Corp.; 2012 Mar.
- Phenytek® [package insert]. Morgantown (WV): Mylan Pharmaceuticals Inc.; 2013 Jul.
- Phenytoin extended-release capsule [package insert]. Zanesville (OH): Cardinal Health; 2009 Nov. 31.
- Phenytoin injection [package insert]. Eatontown (NJ): West-ward Pharmaceutical Corp.; 2006 Sep.
- Phenytoin solution [package insert]. Baltimore (MD): Actavis Mid Atlantic LLC; 2006 Jan.
- Potiga® [package insert]. Research Triangle Park (NC): GlaxoSmithKline; 2013 Jun.
- Primidone [package insert]. Philadelphia (PA): Lannett Company, Inc.; 2011 May.
- Sabril® oral solution [package insert]. Deerfield (IL): Lundbeck Inc.; 2012 Feb.
- Stavzor® [package insert]. High Point (NC): Banner Pharmacaps, Inc.; 2013 Jul.
- Tegretol® and Tegretol XR® [package insert]. East Hanover (NJ): Novartis Pharmaceuticals Corporation; 2013 Mar. Topamax® [package insert]. Titusville (NJ): Janssen Pharmaceuticals, Inc.; 2012 Oct. Trileptal® [package insert]. East Hanover (NJ): Novartis Pharmaceuticals Corporation; 2013 Mar. 38

- Trokendi XR® [package insert]. Rockville (MD): Supernus Pharmaceuticals, Inc.; 2013 Aug.
- Valproic acid capsule [package insert]. St Petersburg (FL): Catalent Pharma Solutions; 2012 Apr. 42
- Valproic acid solution [package insert]. Bryan (OH): SUN Pharmaceutical Industries, Inc.; 2012 Jan.
- Vimpat® [package insert]. Smyrna (GA): UCB Inc.; 2013 Sep.
- Zonegran [package insert]. Woodcliff Lake (NJ): Elan Pharma International Ltd.; 2012 Jan.
- Aptiom® [package insert]. Marlborough (MA): Sunovion Pharmaceuticals Inc.; 2013 Nov.
- Qudexy XR<sup>®</sup> [package insert]. Maple Frove (MN): Upsher-Smith Laboratories, Inc.; 2015 Apr.
   Elepsia XR<sup>®</sup> [package insert]. Cranbury (NJ): Sun Pharmaceuticals Industries, Inc. 2015 Mar.
- 49. National Institute for Clinical Excellence (NICE). The epilepsies: the diagnosis and management of the epilepsies in adults and children in primary and secondary care. London, UK: 2012 Jan [cited 2014 Jun]. Available from: http://www.nice.org.uk.
- Schachter SC. Overview of the management of epilepsy in adults. In: Basow DS (Ed). UpToDate [database on the internet]. Waltham (MA): UpToDate; 2014 [cited 2014 Jun]. Available from: http://www.utdol.com/utd/index.do.
- Schachter SC. Pharmacology of antiepileptic drugs. In: Basow DS (Ed). UpToDate [database on the internet]. Waltham (MA): UpToDate; 2014 [cited 2014 Jun]. Available from: http://www.utdol.com/utd/index.do.
- French JA, Kanner AM, Bautista J, Abou-Khalil B, Browne T, Harden CL, et al. Efficacy and tolerability of the new antiepileptic drugs I: Treatment of new onset epilepsy: Report of the Therapeutics and Technology Assessment Subcommittee and Quality





- Standards Subcommittee of the American Academy of Neurology and the American Epilepsy Society. Neurology. 2004;62:1252-60.
- 53. French JA, Kanner AM, Bautista J, Abou-Khalil B, Browne T, Harden CL, et al. Efficacy and tolerability of the new antiepileptic drugs II: Treatment of refractory epilepsy: Report of the Therapeutics and Technology Assessment Subcommittee and Quality Standards Subcommittee of the American Academy of Neurology and the American Epilepsy Society. Neurology. 2004;62:1261-73.(A)
- 54. Hancock EC, Osborne JP, Edwards SW. Treatment of infantile spasms. Cochrane Database Syst Rev. 2008 Oct 8;(4):CD001770.
- 55. Hancock EC, Cross HHJ. Treatment of Lennox-Gastaut syndrome. Cochrane Database Syst Rev. 2009;(3):CD003277.
- Ng YT, Conry JA, Drummond R, Stolle J, Weinberg MA; ÓV-1012 Study Investigators. Randomized, phase III study results of clobazam in Lennox-Gastaut syndrome. Neurology. 2011;77:1473-81.
- 57. Porter RJ, Patriot A, Sachdeo R, Nohria V, Alves WM. Randomized, multicenter, dose-ranging trial of retigabine for partialonset seizures. Neurology. 2007;68:1197-204.
- French JA, Abou-Khalil BW, Leroy RF, Yacubian EMT, Shin P, Hall S, et al. Randomized, double-blind, placebo-controlled trial of ezogabine (retigabine) in partial epilepsy. Neurology. 2011;76:1555-63.
- 59. French JA, Krauss GL, Biton V, Squillacote D, Yang Haichen, Laurenza A, et al. Adjunctive perampanel for refractory partialonset seizures: randomized phase III study 304. Neurology. 2012 Aug;79(6):589-96.
- French JA, Krauss GL, Steinhoff BJ, Squillacote D, Yang H, Kumar D, et al. Evaluation of adjunctive perampanel in patients with refractory partial-onset seizures: results of randomized global phase III study 305. Epilepsia. 2013 Jan;54(1):117-25.
- 61. Krauss GL, Serratosa JM, Villanueva V, Endziniene M, Hong Z, French J, et al. Adjunctive perampanel for refractory partialonset seizures: randomized phase III study 306. Neurology. 2012 May;78(18):1405-15.
- Elger C, Halász P, Maia J, Almeida L, Soares-da-Silva P. Efficacy and safety of eslicarbazepine acetate as adjunctive treatment in adults with refractory partial-onset seizures: a randomized, double-blind, placebo-controlled, parallel-group phase III study. Epilepsia. 2009 Mar: 50(3):454-463.
- 63. Ben-Menachem E, Gabbai AA, Hufnagel A, Maia J, Almeida L, Soares-da-Silva P. Eslicarbazepine acetate as adjunctive therapy in adult patients with partial epilepsy. Epilepsy Research. 2010 May; 89(2-3):278-285.
- Efficacy and Safety of Eslicarbazepine Acetate (BIA 2-093) as Adjunctive Therapy for Refractory Partial Seizures. In: Clinical Trials gov [Internet]. Bethesda (MD): National Library of Medicine (US). 2009- [cited 2014 Jun]. Available from: http://clinicaltrials.gov/ct2/show/study/NCT00988429?term=2093-304&rank=1. NLM Identifier: NCT00988429.
- 65. Gil-Nagel A, Lopes-Lima J, Almeida L, Maia J, Soares-da-Silva P. Efficacy and safety of 800 and 1200 mg eslicarbazepine acetate as adjunctive treatment in adults with refractory partial-onset seizures. Acta Neurologica Scandinavica. 2009 Nov; 120(5):281-287.
- 66. Go CY, Mackay MT, Weiss SK, Stephens D, Adams-Webber T, Ashwal S, et al. Evidence-based guideline update: medical treatment of infantile spasms: report of the guideline development subcommittee of the American Academy of Neurology and the Practice Committee of the Child Neurology Society. e-publication ahead of print. Available at: http://www.neurology.org/content/78/24/1974.full.html.
- 67. Hirschfeld RMA, Bowden CL, Gitlin MJ, Keck PE, Suppes T, Thase ME, et al. Practice guideline for the treatment of patients with bipolar disorder [monograph on the internet]. 2nd ed. Arlington (VA): American Psychiatric Association; 2002 Apr [cited 2014 Juni. Available from: http://psychiatryonline.org/pdfaccess.ashx?ResourceID=243171&PDFSource=6.
- 68. Management of Bipolar Disorder Working Group. VA/DoD clinical practice guideline for management of bipolar disorder in adults. Washington (DC): Department of Veterans Affairs, Department of Defense; 2010 May, 176 p [cited 2014 Jun]. Available from: http://www.healthquality.va.gov/bipolar/bd\_305\_full.pdf.
- 69. McClellan J, Kowatch R, Findling RL, Work Group on Quality Issues, et al. Practice parameter for the assessment and treatment of children and adolescents with bipolar disorder. J Am Acad Child Adolec Psychiatry. 2007; 46(1):107-25.
- 70. National Collaborating Centre for Mental Health, National Institute for Health and Clinical Excellence. Bipolar disorder: the management of bipolar disorder in adults, children and adolescents, in primary and secondary care. National clinical practice guideline number 38 [monograph on the internet]. London: The British Psychological Society & The Royal College of Psychiatrists; 2006 [cited 2014 Jun]. Available from: http://guidance.nice.org.uk/cg38.
- 71. Suppes T, Dennehy EB, Hirschfeld RM, Altshuler LL, Bowden CL, Calabrese JR, et al. The Texas Implementation of Medication Algorithms: update to the algorithms for treatment of bipolar I disorder. J Clin Psychiatry. 2005;66(7):870-86.
- 72. Silberstein SD, Holland S, Freitag F, Dodick DW, Argoff C, Ashman E, et al. Evidence-based guideline update: pharmacologic treatment for episodic migraine prevention in adults: report of the Quality Standards Subcommittee of the American Academy
- of Neurology and the American Headache Society. Neurology. 2012 Apr 24;78(17):1337-45.

  73. Bril V, England J, Franklin GM, Backonja M, Cohen J, Del Toro D, et al. Evidence-based guideline: treatment of painful diabetic neuropathy: report of the American Academy of Neurology, the American Association of Neuromuscular and Electrodiagnostic Medicine, and the American Academy of Physical Medicine and Rehabilitation. Neurology. 2011 May 17:76(20):1758-65.
- Dubinsky RM, Kabbani H, El-Chami, Boutwell C, Ali H; Quality Standards Subcommittee of the American Academy of Neurology. Practice parameter: treatment of postherpetic neuralgia: an evidence-based report of the Quality Standards Subcommittee of the American Academy of Neurology. Neurology. 2004;63:959.
- 75. Carville SF, Arendt-Nielsen S, Bliddal H, Blotman F, Branco JC, Buskila D, et al. EULAR evidence-based recommendations for
- the management of fibromyalgia syndrome. Ann Rheum Dis. 2008;67:536-41.

  76. U.S. Approves Eisai's AMPA Receptor Antagonist Fycompa® (perampanel) as Adjunctive Treatment for Partial Onset Seizures in Patients with Epilepsy Age 12 and Older [press release on the Internet]. Tokyo: Eisai Co., Ltd.; 2012 Oct 23 [cited 2014 Jun]. Available from: http://www.eisai.com/news/news201274.html.





# Therapeutic Class Overview Androgens (testosterone)

# **Therapeutic Class**

Overview/Summary: The topical testosterone products listed in Table 1 are approved by the Food and Drug Administration for testosterone replacement therapy in males with primary hypogonadism (congenital or acquired) or hypogonadotropic hypogonadism (congenital or acquired) with testosterone pellets also having an indication to stimulate puberty in carefully selected males with clearly delayed puberty. 1-10 There are few differences between the topical testosterone products with the exception of formulation and site of administration. Androderm® is the only testosterone product available as a transdermal patch. AndroGel<sup>®</sup>, Fortesta<sup>®</sup>, Natesto®, Testim<sup>®</sup>, and Vogelxo<sup>®</sup> are available in gel preparations, while Axiron® is formulated as a topical solution. These products are available as metered-dose pumps or single-use packets/tubes. Natesto<sup>®</sup> is the only nasal gel available in the form of a metered dose pump. Striant<sup>®</sup> is a mucoadhesive buccal tablet system that is placed on the gum for 12 hours and applied twice a day, once in the morning and once in the evening. Testopel<sup>®</sup> is an implantable pellet that consists of crystalline testosterone. It is a cylindrically shaped pellet, 3.2mm (1/8 inch) in diameter and approximately 8-9mm in length. When implanted subcutaneously, the pellet(s) slowly release the hormone over three to six months for a long acting androgenic effect. Androderm<sup>®</sup> is applied at night, while the topical gels and solution are generally applied in the morning. <sup>1-10</sup> A higher incidence of skin pruritus is associated with the transdermal patch compared to the topical gels; however, the use of hydrocortisone cream, may reduce skin irritations that develop. The labeling of testosterone solution and gels, excluding testosterone nasal gel, include a Black Box Warning regarding the risk of virilization of female sexual partners that has been reported with male use of topical testosterone gels and solution.<sup>2-7</sup> The occlusive backing film on Androderm® prevents the partner from coming in contact with the active material in the system. and therefore the warning is not included on this product. 1 Currently, only AndroGel® has an A-rated generic formulation.

Hypogonadism refers to a defect of the reproductive system resulting in a lack of gonad function. Hypogonadism is classified based on the level of the defect within the reproductive axis. Primary hypogonadism results from a defect of the gonads and occurs when the serum testosterone concentration and/or sperm counts are below normal, and the serum luteinizing hormone (LH) and/or follicle-stimulating hormone (FSH) concentrations are above normal. Secondary hypogonadism, known as hypogonadotropic hypogonadism, results from defects in the hypothalamus or pituitary. This occurs when the serum testosterone concentration and/or sperm counts are below normal, and the serum LH and/or FSH concentrations are normal or reduced. Combined primary and secondary hypogonadism may occur and results in below-normal testosterone concentrations and variable LH and/or FSH concentrations, depending upon which clinical condition predominates. Male hypogonadism may manifest as testosterone deficiency with or without infertility. Clinical signs and symptoms depend primarily on the age at the onset of the condition. Postpubertal hypogonadism usually results in slowly evolving clinical manifestations that may include a progressive decrease in muscle mass, loss of libido, impotence, oligospermia or azoospermia, poor concentration, and an increase in the risk of osteoporosis and fractures.

Table 1. Current Medications Available in the Therapeutic Class 1-10

Generic (Trade Name)	Food and Drug Administration Approved Indications	Dosage Form/Strength	Generic Availability
Testosterone (Androderm <sup>®</sup> )	Hypogonadism in males, primary (congenital or acquired) and hypogonadotropic hypogonadism in males (congenital or acquired)	Androderm <sup>®</sup> : 2 mg/day patch 4 mg/day patch	-
Testosterone (AndroGel <sup>®*</sup> )	Hypogonadism in males, primary (congenital or acquired) and	AndroGel® 1%: Metered-dose pump:	а





Generic (Trade Name)	Food and Drug Administration Approved Indications	Dosage Form/Strength	Generic Availability
	hypogonadotropic hypogonadism in males (congenital or acquired)	12.5 mg testosterone/actuation Unit-dose packet: 50 mg testosterone/packet  AndroGel® 1.62%: Metered-dose pump: 20.25 mg/actuation	
		Unit-dose packet: 20.25 mg/packet	
Testosterone (Axiron®)	Hypogonadism in males, primary (congenital or acquired) and hypogonadotropic hypogonadism in males (congenital or acquired)	Axiron®: Metered-dose pump: 30 mg/actuation	-
Testosterone (Fortesta®)	Hypogonadism in males, primary (congenital or acquired) and hypogonadotropic hypogonadism in males (congenital or acquired)	Fortesta <sup>®</sup> : Metered-dose pump: 10 mg/actuation	-
Testosterone (Natesto <sup>®</sup> )	Hypogonadism in males, primary (congenital or acquired) and hypogonadotropic hypogonadism in males (congenital or acquired)	Natesto®: Intranasal gel metered-dose pump: 5.5 mg/actuation	-
Testosterone (Striant <sup>®</sup> )	Hypogonadism in males, primary (congenital or acquired) and hypogonadotropic hypogonadism in males (congenital or acquired)	Striant®: Buccal mucoadhesive system: 30 mg	-
Testosterone (Testim <sup>®</sup> )	Hypogonadism in males, primary (congenital or acquired) and hypogonadotropic hypogonadism in males (congenital or acquired)	Testim <sup>®</sup> 1%: Unit-dose tubes: 50 mg/tube)	-
Testosterone (Testopel <sup>®</sup> )	Hypogonadism in males, primary (congenital or acquired) and hypogonadotropic hypogonadism in males (congenital or acquired); stimulate puberty in carefully selected males with clearly delayed puberty	Testopel <sup>®</sup> : Implantable pellet: 30 mg	-
Testosterone (Vogelxo <sup>®</sup> )	Hypogonadism in males, primary (congenital or acquired) and hypogonadotropic hypogonadism in males (congenital or acquired)	Vogelxo®: Metered-dose pump: 12.5 mg/actuation Unit-dose packet: 50 mg/packet	-
	lable in at least one decade form or strength	Unit-dose tube: 50 mg/tube	

<sup>\*</sup>A-rated generic available in at least one dosage form or strength





### **Evidence-based Medicine**

- Topical and miscellaneous testosterone products have been evaluated in several clinical trials.
- The efficacy of testosterone nasal gel was evaluated in an unpublished, 90-day, open-label, multicenter study of 306 hypogonadal men 18 years of age and older. Individuals were instructed to self-administer one spray of testosterone intranasally either two or three times daily. The primary endpoint assessed was the percentage of individuals with an average serum total testosterone concentration within the range of 300 to 1,050 ng/dL on Day 90. Of the 306 men in the study, results were only available for 73 hypogonadal men who had received the nasal gel three times daily. On Day 90, 90% of these individuals had an average concentration within the established normal range, 10% were below normal and no individuals were found to be above the desired range.
- The safety and efficacy of Striant® (testosterone buccal tablet) was evaluated in a 12 week, open-label, multicenter, phase III clinical trial involving 98 hypogonadal men. At the conclusion of the trial, 86.6% of patients with sufficient data for full analysis had mean serum testosterone concentration values within the physiologic range. The mean (± standard deviation) serum testosterone concentration at the end of the study was 520 (±205) ng/dL compared with a mean of 149 (±99) ng/dL at baseline.9
- The clinical trials evaluating the safety and effectiveness that were used to obtain FDA approval of testosterone pellets are not available. However, a literature search identified a phase IV clinical trial by Kaminetsky et al. Mean testosterone significantly increased and luteinizing hormone (LH) levels significantly decreased from pre-implantation values at week one, week four and week 12 visits, and had returned to pre-implantation levels by week 24 (P<0.001 for mean testosterone and LH levels at week one, week four and week 12 visits; P=0.58 and P=0.87 for mean testosterone and LH at week 24 respectively). Prostate-specific antigen levels remained unchanged for the duration of the study. <sup>19</sup>
- Several clinical studies have shown that the transdermal patch and gels all restore serum testosterone
  concentrations to within normal limits and maintain sexual characteristics, sexual behavior, mood, and
  muscle development, and improve bone mineral density in hypogonadal men. The results of these
  head-to-head trials favored the use of the gel over the patch.<sup>20-23</sup>
- In an open-label study, Axiron<sup>®</sup> topical solution applied to the axilla provided a serum testosterone level in the normal range for 84.1% of patients after 120 days of treatment.<sup>17</sup> Results from a second openlabel study reported that 76.2% of men achieved a mean serum testosterone level within the normal physiologic range following 35 days of treatment with Fortesta<sup>®</sup>.<sup>27</sup>
- In an open label extension study Kaufman et al evaluated efficacy of testosterone 1.62% gel up to one year of therapy.<sup>30</sup> Results from the study show that testosterone 1.62% is effective in replacement therapy with 78% (95% CI, 70.0% to 84.6%) and 87.0% (95% CI, 66.4% to 97.2%) of the different dosing regimens reaching therapeutic levels of testosterone.
- Blick et al evaluated the use of testosterone replacement therapy in human immunodeficiency virus infection/acquired immune deficiency syndrome (HIV/AIDS). In this prospective cohort study the effects of replacement therapy with testosterone 1% (Testim®) were evaluated in HIV/AIDS patients. During the twelve month study, but non-HIV/AIDS patients and HIV/AIDS cohorts had significant increases in total testosterone and free testosterone to within normal limits along with increased sexual function and improved and decreased antidepressant use. Body composition profiles improved significantly in men without HIV/AIDS (P≤0.05) and remained stable in men with HIV/AIDS during the twelve months of follow-up. <sup>31</sup>
- A meta-analysis of 16 studies evaluating testosterone supplementation for the diagnosis or erectile dysfunction was conducted by Jain et al. The overall response rate was 57% ± 2.3% (203 of 356 cases). Among the studies with stratified results, 75 of 117 (64% ± 4%) men with a primary etiology responded and 53 of 120 (44% ± 2.9%) men with a secondary etiology responded, which was determined to be statistically significant (P<0.001). 32</p>





# **Key Points within the Medication Class**

- According to Current Clinical Guidelines<sup>13-16</sup>:
  - Intramuscular and topical testosterone preparations are generally recommended for the management of hypogonadism in adult male patients.
  - The oral alkylated androgens are not recommended due to poor androgen effects, adverse lipid changes, and hepatic side effects, but may be considered when other agents are not suitable.
  - The selection of testosterone replacement therapy should be a joint decision between the
    patient and physician and should be made after consideration of patient preferences, the
    pharmacokinetic profiles of the respective agents, treatment burden and cost.
  - The short-acting preparations may be preferred over long-acting depot preparations when initiating treatment in patients with late-onset hypogonadism due to the potential development of an adverse event that may require rapid discontinuation of testosterone replacement therapy. Treatment guidelines do not recommend one topical preparation over another.

#### References

- 1. Androderm® [package insert]. Parsippany (NJ): Actavis Pharma, Inc.; 2012 Jun.
- 2. AndroGel® 1.62% [package insert]. North Chicago (IL): AbbVie, Inc.; 2014 Nov.
- 3. AndroGel® 1% [package insert]. North Chicago (IL): AbbVie, Inc.; 2014 Nov.
- 4. Testim® [package insert]. Chesterbrook (PA): Auxilium Pharmaceuticals, Inc.; 2014 Jun.
- 5. Axiron® [package insert]. Indianapolis (IN): Éli Lilly & Company; 2014 Jun.
- 6. Fortesta® [package insert]. Cahadds Ford (PA): Endo Pharmaceuticals, Inc.; 2014 Jun.
- 7. Vogelxo® [package insert]. Maple Grove (MN): Upsher-Smith Laboratories, Inc.; 2014 Jun.
- 8. Natesto® [package insert]. Malvern (PA): Endo Pharmaceuticals, Inc.; 2015 May.
- 9. Striant® [package insert]. Chesterbrook (PA): Actient Pharmaceuticals LLC; 2014 June.
- 10. Testopel® [package insert]. Chesterbrook (PA): Auxilium Pharmaceuticals, Inc; 2014 Oct.
- 11. Micromedex® Healthcare Series [database on the Internet]. Greenwood Village (CO): Thomson Micromedex; 2015 [cited 2015 Jan 05]. Available from: http://www.thomsonhc.com/.
- 12. Snyder PJ. Testosterone treatment of male hypogonadism. In: Martin KA (Ed). UpToDate [database on the Internet]. Waltham (MA): UpToDate; 2014 [cited 2015 Jan 05]. Available from: http://www.utdol.com/online/index.do.
- Snyder PJ. Clinical features and diagnosis of male hypogonadism. In: Martin KA (Ed). UpToDate [database on the Internet].
   Waltham (MA): UpToDate; 2014 [cited 2015 Jan 05]. Available from: http://www.utdol.com/online/index.do.
- 14. Petak SM, Nankin HR, Spark RF, Swerdloff RS, Rodriguez-Rigau, LJ; American Association of Clinical Endocrinologists. Medical Guidelines for Clinical Practice for the Evaluation and Treatment of Hypogonadism in Adult Male Patients. Endocrine Practice. 2002 Dec;8(6):439-56. Available from: https://www.aace.com/sites/default/files/hypogonadism.pdf
- Bhasin S, Cunningham GR, Hayes FJ, Matsumoto AM, Snyder PJ, Swerdloff RS et al. The Endocrine Society. Testosterone Therapy in Adult Men with Androgen Deficiency Syndromes: An Endocrine Society Clinical Practice Guideline. J Clin Endocrinol Metab. 2010;95(6):2536-59. Available from: http://www.endo-society.org/guidelines/final/upload/FINAL-Androgens-in-Men-Standalone.pdf
- 16. Wang C, Nieschlag E, Swerdloff RS, et al. ISA, ISSAM, EAU, EAA and ASA recommendations: investigation, treatment and monitoring of late-onset hypogonadism in males. The Aging Male. 2009;12(1):5-12.
- 17. Qaseem A, Snow V, Denberg TD, Casey DE Jr., Forclea MA, Owens DK et al. Hormonal Testing and Pharmacologic Treatment of Erectile Dysfunction: A Clinical Practice Guideline From the American College of Physicians. Ann Intern Med. 2009;15(9):1-12.
- 18. Hormones and synthetic substitutes 68:00, Androgens 68:08. In: McEvoy GK, editor; American Hospital Formulary Service. AHFS drug information 2012 [monograph on the Internet]. Bethesda (MD): American Society of Health-System Pharmacists; 2012 [cited 2012 May 25]. Available from: http://online.statref.com.
- 19. Kaminetsky JC, Moclair B, Hemani M, Sand M. A phase IV prospective evaluation of the safety and efficacy of extended release testosterone pellets for the treatment of male hypogonadism. J Sex Med. 2011 Apr;8(4):1186-96. doi: 10.1111/j.1743-6109.2010.02196.x. Epub 2011 Jan 26.
- 20. McNicholas TA, Dean JD, Mulder H, Carnegie C, Jones NA. A novel testosterone gel formulation normalizes androgen levels in Hypogonadal men, with improvements in body composition and sexual function. BJU International. 2003;91:69-74.
- 21. Steidle C, Schwartz S, Jacoby K, Sebree T, Smith T, Bachand et al. AA2500 Testosterone Gel Normalizes Androgen Levels in Aging Males with Improvements in Body Composition and Sexual Function. J Clin Endocrinol Metab. 2003;88:2673-81.
- 22. Swerdloff RS, Wang C, Cunningham G, Dobs A, Iranmanesh A, Matsumoto AM et al. Long-term Pharmacokinetics of Transdermal Testosterone Gel in Hypogonadal Men. J Clin Endocrinol Metab. 2000;85:4500-10.
- 23. Wang C, Swerdloff RS, Iranmanesh A, Dobs A, Snyder PJ, Cunningham G et al. Transdermal Testosterone Gel Improves Sexual Function, Mood, Muscle Strength, and Body Composition Parameters in Hypogonadal Men. J Clin Endocrinol Metab. 2000;85:2839-53.
- 24. Wang C, Cunningham G, Dobs A, Iranmanesh A, Matsumoto AM, Snyder PJ et al. Long-term Testosterone Gel (AndroGel) Treatment Maintains Beneficial Effects on Sexual Function and Mood, Lean and Fat Mass, and Bone Mineral Density in Hypogonadal Men. J Clin Endocrinol Metab. 2004;89:2085-98.





- 25. Grober ED, Khera M, Soni SD, Espinoza MG, Lipshultz LI. Efficacy of changing testosterone gel preparations (AndroGel or Testim) among suboptimally responsive hypogonadal men. Int J Impot Res. 2008 Mar-Apr;20(2):213-7.
- 26. Korbonits M, Ślawik M, Cullen D, Ross RJ, Stalla G, Schneider H, et al. A comparison of a novel testosterone bioadhesive buccal system, Striant, with a testosterone adhesive patch in hypogonadal males. J of Clin Endo & Metab. 2004;89(5):2039-43.
- 27. Wang C, Ilani N, Arvert S, McLachlan RI, Soulis T, Watkinson A. Efficacy and safety of the 2% formulation of testosterone topical solution applied to the axillae in androgen-deficient men. Clin Endocrinol (Oxf). 2011 Dec;75(6):836-43.
- 28. Dobs AS, McGettigan J, Norwood P, Howell J, Waldie E, Chen Y. A novel testosterone 2% gel for the treatment of hypogonadal males. J Androl. 2012 Jul-Aug;33(4):601-7.
- 29. Kaufman JM, Miller MG, Fitzpatrick S, McWhirter C, Brennan JJ. One-Year Efficacy and Safety Study of a 1.62% Testosterone Gel in Hypogonadal Men: Results of a 182-Day Open-Label Extension of a 6-Month Double-Blind Study. J Sex Med. 2012 Apr;9(4):1149-61.
- 30. Miner MM, Bhattacharya RK, Blick G, Kushner H, Khera M. 12-month observation of testosterone replacement effectiveness in a general population of men. Postgrad Med. 2013 Mar;125(2):8-18.
- 31. Blick G, Khera M, Bhattacharya RK, Kushner H, Miner MM. Testosterone replacement therapy in men with hypogonadism and HIV/AIDS: resuts from the TRiUS registry. Postgrad Med. 2013 Mar; 125(2):19-29.
- 32. Jain P, Rademaker AW, McVary KT. Testosterone supplementation for erectile dysfunction: Results of a meta-analysis. The Journal of Urology. 2000;164:371-5.





# Therapeutic Class Overview Immunomodulators

## **Therapeutic Class**

Overview/Summary: This review will focus on oral and injectable immunomodulators. These agents are used for a variety of inflammatory and immunologic conditions which include: rheumatoid arthritis, psoriatic arthritis, plaque psoriasis, juvenile/systemic idiopathic arthritis, ankylosing spondylitis, Crohn's disease, ulcerative colitis and several cryopyrin-associated periodic syndromes. Specific Food and Drug Administration (FDA)-approved indications for each agent are summarized in Table 1. These agents achieve their therapeutic effect via several different mechanisms of action. The majority of oral and injectable immunomodulators inhibit the effect of proinflammatory cytokines, specifically interleukins or tumor necrosis factor (TNF)-α. Interleukin (IL) inhibitors include anakinra (Kineret<sup>®</sup>), canakinumab (Ilaris<sup>®</sup>), rilonacept (Arcalyst<sup>®</sup>), secukinumab (Cosentyx<sup>®</sup>), tocilizumab (Actemra<sup>®</sup>), and ustekinumab (Stelara<sup>®</sup>) while the TNF-α inhibitors are adalimumab (Humira<sup>®</sup>), certolizumab pegol (Cimzia<sup>®</sup>), etanercept (Enbrel<sup>®</sup>), golimumab (Simponi<sup>®</sup>, Simponi ARIA<sup>®</sup>), and infliximab (Remicade<sup>®</sup>). Abatacept (Orencia<sup>®</sup>) is a T-cell activation inhibitor, tofacitinib (Xeljanz<sup>®</sup>) is a Janus kinase inhibitor, and vedolizumab (Entyvio<sup>®</sup>) is an α4-β7 integrin receptor antagonist. 1-17

Generally, current consensus guidelines support the use of the TNF-blockers with respect to their FDA-approved indications and no one agent is preferred over another. As more recent guidelines are published, the recommendations for use TNF-blockers earlier in therapy is becoming a more common occurance. Given the paucity of clinical experience and long-term safety data, the 2013 European League against Rheumatism guidelines recommend that tofacitinib should primarily be used when biological treatment has failed. Because the immunomodulators are biologic agents made from living organisms and are extremely difficult to duplicate, congress has struggled to create regulations to approve generic versions of these agents. Currently, none of the agents in this class are available generically; however, the recently upheld Patient Protection and Affordable Care provides a legal framework for regulatory approval of biosimilar drugs.

Table 1. Current Medications Available in the Therapeutic Class 1-17

Generic (Trade Name)	Food and Drug Administration Approved Indications	Dosage Form/Strength	Generic Availability
Abatacept (Orencia®)	Rheumatoid arthritis (adults only); polyarticular juvenile idiopathic arthritis (age ≥six years)	Prefilled syringe: 125 mg/mL Single use vial: 250 mg	-
Adalimumab (Humira <sup>®</sup> )	Rheumatoid arthritis (adults only); polyarticular juvenile idiopathic arthritis (age ≥four years); psoriatic arthritis (adults only); ankylosing spondylitis (adults only); Crohn's disease (adults only); ulcerative colitis (adults only); plaque psoriasis (adults only)	Prefilled pen: 40 mg/0.8 mL Prefilled syringe: 20 mg/0.4 mL 40 mg/0.8 mL Single use vial: 40 mg/0.8 mL	-
Anakinra (Kineret <sup>®</sup> )	rheumatoid arthritis (adults); cryopyrin-associated periodic syndromes – neonatal-onset multisystem inflammatory disease (no age restriction)	Prefilled syringe: 100 mg/0.67 mL	-
Canakinumab (Ilaris <sup>®</sup> )	Cryopyrin-associated periodic syndromes – familial cold autoinflammatory syndrome or Muckle-Wells	Vial: 180 mg (150	-





Generic (Trade Name)	Food and Drug Administration Approved Indications	Dosage Form/Strength	Generic Availability
,	syndrome; juvenile idiopathic arthritis	mg/mL)	,
Certolizumab (Cimzia <sup>®</sup> )	Crohn's disease (adults only); rheumatoid arthritis (adults only); psoriatic arthritis (adults only); ankylosing spondylitis (adults only)	Prefilled syringe: 200 mg/mL	-
		Vial (powder for injection): 200 mg	
Etanercept (Enbrel®)	rheumatoid arthritis (adults only); polyarticular juvenile idiopathic arthritis (age ≥2 years); psoriatic arthritis (adults only); ankylosing spondylitis (adults only); severe plaque psoriasis (adults only)	Prefilled "SureClick" autoinjector: 50 mg/mL	
		Prefilled syringes: 25 mg/0.5 mL 50 mg/mL	-
		Vial (powder for injection): 25 mg	
Golimumab (Simponi <sup>®</sup> , Simponi Aria <sup>®</sup> )	rheumatoid arthritis (Simponi® and Simponi Aria® [adults only]); psoriatic arthritis (Simponi® [adults only]); ankylosing spondylitis (Simponi® [adults only]); ulcerative colitis (Simponi® [adults only])	Prefilled "SmartJect" autoinjector: 50 mg/0.5 mL, 100 mg/mL	
		Prefilled syringe: 50 mg/0.5 mL 100 mg/mL	-
		Single use vial*: 50 mg/4 mL	
Infliximab (Remicade <sup>®</sup> )	Crohn's disease (age ≥6 years); ulcerative colitis (age ≥6 years); rheumatoid arthritis (adults only); ankylosing spondylitis (adults only); psoriatic arthritis (adults only), plaque psoriasis (adults only)	Single use vial: 100 mg	-
Rilonacept (Arcalyst®)	Cryopyrin-associated periodic syndromes – familial cold autoinflammatory syndrome or Muckle-Wells syndrome (age ≥12 years); juvenile idiopathic arthritis (age ≥12 years)	Vial: 220 mg (80 mg/mL)	-
Secukinumab (Cosentyx®)	Plaque Psoriasis (adults only)	Prefilled pen, syringe: 150 mg/mL	-
		Vial: 150 mg/mL	
Tocilizumab (Actemra <sup>®</sup> )	Polyarticular juvenile idiopathic arthritis (age ≥ 2 years); systemic juvenile idiopathic arthritis (age ≥ 2 years); rheumatoid arthritis (adults only);	Prefilled syringe: 162 mg/0.9 mL	-





Generic (Trade Name)	Food and Drug Administration Approved Indications	Dosage Form/Strength	Generic Availability
		Single use vial: 80 mg/4 mL 200 mg/10 mL 400 mg/20 mL	
Tofacitinib (Xeljanz <sup>®</sup> )	Rheumatoid arthritis (adults only)	Tablet: 5 mg	-
Ustekinumab (Stelara <sup>®</sup> )	Plaque psoriasis (adults only); psoriatic arthritis (adults only)	Prefilled syringe: 45 mg/0.5 mL 90 mg/mL Single use vial: 45 mg/0.5 mL 90 mg/mL	ı
Vedolizumab (Entyvio <sup>®</sup> )	Crohn's disease (adults only); ulcerative colitis (adults only)	Single use vial: 300 mg/20 mL	-

<sup>\*</sup>Only indicated for use in patients with rheumatoid arthritis.

# **Evidence-based Medicine**

- The immunomodulators have been shown to be effective for their respective Food and Drug Administration (FDA)-approved indications, particularly in conditions where patients were unresponsive or refractory to traditional disease modifying antirheumatic drugs (DMARDs). Most research with these agents and FDA-approved indications (with the exception of ustekinumab) are for rheumatoid arthritis. In these trials, the immunomodulator were compared directly to placebo or traditional DMARD medications, either as monotherapy or in combination with a traditional DMARD. Consistently, immunomodulators have shown greater improvement in symptoms over the comparator. 41-137
- The safety and efficacy of canakinumab in the treatment of systemic juvenile idiopathic arthritis was confirmed in two parallel clinical trials. At day 15 of the first trial, a total of 36 patients in the canakinumab group (84%), as compared with four in the placebo group (10%), had an adapted ACR30 response, which was sustained at day 29 (P<0.001). The second study concluded that There was a 64% relative reduction in the risk of flare for patients in the canakinumab group as compared to those in the placebo group (hazard ratio of 0.36; 95% CI: 0.17 to 0.75).<sup>69</sup>
- The safety and efficacy of secukinumab was evaluated in four multicenter, randomized, double-blind, placebo-controlled trials. The proportion of patients who achieved PASI 75 was statistically significantly greater in the secukinumab 300 mg group (81.6%, 77.1%, 75.9% and 86.7%) and secukinumab 150 mg group (71.6%, 67.0%, 69.5%, and 71.7%) compared with placebo (4.5%, 4.9%, 0%, 3.3%; P<0.001 for all secukinumab comparisons compared to placebo). In one of the trials, secukinumab 300 mg and 150 mg groups were compared to etanercept. Both secukinumab groups (77.1% and 67.0%) had a higher proportion of patients that achieved PASI 75 compared with etanercept (44%; P<0.001 for both secukinumab comparisons). Results were similar when IGA mod 2011 scores were compared.<sup>5,76-78</sup>
- To date, the majority of trials conducted have been placebo-controlled, with very few trials directly comparing two immunomodulators head-to-head for any of the FDA-approved indications. Those that have been conducted, most have shown comparable results. In one trial in rheumatoid arthritis patients who were either intolerant or were not candidates for methotrexate treatment, significantly greater improvements were observed in patients treated with tocilizumab compared to adalimumab. In another trial in rheumatoid arthritis patients with inadequate response to methotrexate, similar responses were observed in patients treated with abatacept and adalimumab. The inclusion of adalimumab arm in one phase 3 trial of tofacitinib allowed establishing relative safety and efficacy of tofacitinib; however, formal noninferiority comparison was not performed. The few direct head-to-head trials available prevent clearly determining superiority of one agent over another.





Recently anakinra was FDA-approved for neonatal-onset multisystem inflammatory disease, the only agent FDA-approved for this indication. The approval was based on the results of a single trial demonstrating sustained improvements in affected patients over 60 months. 1

# **Key Points within the Medication Class**

- According to Current Clinical Guidelines: 18-35
  - Support the use of the immunomodulators with respect to their Food and Drug Administration (FDA)-approved indications.
  - As more recent guidelines are published, the recommendations for use tumor necrosis factor-blockers earlier in therapy is becoming a more common occurance. <sup>26,27,30</sup> The adverse event profiles are similar across the class; however, routes of administration and dosing frequency may vary. In general, no one agent is preferred over another; however, given the paucity of clinical experience and long-term safety data, the use of tofacitinib for rheumatoid arthritis is recommended primarily after biological treatment has failed. 18
- Other Key Facts:
  - None of the immunomodulators included in this review are available generically.
  - Dosing frequency and route of administration vary between products.
    - Tofacitinib is formulated as an oral tablet dosed twice daily.
    - Abatacept, golimumab (Simponi ARIA®), infliximab, tocilizumab (vial), and vedolizumab
      - Each is infused over 30 minutes, with the exception of infliximab which is infused over two hours.
    - Anakinra is administered subcutaneously, but requires more frequent (daily) administration.
  - Intravenous formulation of golimumab and subcutaneous formulation of tocilizumab are only indicated in the treatment of rheumatoid arthritis.
  - Anakinra is the only FDA-approved agent for neonatal-onset multisystem inflammatory disease. Canakinumab and rilonacept are the only FDA-approved agents for the treatment of familial cold autoinflammatory syndrome and Muckle-Wells syndrome.

#### References

- Kineret® [package insert]. Stockholm (Sweden): Swedish Orphan Biovitrum AB; 2013 Nov.
- Ilaris® [package insert]. East Hanover (NJ): Novartis Pharmaceuticals Corp.; 2014 Oct.
- Arcalyst® [package insert]. Tarrytown (NY): Regeneron Pharmaceuticals, Inc.; 2014 Sep.
- Actemra® [package insert]. South San Francisco (CA): Genetech, Inc.; 2013 Oct. Cosentyx® [package insert]. East Hanover (NJ): Novartis Pharmaceuticals Corp.; 2015 Jan.
- Stelara® [package insert]. Horsham (PA): Janssen Biotech, Inc.; 2014 March.

- Humira® [package insert]. North Chicago (IL): Abbvie Inc; 2014 May.
  Simponi® [package insert]. Horsham (PA): Janssen Biotech, Inc.; 2013 Nov.
  Simponi Aria® [package insert]. Horsham (PA): Janssen Biotech, Inc.; 2014 Feb.
- Remicade® [package insert]. Horsham (PA): Janssen Biotech, Inc; 2013 Nov.
- 11. Cimzia® [package insert]. Smyrna (GA): UCB, Inc.; 2013 Oct.
  12. Enbrel® [package insert]. Thousand Oaks (CA): Immunex Corporation; 2013 Nov.
  13. Orencia® [package insert]. Princeton (NJ): Bristol-Myers Squibb; 2013 Dec.
- 14. Xeljanz® [package insert]. New York (NY): Pfizer, Inc.; 2014 May.
- 15. Entyvio® [package insert]. Deerfield (IL): Takeda Pharmaceuticals America, Inc.; 2014 May.
- Clinical Pharmacology [database online]. Tampa, FL: Gold Standard, Inc.; 2015 [cited 2015 Jul 29]. Available from: http://www.clinicalpharmacology.com.
- 17. Grosser T, Smyth E, FitzGerald GA. Chapter 34. Anti-inflammatory, Antipyretic, and Analgesic Agents; Pharmacotherapy of Gout. In: Brunton LL, Chabner BA, Knollmann BC. eds. Goodman & Gilman's The Pharmacological Basis of Therapeutics, 12e. New York, NY: McGraw-Hill; 2011 [cited 2015 Jul 29]. Available from: http://accessmedicine.mhmedical.com/content.aspx?bookid=374&Sectionid=41266242.
- 18. Braun J, van den Berg R, Baraliakos X, Boehm H, Burgos-Vargas R, Collantes-Estevez E, et al. 2010 update of the ASAS/EULAR recommendations for the management of ankylosing spondylitis. Ann Rheum Dis. 2011 Jun;70(6):896-904.
- 19. van der Heijde D, Sieper J, Maksymowych WP, Dougados M, Burgos-Vargas R, Landewé R, et al. Assessment of SpondyloArthritis international Society. 2010 Update of the international ASAS recommendations for the use of anti-TNF agents in patients with axial spondyloarthritis. Ann Rheum Dis. 2011 Jun;70(6):905-8.





- National Institute for Health and Clinical Excellence (NICE). Adalimumab, etanercept and infliximab for ankylosing spondylitis. London (UK): National Institute for Health and Clinical Excellence (NICE); 2008 May. 47 p. (Technology appraisal guidance; no. 143)
- 21. National Institute for Health and Clinical Excellence (NICE). Golimumab for the treatment of ankylosing spondylitis. London (UK): National Institute for Health and Clinical Excellence (NICE); 2011 Aug. Available at: http://www.nice.org.uk/guidance/TA233
- 22. Lichtenstein GR, Hanauer SB, Sandborn WJ; Practice Parameters Committee of the American College of Gastroenterology. Management of Crohn's disease in adults. Am J Gastroenterol. 2009;104:465-83.
- National Institute for Health and Clinical Excellence (NICE). Crohn's disease Management in adults, children and young people. London (UK): National Institute for Health and Clinical Excellence (NICE); 2012 Oct. Available at: http://www.nice.org.uk/guidance/TA225.
- 24. Beukelman T, Patkar NM, Saag KG, Tolleson-Rinehart S, Cron RQ, DeWitt EM, et al. 2011 American College of Rheumatology recommendations for the treatment of juvenile idiopathic arthritis: initiation and safety monitoring of therapeutic agents for the treatment of arthritis and systemic features. Arthritis Care Res (Hoboken). 2011 Apr;63(4):465-82.
- 25. Ringold S, Weiss PF, Beukelman T, Dewitt EM, Ilowite NT, Kimura Y, et al. 2013 update of the 2011 American College of Rheumatology recommendations for the treatment of juvenile idiopathic arthritis: recommendations for the medical therapy of children with systemic juvenile idiopathic arthritis and tuberculosis screening among children receiving biologic medications.
- 26. Gossec L, Smolen JS, Gaujoux-Viala C, Ash Z, Marzo-Ortega H, van der Heijde D, et al. European League Against Rheumatism recommendations for the management of psoriatic arthritis with pharmacological therapies. Ann Rheum Dis. 2012 Jan;71(1):4-12.
- 27. Hsu S, Papp KA, Lebwohl MG, Bagel J, Blauvelt A, Duffin KC, et al. Consensus guidelines for the management of plaque psoriasis. Arch Dermatol. 2012 Jan:148(1):95-102.
- 28. Gottlieb A, Korman NJ, Gordon KB, Feldman SR, Lebwohl M, Koo JYM, et al. Guidelines of care for the management of psoriasis and psoriatic arthritis. Section 2. Psoriatic arthritis: Overview and guidelines of care for treatment with an emphasis on the biologics. J Am Acad Dermatol. 2008;58(5):851-64.
- 29. Menter A, Korman NJ, Elmets CA, Feldman SR, Gelfand JM, Gordon KB, et al. Guidelines of care for the management of psoriasis and psoriatic arthritis. Section 3. Guidelines of care for the management and treatment of psoriasis with topical therapies. J Am Acad Dermatol. 2009;60:643-59.
- 30. Menter A, Korman NJ, Elmets CA, Feldman SR, Gelfand JM, Gordon KB, et al. Guidelines of care for the management of psoriasis and psoriatic arthritis. Section 4. Guidelines of care for the management and treatment of psoriasis with traditional systemic agents. J Am Acad Dermatol. 2009 Sep;61(3):451-85.
- 31. Singh JA, Furst DE, Bharat A, Curtis JR, Kavanaugh AF, Kremer JM, et al. 2012 update of the 2008 American College of Rheumatology recommendations for the use of disease-modifying antirheumatic drugs and biologic agents in the treatment of rheumatoid arthritis. Arthritis Care Res (Hoboken). 2012 May;64(5):625-39.
- 32. National Institute for Health and Clinical Excellence (NICE). National Collaborating Centre for Chronic Conditions. Rheumatoid arthritis: national clinical guideline for management and treatment in adults. London: Royal College of Physicians, February 2009.
- National Institute for Health and Clinical Excellence (NICE). Adalimumab, etanercept, infliximab, rituximab and abatacept for the treatment of rheumatoid arthritis after the failure of a TNF inhibitor. August 2010 Available from http://guidance.nice.org.uk/CG79.
- 34. National Institute for Health and Clinical Excellence (NICE). Golimumab for the treatment of rheumatoid arthritis after the failure of previous disease-modifying anti-rheumatic drugs. London (UK): National Institute for Health and Clinical Excellence (NICE); 2011 Jun. Available at: http://www.nice.org.uk/guidance/TA225
- 35. Kornbluth A, Sachar DB; Practice Parameters Committee of the American College of Gastroenterology. Ulcerative colitis practice guidelines in adults: American College Of Gastroenterology, Practice Parameters Committee. Am J Gastroenterol. 2010 Mar;105(3):501-23.
- H.R. 5894-112th Congress: Patient Protection and Affordable Care Act Education and Outreach Campaign Repeal Act of 2012. (2012). In GovTrack.us (database of federal legislation). Retrieved September 4, 2012, from http://www.govtrack.us/congress/bills/112/hr5894.
- 37. Karampetsou MP, Liossis SN, Sfikakis PP. TNF-α antagonists beyond approved indications: stories of success and prospects for the future. QJM. 2010 Dec;103(12):917-28.
- 38. ClinicalTrials.gov [Internet]. Bethesda (MD): National Library of Medicine (US). 2000- [cited 2014 June 15]. Available from: http://clinicaltrials.gov.
- 39. Micromedex® Healthcare Series [intranet database]. Version 5.1. Greenwood Village, (CO): Thomson Healthcare[cited 2014 Jun 15]. Available from: http://www.thomsonhc.com/.
- Drug Facts and Comparisons [database on the Internet]. St. Louis: Wolters Kluwer Health, Inc.; 2014 [cited 2014 June 15].
   Available from: http://online.factsandcomparisons.com.
- 41. van der Heijde D, Kivitz A, Schiff MH, Sieper J, Dijkmans BAC, Braun J, et al. Efficacy and safety of adalimumab in patients with ankylosing spondylitis. Arthritis Rheum. 2006;54(7):2136-46.
- 42. Landewé R, Braun J, Deodhar A, Dougados M, Maksymowych WP, Mease PJ, et al. Efficacy of certolizumab pegol on signs and symptoms of axial spondyloarthritis including ankylosing spondylitis: 24-week results of a double-blind randomised placebo-controlled Phase 3 study. Ann Rheum Dis. 2013 Nov 14.
- 43. Gorman JD, Sack KE, Ďavis JC. Treatment of ankylosing spondylitis by inhibition of tumor necrosis factor α. N Engl J Med. 2002;346(18):1349-56.
- 44. Calin A, Dijkmans BAC, Emery P, Hakala M, Kalden J, Leirisalo-Repo M, et al. Outcomes of a multicentre randomized clinical trial of etanercept to treat ankylosing spondylitis. Ann Rheum Dis. 2004; 63:1594-600.
- Davis JC, van der Heijde DM, Braun J, Dougados M, Clegg DO, Kivitz AJ, et al. Efficacy and safety of up to 192 weeks of etanercept therapy in patients with ankylosing spondylitis. Ann Rheum Dis. 2008;67:346-52.
   Braun J, van der Horst-Bruinsma IE, Huang F, Burgos-Vargas R, Vlahos B, Koenig AS, et al. Clinical efficacy and safety of
- Braun J, van der Horst-Bruinsma IE, Huang F, Burgos-Vargas R, Vlahos B, Koenig AS, et al. Clinical efficacy and safety of etanercept vs sulfasalazine in patients with ankylosing spondylitis: a randomized, double-blind trial. Arthritis Rheum. 2011 Jun;63(6):1543-51.





- 47. Inman RD, Davis JC Jr, van der Heijde D, Diekman L, Sieper J, Kim SI, et al. Efficacy and safety of golimumab in patients with ankylosing spondylitis: results of a randomized, double-blind, placebo-controlled, phase III trial. Arthritis Rheum. 2008 Nov;58(11):3402-12.
- 48. Braun J, Brandt J, Listing J, Zink A, Alten R, Golder W, et al. Treatment of active ankylosing spondylitis with infliximab: a randomized controlled multicentre trial. Lancet. 2002 Apr 6;359(9313):1187-93.
- 49. van der Heijde D, Dijkmans B, Geusens P, Sieper J, DeWoody K, Williamson P, Braun J; Ankylosing Spondylitis Study for the Evaluation of Recombinant Infliximab Therapy Study Group. Efficacy and safety of infliximab in patients with ankylosing spondylitis: results of a randomized, placebo-controlled trial (ASSERT). Arthritis Rheum. 2005 Feb;52(2):582-91.
- 50. Machado MA, Barbosa MM, Almeida AM, de Araújo VE, Kakehasi AM, Andrade EI, et al. Treatment of ankylosing spondylitis with TNF blockers: a meta-analysis. Rheumatol Int. 2013 Sep;33(9):2199-213.
- 51. Ma C, Panaccione R, Heitman SJ, Devlin SM, Ghosh S, Kaplan GG. Systematic review: the short-term and long-term efficacy of adalimumab following discontinuation of infliximab. Aliment Pharmacol Ther. 2009;30:977-86.
- 52. Löfberg R, Louis EV, Reinisch W, Robinson AM, Kron M, Camez A, Pollack PF. Adalimumab produces clinical remission and reduces extraintestinal manifestations in Crohn's disease: results from CARE. Inflamm Bowel Dis. 2012 Jan;18(1):1-9.
- 53. Watanabe M, Hibi T, Lomax KG, Paulson SK, Chao J, Alam MS, et al. Adalimumab for the induction and maintenance of clinical remission in Japanese patients with Crohn's disease. J Crohn's Colitis. 2012 Mar;6(2):160-73.
- 54. Shao L-M, Chen M-Y, Chen Q-Y, Cai J-T. Meta-analysis: the efficacy and safety of certolizumab pegol in Crohn's disease. Aliment Pharmacol Ther. 2009;29(6):605-14.
- 55. Targan SR, Hanauer SB, van Deventer SJ, Mayer L, Present DH, Braakman T, et al. A short-term study of chimeric monoclonal antibody cA2 to tumor necrosis factor alpha for Crohn's disease. Crohn's Disease cA2 Study Group. N Engl J Med. 1997 Oct 9;337(15):1029-35.
- 56. Present DH, Rutgeerts P, Targan S, Hanauer SB, Mayer L, van Hogezand RA, et al. Infliximab for the treatment of fistulas in patients with Crohn's disease. N Engl J Med. 1999 May 6;340(18):1398-405.
- 57. Hyams J, Crandall W, Kugathasan Š, Griffiths A, Olson A, Johanns J, et al; REACH Study Group. Induction and maintenance infliximab therapy for the treatment of moderate-to-severe Crohn's disease in children. Gastroenterology. 2007 Mar;132(3):863-73;quiz 1165-6.
- 58. Van Assche G, Vermeire S, Ballet V, Gabriels F, Noman M, D'Haens G, et al. Switch to adalimumab in patients with Crohn's disease controlled by maintenance infliximab: prospective randomised SWITCH trial. Gut. 2012 Feb;61(2):229-34.
- 59. Behm BW, Bickston SJ. Tumor necrosis factor-alpha antibody for maintenance of remission in Crohn's disease. Cochrane Database Syst Rev. 2008 Jan 23;(1):CD006893.
- 60. Sandborn WJ, Feagan BG, Rutgeerts P, Hanauer S, Colombel JF, Sands BE, et al. Vedolizumab as induction and maintenance therapy for Crohn's disease. N Eng J Med. 2013;369:711-21..
- 61. Sands BE, Feagan BG, Rutgeerts P, Colombel JF, Sandborn WJ, Richmond Sy, et al. Effects of vedolizumab induction therapy for patients with Crohn's disease in whom tumor necrosis factor antagonist treatment had failed. Gastroenterology. 2014 May 21; [Epub ahead of print].
- 62. Ruperto N, Lovell DJ, Quartier P, Paz E, Rubio-Pérez N, Silva CA, et al; Pediatric Rheumatology International Trials Organization; Pediatric Rheumatology Collaborative Study Group. Abatacept in children with juvenile idiopathic arthritis: a randomized, double-blind, placebo-controlled withdrawal trial. Lancet. 2008 Aug 2;372(9636):383-91.
- 63. Lovell D, Ruperto N, Goodman S, Reiff A, Jung L, Jarosova K, et al. Adalimumab with or without methotrexate in juvenile rheumatoid arthritis. N Engl J Med. 359;8:810-20.
- 64. Lovell DJ, Giannini EH, Reiff A, Cawkwell GD, Silverman ED, Nocton JJ, et al. Etanercept in children with polyarticular juvenile rheumatoid arthritis. N Engl J Med. 2000;342:763-9.
- 65. Lovell DJ, Reiff A, Jones OY, Schneider R, Nocton J, Stein L, et al. Long-term safety and efficacy of etanercept in children with polyarticular-course juvenile rheumatoid arthritis. Arthritis Rheum. 2006;54:1987-94.
- 66. Horneff G, Schmeling H, Biedermann T, Foeldvari I, Ganser G, Girschick, et al. The German etanercept registry for treatment of juvenile idiopathic arthritis. Ann Rheum Dis. 2004 Dec; 63(12):1638-44.
- 67. De Benedetti, Brunner H, Ruperto N, Calvo I, Cuttica R, Schneider R, et al. Tocilizumab in patients with systemic juvenile idiopathic arthritis: efficacy data from the placebo-controlled 12-week part of the phase 3 TENDER trial [abstract]. Arthritis Rheum. 2010 Oct; 62(10 Suppl):596S. Abstract no. 1434.
- 68. Brunner H, Ruperto N, Zuber Z, Keane C, Harari O, Kenwright A, et al. Efficacy and safety of tocilizumab in patients with polyarticular juvenile idiopathic arthritis: data from a phase 3 trial [abstract]. Arthritis Rheum. 2012 Oct;64(10 Suppl):S682. Abstract no. 1597.
- 69. Ruperto N, Brunner HI, Quartier P, Constantin T, Wulffraat N, Horneff G, et al. Two randomized trials of canakinumab in systemic juvenile idiopathic arthritis. N Engl J Med. 2012 Dec 20;367(25):2396-406. doi: 10.1056/NEJMoa1205099.
- 70. Bagel J, Lynde C, Tyring S, Kricorian G, Shi Y, Klekotka P. Moderate to severe plaque psoriasis with scalp involvement: a randomized, double-blind, placebo-controlled study of etanercept. J Am Acad Dermatol. 2012 Jul;67(1):86-92.
- 71. Saurat JH, Stingl G, Dubertret L, Papp K, Langley RG, Ortonne JP, et al; CHAMPION Study Investigators. Efficacy and safety results from the randomized controlled comparative study of adalimumab vs methotrexate vs placebo in patients with psoriasis (CHAMPION). Br J Dermatol. 2008 Mar;158(3):558-66.
- 72. Leonardi C, Kimball A, Papp K, Yeilding N, Guzzo C, Wang Y, et al. Efficacy and safety of ustekinumab, a human interleukin-12/23 monoclonal antibody, in patients with psoriasis: 76-week results from a randomized, double-blind, placebo-controlled trial (PHOENIX 1). Lancet. 2008;371:1665-74.
- 73. Papp K, Langley R, Lebwohl M, Krueger G, Szapary P, Yeilding N, et al. Efficacy and safety of ustekinumab, a human interleukin-12/23 monoclonal antibody, in patients with psoriasis: 52-week results from a randomized, double-blind, placebo-controlled trial (PHOENIX 2). Lancet. 2008;371:1675-84.
- 74. Griffiths CE, Strober BE, van de Kerkhof P, Ho V, Fidelus-Gort R, Yeilding N, Guzzo C, Xia Y, Zhou B, Li S, Dooley LT, Goldstein NH, Menter A; ACCEPT Study Group. Comparison of ustekinumab and etanercept for moderate-to-severe psoriasis. N Engl J Med. 2010 Jan 14;362(2):118-28.





- 75. Schmitt J, Zhang Z, Wozel, G, Meurer M, Kirch W. Efficacy and tolerability of biologic and nonbiologic systemic treatments for moderate-to-severe psoriasis: meta-analysis of randomized controlled trials. Br J Derm. 2008;159:513-26.
- 76. Langley RG, Elewski BE, Lebwohl M, Reich K, Griffiths CE, Papp K, et al. Secukinumab in plaque psoriasis--results of two phase 3 trials. N Engl J Med. 2014 Jul 24;371(4):326-38. doi: 10.1056/NEJMoa1314258. Epub 2014 Jul 9.
- 77. Blauvelt A, Prinz JC, Gottlieb AB, Kingo K, Sofen H, Ruer-Mulard M, et al. Secukinumab administration by pre-filled syringe: efficacy, safety and usability results from a randomized controlled trial in psoriasis (FEATURE). Br J Dermatol. 2015 Feb;172(2):484-93. doi: 10.1111/bjd.13348. Epub 2014 Dec 11.
- 78. Paul C, Lacour JP, Tedremets L, Kreutzer K, Jazayeri S, Adams S, et al. Efficacy, safety and usability of secukinumab administration by autoinjector/pen in psoriasis: a randomized, controlled trial (JUNCTURE). J Eur Acad Dermatol Venereol. 2015 Jun;29(6):1082-90. doi: 10.1111/jdv.12751. Epub 2014 Sep 22.
- Genovese MC, Mease PJ, Thomson GTD, Kivitz AJ, Perdok RJ, Weinberg MA, et al. Safety and efficacy of adalimumab in treatment of patients with psoriatic arthritis who had failed disease modifying antirheumatic drug therapy. J Rheum. 2007;34:1040-50
- 80. Mease PJ, Gladman DD, Ritchlin CT, Ruderman EM, Steinfeld SD, Choy EHS, et al. Adalimumab for the treatment of patients with moderately to severely active psoriatic arthritis. Arthritis Rheum. 2005; 52(10):3279-89.
- 81. Mease PJ, Fleischmann R, Deodhar AA, Wollenhaupt J, Khraishi M, Kielar D, et al. Effect of certolizumab pegol on signs and symptoms in patients with psoriatic arthritis: 24-week results of a Phase 3 double-blind randomised placebo-controlled study (RAPID-PsA). Ann Rheum Dis. 2013 Oct 16.
- 82. van der Heijde D, Fleischmann R, Wollenhaupt J, Deodhar A, Kielar D, Woltering F, et al. Effect of different imputation approaches on the evaluation of radiographic progression in patients with psoriatic arthritis: results of the RAPID-PsA 24-week phase III double-blind randomised placebo-controlled study of certolizumab pegol. Ann Rheum Dis. 2013 Oct 15.
- 83. Mease PJ, Goffe BS, Metz J, VanderStoep A, Finck B, Burge DJ. Etanercept in the treatment of psoriatic arthritis and psoriasis: a randomized trial. The Lancet. 2000;356;385-90.
- 84. Mease PJ, Kivitz AJ, Burch FX, Siegel EL, Cohen SB, Ory P, et al. Etanercept treatment of psoriatic arthritis: safety, efficacy and effect on disease progression. Arthritis Rheum. 2004;50:2264-72.
- 85. Kavanaugh A, McInnes I, Mease P, Krueger GG, Gladman D, Gomez-Reino J, et al. Golimumab, a new human tumor necrosis factor alpha antibody, administered every four weeks as a subcutaneous injection in psoriatic arthritis: Twenty-four week efficacy and safety results of a randomized, placebo-controlled study. Arthritis Rheum. 2009;60(4):976-86.
- 86. Antoni C, Krueger GG, de Vlam K, Birbara C, Beutler A, Guzzo C, et al; IMPACT 2 Trial Investigators. Infliximab improves signs and symptoms of psoriatic arthritis: results of the IMPACT 2 trial. Ann Rheum Dis. 2005 Aug;64(8):1150-7.
- 87. Baranauskaite A, Raffayová H, Kungurov NV, Kubanova A, Venalis A, Helmle L, et al. Infliximab plus methotrexate is superior to methotrexate alone in the treatment of psoriatic arthritis in methotrexate-naive patients: the RESPOND study. Ann Rheum Dis. 2012 Apr;71(4):541-8.
- 88. McInnes IB, Kavanaugh A, Gottlieb AB, Puig L, Rahman P, Ritchlin C, et al. Efficacy and safety of ustekinumab in patients with active psoriatic arthritis: 1 year results of the phase 3, multicentre, double-blind, placebo-controlled PSUMMIT 1 trial. Lancet. 2013 Aug 31;382(9894):780-9.
- 89. Westhovens R, Robles M, Ximenes AC, Nayiager S, Wollenhaupt J, Durez P, et al. Clinical efficacy and safety of abatacept in methotrexate-naive patients with early rheumatoid arthritis and poor prognostic factors. Ann Rheum Dis. 2009 Dec;68(12):1870-7.
- 90. Genovese MC, Covarrubias A, Leon G, Mysler E, Keiserman M, Valente R, et al. Subcutaneous abatacept vs intravenous abatacept: A phase IIIb noninferiority study in patients with an inadequate response to methotrexate. Arthritis Rheum. 2011 Oct;63(10):2854-64.
- 91. Keystone EC, Kremer JM, Russell A, Box J, Abud-Mendoza C, Elizondo MG, et al. Abatacept in subjects who switch from intravenous to subcutaneous therapy: results from the phase IIIb ATTUNE study. Ann Rheum Dis. 2012 Jun;71(6):857-61.
- 92. Haraoui B, Cividino A, Stewart J, Guérette B, Keystone EC. Safety and effectiveness of adalimumab in a clinical setting that reflects Canadian standard of care for the treatment of rheumatoid arthritis (RA): results from the CanACT study. BMC Musculoskelet Disord. 2011 Nov 17;12:261.
- 93. Keystone EC, van der Heijde D, Kavanaugh A, Kupper H, Liu S, Guérette B, Mozaffarian N. Clinical, functional, and radiographic benefits of longterm adalimumab plus methotrexate: final 10-year data in longstanding rheumatoid arthritis. J Rheumatol. 2013 Sep;40(9):1487-97.
- 94. Keystone E, van der Heijde D, Mason D, Landewe R, van Vollenhoven R, Combe B, et al. Certolizumab pegol plus methotrexate is significantly more effective than placebo plus methotrexate in active rheumatoid arthritis. Arthritis Rheum. 2008;58(11):3319-29.
- 95. Smolen J, Landewe R, Mease P, Brzezicki J, Mason D, Luijtens K, et al. Efficacy and safety of certolizumab pegol plus methotrexate in active rheumatoid arthritis: the RAPID 2 study. A randomized controlled trial. Ann Rheum Dis. 2009;68:797-804.
- 96. Fleishmann R, Vencovsky J, van Vollenhoven RF, Borenstein D, Box J, Coteur G, et al. Efficacy and safety of certolizumab pegol monotherapy every four weeks in patients with rheumatoid arthritis failing previous disease-modifying antirheumatic therapy: the FAST4WARD study. Ann Rheum Dis. 2009; 68:805-11.
- Weinblatt ME, Fleischmann R, Huizinga TW, Emery P, Pope J, Massarotti EM, et al. Efficacy and safety of certolizumab pegol in a broad population of patients with active rheumatoid arthritis: results from the REALISTIC phase IIIb study. Rheumatology. 2012 Dec; 51(12):2204-14.
- 98. Tanaka Y, Harigai M, Takeuchi T, Yamanaka H, Ishiguro N, GO-FORTH Study Group, et al. Golimumab in combination with methotrexate in Japanese patients with active rheumatoid arthritis: results of the GO-FORTH study. Ann Rheum Dis. 2012 Jun;71(6):817-24.
- 99. Emery P, Fleischmann RM, Moreland LW, Hsia EC, Strusberg I, Durez P, et al. Golimumab, a human anti-tumor necrosis factor alpha monoclonal antibody, injected subcutaneously every four weeks in methotrexate-naive patients with active rheumatoid arthritis: twenty-four-week results of a phase III, multicenter, randomized, double-blind, placebo-controlled study of golimumab before methotrexate as first-line therapy for early-onset rheumatoid arthritis. Arthritis Rheum. 2009 Aug;60(8):2272-83.
- 100. Keystone EC, Genovese MC, Klareskog L, Hsia EC, Hall ST, Miranda PC, et al. Golimumab, a human antibody to tumor necrosis factor {alpha} given by monthly subcutaneous injections, in active rheumatoid arthritis despite methotrexate therapy: the GO-FORWARD Study. Ann Rheum Dis. 2009 Jun;68(6):789-96.





- 101. Smolen JS, Kay J, Doyle MK, Landewé R, Matteson EL, Wollenhaupt J, et al; GO-AFTER study investigators. Golimumab in patients with active rheumatoid arthritis after treatment with tumor necrosis factor alpha inhibitors (GO-AFTER study): a multicentre, randomized, double-blind, placebo-controlled, phase III trial. Lancet. 2009 Jul 18;374(9685):210-21.
- 102. Smolen JS, Kay J, Landewé RB, Matteson EL, Gaylis N, Wollenhaupt J, et al. Golimumab in patients with active rheumatoid arthritis who have previous experience with tumour necrosis factor inhibitors: results of a long-term extension of the randomized, double-blind, placebo-controlled GO-AFTER study through week 160. Ann Rheum Dis. 2012 Oct;71(10):1671-9.
- 103. Weinblatt ME, Bingham CO 3rd, Mendelsohn AM, Kim L, Mack M, Lu J, et al. Intravenous golimumab is effective in patients with active rheumatoid arthritis despite methotrexate therapy with responses as early as week 2: results of the phase 3, randomised, multicentre, double-blind, placebo-controlled GO-FURTHER trial. Ann Rheum Dis. 2013 Mar; 72(3):381-9.
- 104. Jones G, Sebba A, Gu J, Lowenstein MB, Calvo A, Gomez-Reino JJ, et al. Comparison of tocilizumab monotherapy vs methotrexate monotherapy in patients with moderate to severe rheumatoid arthritis: The AMBITION study. Ann Rheum Dis. 2010 Jan;69(1):88-96.
- 105. Smolen JS, Beaulieu A, Rubbert-Roth A, Ramos-Remus C, Rovensky J, Aleckck E, et al. Effect of interleukin-6 receptor inhibition with tocilizumab in patients with rheumatoid arthritis (OPTION study): a double-blind, placebo-controlled, randomized trial. Lancet. 2008 Mar;371(9617):987-97.
- 106. Genovese M, McKay J, Nasonov E, Mysler EF, da Silva NA, Alecock E, et al. Interleukin-6 receptor inhibition with tocilizumab reduces disease activity in rheumatoid arthritis with inadequate response to disease-modifying antirheumatic drugs. Arthritis and Rheumatism. 2008 Oct;58(10):2968-80.
- 107. Kremer JM, Blanco R, Brzosko M, Burgos-Vargas R, Halland AM, Vernon E, et al. cilizumab inhibits structural joint damage in rheumatoid arthritis patients with inadequate responses to methotrexate: results from the double-blind treatment phase of a randomized placebo-controlled trial of tocilizumab safety and prevention of structural joint damage at one year. Arthritis Rheum. 2011 Mar;63(3):609-21.
- 108. Yazici Y, Curtis JR, Ince A, Baraf H, Malamet RL, Teng LL, Kavanaugh A. Efficacy of tocilizumab in patients with moderate to severe active rheumatoid arthritis and a previous inadequate response to disease-modifying antirheumatic drugs: the ROSE study. Ann Rheum Dis. 2012 Feb;71(2):198-205.
- 109. Emery P, Keystone E, Tony H, Cantagrel A, R van Vollenhoven, Sanchez A, et al. IL-6 receptor inhibition with tocilizumab improves treatment outcomes in patients with rheumatoid arthritis refractory to anti-tumor necrosis factor biological: results from a 24-week multicenter randomized placebo-controlled trial. Ann Rheum Dis. 2008 July;67:1516-23.
- 110. Dougados M, Kissel K, Sheeran T, Tak PP, Conaghan PG, Mola EM, et al. Adding tocilizumab or switching to tocilizumab monotherapy in methotrexate inadequate responders: 24-week symptomatic and structural results of a 2-year randomised controlled strategy trial in rheumatoid arthritis (ACT-RAY). Ann Rheum Dis. 2013 Jan;72(1):43-50.
- 111. Maxwell L, Singh JA. Abatacept for rheumatoid arthritis. Cochrane Database Syst Rev. 2009 Oct 7;(4):CD007277.
- 112. Navarro-Sarabia F, Ariza-Ariza R, Hernandez-Cruz B, Villanueva I. Adalimumab for treating rheumatoid arthritis. Cochrane Database Syst Rev. 2005 Jul 20;(3):CD005113.
- 113. Mertens M, Singh JA. Anakinra for rheumatoid arthritis. Cochrane Database Syst Rev. 2009 Jan 21;(1):CD005121.
- 114. Blumenauer BTB, Cranney A, Burls A, Coyle D, Hochberg MC, Tugwell P, et al. Etanercept for the treatment of rheumatoid arthritis. Cochrane Database Syst Rev. 2003;(4):CD004525.
- 115. van Vollenhoven RF, Geborek P, Forslind K, Albertsson K, Ernestam S, Swefot study group et al. Conventional combination treatment vs biological treatment in methotrexate-refractory early rheumatoid arthritis: two year follow-up of the randomised, non-blinded, parallel-group Swefot trial. Lancet. 2012 May 5;379(9827):1712-20.
- 116. Wiens A, Correr CJ, Venson R, Grochocki MC, Otuki MF, Pontarolo R. A meta-analysis of the efficacy and safety of using infliximab for the treatment of rheumatoid arthritis. Clin Rheumatol. 2009 Dec;28(12):1365-73.
- 117. Nixon R, Bansback N, Brennan A. The efficacy of inhibiting tumor necrosis factor α and interleukin 1 in patients with rheumatoid arthritis: a meta-analysis and adjusted indirect comparisons. Rheumatology. 2007;46:1140-7.
- 118. Gabay C, Emery P, van Vollenhoven R, Dikranian A, Alten R, Pavelka K, et al. ADACTA Study Investigators. Tocilizumab monotherapy vs adalimumab monotherapy for treatment of rheumatoid arthritis (ADACTA): a randomised, double-blind, controlled phase 4 trial. Lancet. 2013 May 4; 381(9877):1541-50.
- 119. Weinblatt ME, Schiff M, Valente R, van der Heijde D, Citera G, Zhao C, et al. Head-to-head comparison of subcutaneous abatacept vs adalimumab for rheumatoid arthritis: findings of a phase IIIb, multinational, prospective, randomized study. Arthritis Rheum. 2013 Jan; 65(1):28-38.
- 120. Schiff M, Weinblatt ME, Valente R, van der Heijde D, Citera G, Elegbe A, et al. Head-to-head comparison of subcutaneous abatacept vs adalimumab for rheumatoid arthritis: two-year efficacy and safety findings from AMPLE trial. Ann Rheum Dis. 2013 Aug 20.
- 121. Fleischmann R, Kremer J, Cush J, Schulze-Koops H, Connell CA, Bradley JD, et al. Placebo-controlled trial of tofacitinib monotherapy in rheumatoid arthritis. N Engl J Med. 2012 Aug 9;367(6):495-507.
- 122. van Vollenhoven RF, Fleischmann R, Cohen S, Lee EB, García Meijide JA, Wagner S, et al. Tofacitinib or adalimumab vs placebo in rheumatoid arthritis. N Engl J Med. 2012 Aug 9;367(6):508-19.
- 123. Burmester GR, Blanco R, Charles-Schoeman C, Wollenhaupt J, Zerbini C, Benda B, et al. Tofacitinib (CP-690,550) in combination with methotrexate in patients with active rheumatoid arthritis with an inadequate response to tumour necrosis factor inhibitors: a randomised phase 3 trial. Lancet. 2013 Feb 9;381(9865):451-60.
- 124. van der Heijde D, Tanaka Y, Fleischmann R, Keystone E, Kremer J, Zerbini C, et al. Tofacitinib (CP-690,550) in patients with rheumatoid arthritis receiving methotrexate: twelve-month data from a twenty-four-month phase III randomized radiographic study. Arthritis Rheum. 2013 Mar;65(3):559-70.
- 125. Kremer J, Li ZG, Hall S, Fleischmann R, Genovese M, Martin-Mola E, et al. Tofacitinib in combination with nonbiologic disease-modifying antirheumatic drugs in patients with active rheumatoid arthritis: a randomized trial. Ann Intern Med. 2013 Aug 20;159(4):253-61.
- 126. He Y, Wong AY, Chan EW, Lau WC, Man KK, Chui CS, et al. Efficacy and safety of tofacitinib in the treatment of rheumatoid arthritis: a systematic review and meta-analysis. BMC Musculoskelet Disord. 2013 Oct 18;14:298.





- 127. Berhan A. Efficacy, safety and tolerability of tofacitinib in patients with an inadequate response to disease modifying antirheumatic drugs: a meta-analysis of randomized double-blind controlled studies. BMC Musculoskelet Disord. 2013 Nov 26;14:332.
- 128. Rutgeerts P, Sandborn WJ, Feagan BG, Reinisch W, Olson A, Johanns J, et al. Infliximab for induction and maintenance therapy for ulcerative colitis. N Engl J Med. 2005 Dec 8;353(23):2462-76.
- 129. Hyams JS, Damaraju L, Blank M, Johanss J, Guzzo C, Winter H, et al. A randomized multicenter, open-label phase 3 study to evaluate the safety and efficacy of infliximab in pediatric patients with moderate to severe ulcerative colitis [abstract]. Gastroenterology. 2011 May;140(5 Suppl. 1):124S-5S. Abstract no. 747.
- 130. Reinisch W, Sandborn WJ, Hommes DW, D'Haens G, Hanauer S, Schreiber S, et al. Adalimumab for induction of clinical remission in moderately to severely active ulcerative colitis: results of a randomised controlled trial. Gut. 2011 Jun;60(6):780-7.
- 131. Sandborn WJ, van Assche G, Reinisch W, Colombel JF, D'Haens G, Wolf DC, et al. Adalimumab induces and maintains clinical remission in patients with moderate-to-severe ulcerative colitis. Gastroenterology. 2012 Feb;142(2):257-65.
- 132. Sandborn WJ, Feagan BG, Marano C, Zhang H, Strauss R, Johanns J, et al. Subcutaneous Golimumab Induces Clinical Response and Remission in Patients With Moderate-to-Severe Ulcerative Colitis. Gastroenterology. 2013 Jun 2.
- 133. Sandborn WJ, Feagan BG, Marano C, Zhang H, Strauss R, Johanns J, et al. Subcutaneous Golimumab Maintains Clinical Response in Patients With Moderate-To-Severe Ulcerative Colitis. Gastroenterology. 2013 Jun 14.
- 134. Feagan BG, Rutgeerts P, Sands BE, Hanauer S, Colombel JF, Sandborn WJ, et al. Vedolizumab as induction and maintenance therapy for ulcerative colitis. N Eng J Med. 2013;369(8):699-710.
- 135. Sibley CH, Plass N, Snow J, Wiggs EA, Brewer CC, King KA, et al. Sustained response and prevention of damage progression in patients with neonatal-onset multisystem inflammatory disease treated with anakinra: a cohort study to determine three- and five-vear outcomes. Arthritis Rheum. 2012 Jul:64 (7):2375-86.
- 136. Lachmann HJ, Kone-Paut I, Keummerle-Deschner JB, et al. Use of Canakinumab in the Cryopyrin Associated Periodic Syndrome. N Engl J Med 2009;360:2416-25.





Tab: RxOutlook





# RxOutlook

Recap: a monthly summary of pharmaceutical pipeline news, events, and trends

### table of contents

U.S. Brand Pipeline Snapshot: pg. 1

Select Pipeline & Trend Headlines: pgs. 1 – 3

Upcoming FDA Approvals: pgs. 3 - 5

Upcoming Patent Expirations / Generic and Biosimilar Launches: pgs. 5 - 7

Recent FDA Product Filings / Acceptances: pgs. 7 – 8

Products Receiving FDA Complete Response Letters or Refuse-to-File Letters: pg. 8

FDA/CDC Advisory Committee Meeting Announcements/Outcomes: pgs. 8 – 10

Products Receiving Special FDA Review Designations or Statuses: pgs. 10 – 12

Patent Litigations / Generic Filings: pgs. 12 – 14

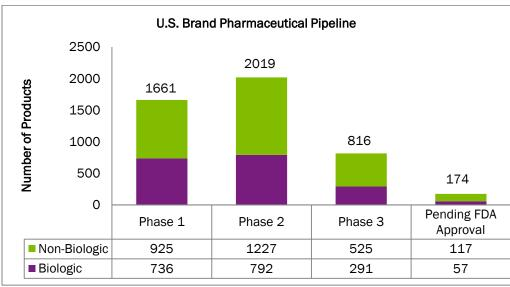
Other/Miscellaneous News: pgs. 14 -

References & Resources: pg. 16

For more information, requests for additional copies, or for questions regarding plan benefit changes, contact your Catamaran Account Manager.

# brand pipeline snapshot

As of August 31, 2015, there are approximately 4,670 products either pending FDA approval or in phase 1, 2, or 3 of clinical development within the United States.



Biologic = blood products, allergenics, recombinant peptides or proteins, monoclonal antibodies, vaccines, and cell or gene therapies (includes both specialty and non-specialty potentially designated products)

# select pipeline & trend headlines

#### Pipeline-Related

- Lexicon Pharmaceuticals Reports Positive Top-Line Results for Pivotal Phase 3
   Telotristat Etiprate Study in Cancer Patients with Carcinoid Syndrome
- In Interim Results from Phase 3 Study, Merck's Investigational Ebola Vaccine, rVSV-ZEBOV, Efficacious; Study is Continuing
- Shionogi's Naldemedine Meets Primary Endpoint In Phase 3 Study For The Treatment Of Opioid-Induced Constipation
- Blood Publishes Phase III Data on Baxalta's Investigational Treatment, BAX-111, for Von Willebrand Disease, the Most Common Type of Inherited Bleeding Disorder
- Oasmia Pharmaceutical Announces Positive Top-line Results for PACLICAL® From Head-to-Head Comparison Study with ABRAXANE®
- Intellipharmaceutics Updates Status of Tentative Approvals of Generic FOCALIN XR®
- TiGenix Obtains FDA's Endorsement Through Special Protocol Assessment for Its CX-601 Phase 3 Registration Trial for Complex Perianal Fistulas in Crohn's Disease in the US



- Aeterna Zentaris Announces Data and Safety Monitoring Board Scheduled to Complete Second Interim Analysis of the ZoptEC Phase 3 Trial in Endometrial Cancer in Early October
- Avanir Pharmaceuticals Prevails in NUEDEXTA® Patent Appeal Maintaining Exclusivity Through 2026
- Novavax Announces Positive Top-Line Data from Phase 2 RSV F-Protein Vaccine Clinical Trial in Older Adults
- Allergan Confirms Generic NOXAFIL® Patent Challenge
- Phase 2 Study of Venetoclax in Patients with Relapsed/Refractory Chronic Lymphocytic Leukemia with 17p Deletion Meets Primary Endpoint
- ImmunoCellular Therapeutics Reaches Agreement with FDA on Special Protocol Assessment (SPA) for ICT-107 Phase 3
  Registrational Trial in Glioblastoma
- Mylan Confirms First-to-File Patent Challenge Relating to ZYTIGA®
- FierceBiotech: Esperion Surges After FDA Will Not Require Cardiovascular Outcomes Studies for Approval for LDL-Lowering Drug, ETC-1002 (may require free registration to access)
- Intarcia Announces New Top-Line Phase 3 Results for Investigational Therapy ITCA-650 (exenatide sustained-release) in Type 2 Diabetes: Freedom-2 Comparative Trial Demonstrates Superior & Sustained Glucose Control and Weight Reduction vs JANUVIA Over 52 Weeks
- Medical Marketing & Media (MM&M): Therapeutic Focus Women's Health (may require free registration to access)
- Macrocure Ltd. Announces Phase 3 Clinical Trial of CUREXCELL® in Venous Leg Ulcers is not Expected to Meet Primary Endpoint
- Pfizer Announces Positive Top-Line Results from Two Phase 3 Studies of TRUMENBA® (Menigicoccal Group B Vaccine)
- Fierce Biotech: Vernalis Cuts the Cord on a Late-Stage Pain Drug, V-15886, After a Trial Flop (may require free registration to access)
- Vital Therapies Announces That Topline Results with ELAD® in a Phase 3 Trial, VTI-208, Fail to Achieve Primary or Secondary Endpoints of Improvement in Overall Survival in Pre-Specified Exploratory Subset Analyses
- Novo Nordisk Completes Second and Final Phase 3a Trial with VICTOZA® (Liraglutide) as Adjunct Therapy to Insulin for People with Type 1 Diabetes (NN9211)
- Northwest Biotherapeutics Temporarily Halts Patient Screening for Phase 3 Trial of DCVax®-L in Glioblastoma Multiforme Brain Cancer but Confirms the Trial is Ongoing
- ► Galena Biopharma Announces Independent Data Safety Monitoring Committee Recommends Reduction of Cardiac Toxicity Monitoring for NEUVAX™ PRESENT Trial
- Acorda Announces Patent Trials and Appeal Board (PTAB) Denies Both inter partes reviews (IPRs) of AMPYRA Patents
- Mylan Confirms the U.S. Patent and Trademark Office Institutes Inter Partes Review Proceedings against Two COPAXONE® 40 mg/mL Dosing Patents
- Novo Nordisk to Initiate Phase 3a Development of Oral Semaglutide, a Once-Daily Oral GLP-1 Analogue
- GlaxoSmithKline Announces NEJM Publication of Phase 3b/4 Study of LETAIRIS (ambrisentan) and ADCIRCA (tadalafil) as First-Line Combination Treatment in Patients with Pulmonary Arterial Hypertension
- ALN-PCSsc, an Investigational First-in-Class PCSK9 Synthesis Inhibitor, Achieves Quarterly and Potentially Bi-Annual Subcutaneous Dose Regimen Profile for Effective LDL-C Lowering in Phase 1 Clinical Study

#### **Trend-Related**

- > America's Health Insurance Plans (AHIP) Coverage: Pricey Hep C Drugs to Blame for Higher Health Care Spending
- Medical Marketing & Media (MM&M): EYLEA erodes LUCENTIS, AVASTIN market share (may require free registration to access)
- > SPK-RPE65 Projected at \$1 Million Has Spark Mulling Installment Plan
- Medscape Medical News: New HCV Drugs Cost-effective but Costly: Now What? (may require free registration to access)
- Altarum: Survey Data Often Understate True Disease Prevalence and Sometimes Vastly Overstate Its Growth
- ➤ Altarum: August 2015 Health Sector Economic Indicators<sup>SM</sup> Briefs
- Medscape Medical News: 100 Best-selling, Most Prescribed Branded Drugs Through June (may require free registration to access)



- Biogen's TECFIDERA And Other Orals Benefit As Increasingly Risk-Tolerant Neurologists Seek To Arrest Multiple Sclerosis (MS)
   Progression Sooner
- Kaiser Health News: Cost of Diabetes Drugs Continues to Rise
- Fitch: Even as FDA Approvals Slow, Cancer Treatments Progress in Pharma R&D Pipeline
- > CDC Releases Death Rate Estimates for Seven Conditions
- Malignant Mesothelioma is Increasing at an Alarming Rate, Notes New Article on Mesothelioma Website
- FiercePharma: Analysts Gilead's Hep C scripts Keep Slowing, and Q3 Sales Forecasts Should Too (may require free registration to access)
- > Drug Discovery & Development: Second Cancers are on the Rise; 1 In 5 U.S. Cases Is a Repeat
- Milliman Report: Understanding Biosimilars and Projecting the Cost Savings to Employers -- Update
- > Washington Post: Alzheimer's grows on global scale as world societies age; The World Alzheimer Report 2015
- Aon: U.S. Specialty Pharmacy Cost Increases Expected to Jump to 23%
- Health Affairs Blog: Rising Cost Of Drugs: Where Do We Go From Here?

#### Other News

- Medical Marketing & Media (MM&M): Drugs that Turn Cancer into a Chronic Disease Need New Marketing Strategies -- Report (may require free registration to access)
- Medical Marketing & Media (MM&M): Most Docs are in the Dark about Biosimilars Survey (may require free registration to access)
- Pfizer and Synthon Enter Into U.S. Commercialization Agreement for Potential Generic Treatment, Glatiramer Acetate, of Multiple Sclerosis
- AbbVie buys special review voucher for \$350 million
- Fierce Pharma: The FDA has spoken on biosimilar names. But will its hybrid proposal work?; The FDA's Proposed Rule; The FDA's Draft Guidance

# upcoming FDA approvals

Product Name (generic name) Company(ies)	Therapeutic Class	Route of Administration	Product Type	Potential Uses(s)	Anticipated FDA Approval Date (PDUFA)
TARCEVA (erlotinib) Astellas	Antineoplastics & Adjunctive Therapies	Oral	New Indication	Pediatric Ependymoma	2015-Aug 1 to 2015-Oct 31
(pegfilgrastim biosimilar) ApoBiologix / Apotex; Intas	Hematological Agents	Subcutaneous	Biosimilar	Neutropenia	2015-Aug 17 to 2015-Oct 16
(necitumumab) Eli Lilly	Antineoplastics & Adjunctive Therapies	Intravenous	New Molecular Entity	In Combintion with Gemcitabine and Cisplatin for the First-Line Treatment of Locally-Advanced or Metastatic Squamous Non-Small Cell Lung Cancer (NSCLC) <sup>FT</sup>	2015-Aug to 2015-Dec
SPIRIVA RESPIMAT (tiotropium bromide) Boehringer Ingelheim	Respiratory Agents	Inhalation	New Indication	Long-Term, Once-Daily, Add-On Maintenance Treatment of Asthma in Patients 12 Years of Age and Older Who Remain Symptomatic on at Least Inhaled Corticosteroids	2015-Aug 27 to 2015-Sep 3
(cariprazine) Allergan; Gedeon Richter	CNS Drugs	Oral	New Molecular Entity	Schizophrenia; Acute Treatment of Manic or Mixed Episodes Associated with Bipolar I Disorder	2015-Sep
FLUCELVAX (influenza virus vaccine) Novartis	Vaccines	Intramuscular	New Indication	Influenza Virus Infection Prevention in Patients >/= 4 Years of Age	2015-Sep to 2015-Oct
(rolapitant) OPKO; Tesaro	Gastrointestinal Agents	Oral	New Molecular Entity	Prevention of Chemotherapy-Induced Nausea and Vomiting (CINV)	2015-Sep 5



Product Name (generic name) Company(ies)	Therapeutic Class	Route of Administration	Product Type	Potential Uses(s)	Anticipated FDA Approval Date (PDUFA)
DULAZA (acetylsalicylic acid) Flamel; NewHaven	Cardiovascular Agents	Oral	New Formulation	Secondary Prevention of Cardiovascular Disease	2015-Sep 5
KANUMA (sebelipase alfa) Synageva BioPharma	Endocrine & Metabolic Drugs	Intravenous	New Molecular Entity	Lysosomal Acid Lipase (LAL) Deficiency (Wolman Disease)BT, FT, OD, PR	2015-Sep 8
ARISTADA (aripiprazole lauroxil) Alkermes	CNS Drugs	Intramuscular	New Formulation	An Extended-Release Monthly Formulation for Schizophrenia	2015-Sep 11
MORPHABOND (morphine sulfate extended- release, abuse-deterrant) Inspirion Delivery Technologies; Trygg Pharma	Analgesics & Anesthetics	Oral	New Formulation	Extended-Release, Abuse-Deterrent Formulation for the Management of Pain Severe Enough to Require Daily, Around-the-Clock, Long-Term Opioid Treatment and for Which Alternative Treatment Options are Inadequate	2015-Sep 21
TEFLARO (ceftaroline fosamil) Allergan	Antiinfective Agents	Intravenous	New Indication	Concurrent Bacteremia in Patients with Acute Bacterial Skin and Skin Structure Infections (ABSSSIs) Caused by Susceptible Isolates of Staphylococcus aureus (including Methicillin- Susceptible and Resistant Isolates)	2015-Sep 21 to 2015-Sep 30
OPDIVO (nivolumab) Bristol Myers Squibb	Antineoplastics & Adjunctive Therapies	Intravenous	New Indication	In Combination with YERVOY (Ipilimumab) for the Treatment of Previously Untreated Advanced Melanoma <sup>00, PR</sup>	2015-Sep 30
GRASTOFIL (filgrastim biosimilar) ApoBiologix / Apotex; Intas	Hematological Agents	Intravenous; Subcutaneous	Biosimilar	Neutropenia	2015-Sep 30 to 2015-Oct 30
STRENSIQ (asfotase alfa) Alexion	Endocrine & Metabolic Drugs	Subcutaneous	New Molecular Entity	Infantile- and Juvenile-Onset Hypophosphatasia (HPP)BT, FT, OD	2015-H2
(simoctocog alfa) Octapharma	Hematological Agents	Intravenous	New Formulation	Hemophilia A	2015-H2
REMSIMA; INFLECTRA (infliximab biosimilar) Celltrion; Hospira	Analgesics & Anesthetics	Intravenous	Biosimilar	Rheumatoid Arthritis (RA); Crohn's Disease (CD); Ulcerative Colitis (UC); Ankylosing Spondylitis (AS); Psoriasis; Psoriatic Arthritis (PsA) (seeking all REMICADE indications)	2015-H2
RIZAPORT (rizatriptan) RedHill; IntelGenx	Analgesics & Anesthetics	Sublingual	New Formulation	Oral Thin-Film Formulation for Treatment of Acute Migraines	2015-H2
NOCDURNA (desmopressin acetate) Ferring	Genitourinary Products	Sublingual	New Formulation; New Indication	Treatment of Nocturia Due to Nocturnal Polyuria in Adults Who Awaken Two or More Times Each Night to Void	2015-H2
BIOTHRAX (anthrax vaccine adsorbed) Emergent BioSolutions	Vaccines	Intramuscular	New Indication	To be Used in Combination with Antibiotics for Post-Exposure Prophylaxis (PEP) of Anthrax Disease in People with Suspected or Confirmed Exposure to Anthrax Spores <sup>op</sup>	2015-H2
(oxycodone HCl IR) Purdue	Analgesics & Anesthetics	Oral	New Formulation	Immediate-Release, Abuse-Deterrent Formulation for the Management of Acute and Chronic Moderate to Severe Pain where the Use of an Opioid Analgesic is Appropriate	2015-H2
REXTORO (testosterone undecanoate) Clarus Therapeutics	Endocrine & Metabolic Drugs	Oral	New Formulation	Testosterone Replacement Therapy in Males for Conditions Associated with a Deficiency or Absence of Endogenous Testosterone: Primary Hypogonadism (Congenital or Acquired) and Hypogonadotropic Hypogonadism (Congenital or Acquired)	2015-H2



Product Name (generic name) Company(ies)	Therapeutic Class	Route of Administration	Product Type	Potential Uses(s)	Anticipated FDA Approval Date (PDUFA)
YONDELIS (trabectedin) Janssen	Antineoplastics & Adjunctive Therapies	Intravenous	New Molecular Entity	Treatment of Patients with Advanced Soft Tissue Sarcoma (STS), including Liposarcoma and Leiomyosarcoma Subtypes, who have Received Prior Chemotherapy Including an Anthracycline <sup>OD, PR</sup>	2015-H2
FERAHEME (ferumoxytol) AMAG	Hematological Agents	Intravenous	New Indication	Treatment of Iron Deficiency Anemia (IDA) in Adult Patients who have Failed or Could not Tolerate Oral Iron Treatment	2015-H2
HUMIRA (adalimumab) AbbVie	Analgesics & Anesthetics	Subcutaneous	New Indication	Moderate to Severe Hidradenitis Suppurativa <sup>op</sup>	2015-H2
ONGLYZA (saxagliptin) AstraZeneca; Bristol Myers Squibb	Endocrine & Metabolic Drugs	Oral	Label Expansion	Label Expansion (Cardiovascular Outcomes) Based on SAVOR-TIMI 53 Study	2015-H2
BRILINTA (ticagrelor) AstraZeneca	Hematological Agents	Oral	Label Expansion	Cardiovascular Outcomes Data Based on PEGASUS-TIMI 54 Study (e.g., Reduced Risk of Cardiovascular Events with Dual Antiplatelet Therapy in Patients with Prior MI)	2015-Q3
PREVNAR 13 (pneumococcal polysaccharide conjugate vaccine [13-valent, adsorbed]) Pfizer	Vaccines	Intramuscular	New Indication	Use of PREVNAR 13 to include Adults 18 to 49 Years of Age for the Prevention of Invasive Disease Caused by 13 S. <i>pneumoniae</i> Strains	2015-Q3
ANTHIM (obiltoxaximab) Elusys Therapeutics	Antiinfective Agents	Intravenous; Intramuscular	New Molecular Entity	Prophylaxis and Treatment of Inhalational Anthrax <sup>FT, OD</sup>	2015-Q3 to 2016-Mar 20

BT=Breakthrough Therapy; FT=Fast-Track; PR=Priority Review; QIDP=Qualified Infectious Disease Product; OD=Orphan Drug

# upcoming patent expirations/generic and biosimilar launches

Trade Name (generic name) Company(ies)	Therapeutic Use(s)	Estimated U.S. Sales	Anticipated Availability	Anticipated Launch Type	Comments
ADVICOR (niacin/lovastatin) AbbVie	Hyperlipidemia	\$42 million	H2 2015	Exclusive	Per a settlement agreement, Teva may launch generic ADVICOR any time after September 20, 2013. It is unknown when or if Teva will launch its generic. Other generics are not expected to launch until March 2018.
ASACOL (mesalamine) Allergan	Ulcerative Colitis	\$577 million	H2 2015	Exclusive with Authorized Generic	Generic availability applies to ASACOL 400 mg tablets. Brand name ASACOL 400 mg tablet has been discontinued; Allergan has released DELZICOL 400 mg that contains the same amount of mesalamine in a delayed-release capsule. Zydus will have an opportunity to launch generic ASACOL HD 800 mg in November 2015.
VIRACEPT (nelfinavir mesylate) ViiV Healthcare	Human Immunodeficiency Virus Infection	\$51 million	H2 2015	Unknown	None
INVEGA (paliperidone extended- release) Janssen	Schizophrenia; Schizoaffective Disorder	\$537 million	H2 2015	Competitive	Actavis received FDA approval of its generic INVEGA on August 3, 2015.
TRAVATAN Z (travoprost) Alcon	Glaucoma; Ocular Hypertension	\$447 million	H2 2015	Exclusive	Alcon reached settlement agreements with Par, Actavis, and Wockhardt; terms have not been disclosed.



Trade Name (generic name) Company(ies)	Therapeutic Use(s)	Estimated U.S. Sales	Anticipated Availability	Anticipated Launch Type	Comments
NASONEX (mometasone furoate) Schering/Merck	Seasonal & Perennial Allergic Rhinitis; Nasal Polyps	\$1.2 billion	H2 2015	Exclusive	An "at risk" launch is possible at any time if the FDA grants effective approval to Apotex's generic NASONEX product.
RENAGEL (sevelamer hydrochloride) Genzyme/Sanofi	Hyperphosphatemia Associated with Chronic Kidney Disease	\$199 million	H2 2015	Unknown	Under a settlement agreement, Endo has permission to launch its generic RENAGEL as of March 16, 2014. Impax, Lupin, Sandoz, and InvaGen have permission to launch their generic RENAGEL on September 16, 2014.
ANDRODERM (testosterone) Allergan	Replacement Therapy in Males with Deficiency of Endogenous Testosterone	\$84 million	H2 2015	Unknown	None
PREMPRO (conjugated estrogens / medroxyprogesterone acetate) Pfizer	Hormone Replacement Therapy	\$221 million	H2 2015	Unknown	None
PREMPHASE (conjugated estrogens / medroxyprogesterone acetate) Pfizer	Hormone Replacement Therapy	\$6 million	H2 2015	Unknown	None
WELCHOL (colesevelam hydrochloride) Daiichi Sankyo	Primary Hyperlipidemia; Type 2 Diabetes Mellitus	\$574 million	H2 2015	Exclusive	Generic availability applies to oral tablets and granules for suspension. Oral tablets may launch as exclusive. Settlement agreement allows launch of generic WELCHOL beginning on March 2, 2015.
EMEND (aprepitant) Merck	Chemo-Associated Nausea & Vomiting; Prevention of Post-Op Nausea & Vomiting	\$280 million	H2 2015	Exclusive	Generic availability applies to the oral formulation only. Sandoz received FDA approval for generic EMEND capsules on September 24, 2012. Patents will likely protect EMEND injection from generic competition until March 4, 2019 pending patent litigation.
OXYTROL (oxybutynin transdermal patch) Allergan	Overactive Bladder	\$15 million	H2 2015	Exclusive	Teva received FDA approval of generic OXYTROL on March 4, 2014. Allergan reached a settlement agreement with Teva permitting launch of generic OXYTROL on April 26, 2015. An OTC product, OXYTROL for WOMEN, became available in September 2013 for the treatment of overactive bladder in women.
EPOGEN (epoetin alfa) Amgen	Anemia Associated with Cancer, Kidney Disease, and Zidovudine Treatment in Patients with Human Immunodeficiency Virus; Decrease Allogeneic Transfusions in Certain Surgeries	\$2.4 billion	H2 2015	Biosimilar	In December 2014, Hospira announced its biosimilar submission for RETACRIT; reference products are EPOGEN and PROCRIT.
PROCRIT (epoetin alfa) Janssen	Anemia Associated with Cancer, Kidney Disease, and Zidovudine Treatment in Patients with Human Immunodeficiency Virus; Decrease Allogeneic Transfusions in Certain Surgeries	\$1 billion	H2 2015	Biosimilar	In December 2014, Hospira announced its biosimilar submission for RETACRIT; reference products are EPOGEN and PROCRIT.
DAYTRANA (methylphenidate HCl transdermal system) Noven Therapeutics	Attention Deficit Hyperactivity Disorder	\$103 million	September 2015	Exclusive	Per a settlement agreement, Actavis may market its generic DAYTRANA beginning on September 1, 2015, or earlier under certain circumstances.



Trade Name (generic name) Company(ies)	Therapeutic Use(s)	Estimated U.S. Sales	Anticipated Availability	Anticipated Launch Type	Comments
RITUXAN (rituximab) Genentech/Roche; Biogen Idec	Rheumatoid Arthritis; Non- Hodgkin's Lymphoma; Chronic Lymphocytic Leukemia; Granulomatosis with Polyangiitis (Wegener's Granulomatosis); Microscopic Polyangiitis	\$3.4 billion	September 2015	Biosimilar	A pharmaceutical manufacturer planning to develop a biosimilar for RITUXAN will need to submit an abbreviated biologics license application (aBLA) through the biosimilar pathway.
NEUPOGEN (filgrastim) Amgen	Neutropenia; Peripheral Blood Stem Cell (PBSC) Mobilization	\$1 billion	September 2015	Biosimilar	Sandoz's biosimilar, ZARXIO, received FDA approval on March 6, 2015. Due to ongoing litigation, the earliest launch may occur is September 2015. Apotex's biosimilar BLA for GRASTOFIL (reference product, NEUPOGEN) was accepted by the FDA on February 13, 2015.

# recent FDA product filings/acceptances

Trade Name (generic name) Company(ies)	Product Type	Therapeutic Class	Route of Administration	Potential Use(s)	Anticipated FDA Approval Date (PDUFA)
(rociletinib) <u>Clovis</u>	New Molecular Entity	Antineoplastics & Adjunctive Therapies	Oral	Treatment of Patients with Mutant Epidermal Growth Factor Receptor (EGFR) Non-Small Cell Lung Cancer (NSCLC) who have been Previously Treated with an EGFR- Targeted Therapy and have the EGFR T790M Mutation as Detected by an FDA Approved Test <sup>87, 00</sup>	2016-Mar 30 (priority review)
KEYTRUDA (pembrolizumab) <u>Merck</u>	New Indication	Antineoplastics & Adjunctive Therapies	Intravenous	First-Line Treatment of Advanced Melanoma <sup>BT, OD</sup>	2015-Dec 18 (priority review)
HARVONI (sofosbuvir/ledipasvir) Gilead Sciences	New Indicaiton	Antiinfective Agents	Oral	Treatment of Genotypes 1 or 4 Chronic Hepatitis C Virus (HCV) Infection Among Patients Co-Infected with HIV (Based on the ION-4 Trial)	2015-Nov 15 (priority review)
HARVONI (sofosbuvir/ledipasvir) Gilead Sciences	New Indication	Antiinfective Agents	Oral	Treatment of Genotypes 4, 5, or 6 Chronic Hepatitis C Virus (HCV) Infection	2015-Nov 15 (priority review)
HARVONI (sofosbuvir/ledipasvir) Gilead Sciences	New Indication	Antiinfective Agents	Oral	Treatment of Chronic Hepatitis C Virus (HCV) Infection in Treatment-Experienced and Cirrhotic Patients	2015-Nov 15 (priority review)
BRINTELLIX (vortioxetine HCI) <u>Lundbeck</u> ; Takeda	Label Expansion	CNS Drugs	Oral	Addition of Clinical Data Regarding the Effect of BRINTELLIX on Certain Aspects of Cognitive Dysfunction in Adults with Major Depressive Disorder (MDD)	2016-Mar 28 (standard review)
DEFITELIO (defibrotide) Jazz	New Molecular Entity	Hematological Agents	Intravenous	Severe Hepatic Veno-Occlusive Disease (VOD) Treatment in Patients Undergoing Hematopoietic Stem Cell Transplantation <sup>op</sup>	2016-Jul 29 (standard review)
AUSTEDO (deutetrabenazine) <u>Teva</u>	New Formulation	Neuromuscular Drugs	Oral	Treatment of Chorea Associated with Huntington's Disease (HD) <sup>op</sup>	2016-May 27 to 2016-Jun 28 (standard review)
DALVANCE (dalbavancin) Allergan	New Formulation	Antiinfective Agents	Intravenous	Single-Dose Regimen for Acute Bacterial Skin and Skin Structure Infections (ABSSSI)	2016-Jun 3 (standard review)
STIOLTO RESPIMAT (olodaterol / tiotropium bromide) Boehringer Ingelheim	Label Expansion	Respiratory Agents	Inhalation	Add Clinical Data Regarding the Effect of STIOLTO RESPIMAT on Quality of Life in Patients with Chronic Obstructive Pulmonary Disease (COPD) (based on OTEMTO study)	2016-Apr 1 to 2016-May 3 (standard review



Trade Name (generic name) Company(ies)	Product Type	Therapeutic Class	Route of Administration	Potential Use(s)	Anticipated FDA Approval Date (PDUFA)
KEYTRUDA (pembrolizumab) <u>Merck</u>	New Indication	Antineoplastics & Adjunctive Therapies	Intravenous	First-Line Treatment of Unresectable or Metastatic Melanoma Patients	2015-Dec 19 (priority review)
BOTOX (onabotulinumtoxin A) <u>Allergan</u>	New Indication	Neuromuscular Drugs	Intramuscular	Lower Limb (involving Ankle and Toe Muscles) Spasticity in Adults	2016-Q1 (class 2 resubmission)
GILOTRIF (afatinib) <u>Boehringer Ingelheim</u>	New Indication	Antineoplastics & Adjunctive Therapies	Oral	Treatment of Advanced Squamous Cell Carcinoma of the Lung After First-Line Platinum-Based Chemotherapy <sup>op</sup>	2016-Feb 11 to 2016-Mar 11 (standard review)
(etelcalcetide) <u>Amgen</u>	New Molecular Entity	Endocrine & Metabolic Drugs	Intravenous	Secondary Hyperparathyroidism in Patients with Chronic Kidney Disease (CKD) Receiving Dialysis	2016-Aug 25 (standard review)
PROBUPHINE (buprenorphine HCl sustained-release) <u>Titan</u> ; Braeburn	New Formulation	Misc. Psychotherapeutic & Neurological Agents	Subcutaneous Implant	Subdermal Implant that Delivers Buprenorphine for 6 Months for the Maintenance Treatment of Opioid Dependence in Adults	2016-Mar 2 (if class 2 resubmission)
(testosterone undecanoate); LPCN- 1021 <u>Lipocine</u>	New Formulation	Endocrine & Metabolic Drugs	Oral	Male Hypogonadism	2016-Jul 1 (standard review)
BROMSITE (bromfenanc) InSite Vision/QLT	New Formulation	Ophthalmic Agents	Intraocular	A Once Daily, Low Concentration (0.075%) Formulation for the Treatment of Inflammation and Prevention of Pain in Cataract Surgery	2016-Apr 10 (standard review)
(dronabinol) Insys Therapeutics	New Formulation	Gastrointestinal Agents	Oral	Orally Administered Liquid Formulation for the Treatment of Chemotherapy Induced Nausea and Vomiting (CINV) in Patients who have Failed to Respond Adequately to Conventional Antiemetic Treatments; and Anorexia Associated with Weight Loss in Patients with AIDS	2016-Apr 1 (standard review)
(mycobacterial cell wall- DNA complex); MCNA Bioniche Therapeutics; Telesta Therapeutics	New Molecular Entity	Antineoplastics & Adjunctive Therapies	Intravesical	Treatment of Bladder Cancer After Failure of First-Line Bacillus Calmette-Guerin Live (BCG) Therapy <sup>FT</sup>	2016-Feb 27 (priority review)

BT=Breakthrough Therapy; FT=Fast-Track; QIDP=Qualified Infectious Disease Product; OD=Orphan Drug

# products receiving FDA complete response letters (CRL) or refuse-to-file (RTF) letters

Trade Name (generic name) Company(ies)	Product Type	Therapeutic Class	Route of Administration	Potential Use(s)	Comments
XELPROS (latanoprost, BAK- free) Sun Pharma Advanced Research Co (SPARC)	New Formulation	Ophthalmic Agents	Intraocular	A Benzalkonium Chloride (BAC)-Free Formulation for Open-Angle Glaucoma and Ocular Hypertension	The FDA issued a CRL to SPARC's New Drug Application (NDA) for XELPROS. The FDA is seeking minor changes to the proposed labeling. SPARC hopes to address these requirements soon.

# FDA/CDC advisory committee (AdCom) meeting announcements / outcomes

Trade Name (generic name) Company(ies)	Therapeutic Class	Route of Administration	Potential Use(s)	FDA Advisory Committee Meeting Date	Comments
(oxycodone HCI IR) Purdue	Analgesics & Anesthetics	Oral	Immediate-Release, Abuse- Deterrent Formulation for the Management of Acute and	09/10/2015	The FDA's <u>Anesthetic and Analgesic Drug</u> <u>Products Advisory Committee and Drug</u> <u>Safety and Risk Management Advisory</u>



Trade Name (generic name) Company(ies)	Therapeutic Class	Route of Administration	Potential Use(s)	FDA Advisory Committee Meeting Date	Comments
			Chronic Moderate to Severe Pain where the Use of an Opioid Analgesic is Appropriate		Committees will meet to discuss NDA 206830, oxycodone immediate-release tablets, submitted by Purdue, with the proposed indication of the management of moderate to severe pain where the use of an opioid analgesic is appropriate. It has been formulated with the intent to provide abuse-deterrent properties. The committees will be asked to discuss the potential safety risks and the potential effects on efficacy associated with the delayed peak concentration when taken with food, and the feasibility of labeling to be taken an empty stomach as a means to mitigate the potential risks. The committees will also be asked to consider whether the potential public health benefit of the product's abusedeterrent properties are sufficient to outweigh the risk to patients who are prescribed the product for the management of pain.
XTAMPZA ER (oxycodone ER) <u>Collegium</u>	Analgesics & Anesthetics	Oral	Extended-Release, Abuse- Deterrent Formulation for Treatment of Moderate to Severe Chronic Pain	09/11/2015	The FDA's Anesthetic and Analgesic Drug Products Advisory Committee and Drug Safety and Risk Management Advisory Committees will meet to discuss the NDA 208090, oxycodone extended-release capsules for oral use, submitted by Collegium Pharmaceuticals, proposed for the management of pain severe enough to require daily, around-the-clock, long-term opioid treatment and for which alternative options are inadequate. The committees will be asked to discuss the potential safety risks and the potential effects on efficacy associated with the extent of the food effect, and potential fluctuations in oxycodone levels that may occur if the product is not taken consistently with the same amount of food. In addition, the committees will be asked to review and discuss whether the data characterizing the abuse-deterrent properties support the likelihood that this drug product will have a meaningful effect on abuse and whether potential benefits to the public from abuse-deterrent properties outweigh potential risks to patients from the effect of food.
Various	Various	Various	Various	09/16/2015	The FDA's Pediatric Advisory Committee (PAC) will meet to discuss pediatric-focused safety reviews for the following products: DUREZOL (difluprednate ophthalmic emulsion); phenylephrine hydrochloride ophthalmic solution; ZYLET (loteprednol etabonate and tobramycin ophthalmic suspension); BETHKIS (tobramycin inhalation solution); INTELENCE (etravirine); PREZISTA (darunavir); VIRAMUNE XR (nevirapine); EPIDUO (adapalene and benzoyl peroxide); EXJADE (deferasirox); DOTAREM (gadoterate meglumine);



Trade Name (generic name) Company(ies)	Therapeutic Class	Route of Administration	Potential Use(s)	FDA Advisory Committee Meeting Date	Comments
					FYCOMPA (perampanel); RECOTHROM (thrombin, topical [recombinant]); PREVNAR 13 (pneumococcal 13-valent conjugate vaccine [diphtheria CRM 197 protein]); PLEXIMMUNE; ELANA SURGICAL KIT (HUD); BERLIN HEART EXCOR PEDIATRIC VENTRICULAR ASSIST DEVICE (VAD); ENTERRA THERAPY SYSTEM; and CONTEGRA Pulmonary Valved Conduit.
(lesinurad) Ardea Biosciences; AstraZeneca	Analgesics & Anesthetics	Oral	Chronic Treatment of Patients with Gout	10/23/2015	The FDA's Arthritis Advisory Committee will meet to discuss NDA 207988, lesinurad oral tablets, submitted by Ardea Biosciences, Inc., for the treatment of hyperuricemia associated with gout, in combination with a xanthine oxidase inhibitor.
(enclomiphene citrate) Repros Therapeutics	Endocrine & Metabolic Drugs	Oral	Secondary Hypogonadism in Overweight Men	11/03/2015	The FDA's Bone, Reproductive, and Urologic Drugs Advisory Committee will discuss new drug application (NDA) 207959, enclomiphene citrate 12.5 mg and 25 mg capsules, submitted by Repros Therapeutics, Inc., for the proposed treatment of secondary hypogonadism in fertile men (men with more than 15 million sperm/mL, younger than 60 years of age with a Body Mass Index (BMI) over 25 kg/m²).
BRIDION (sugammadex sodium) Merck	Neuromuscular Drugs	Intravenous	Reversal of Moderate or Deep Neuromuscular Blockade Induced by Rocuronium or Vecuronium	11/06/2015	Merck has stated that the FDA's Anesthetic and Analgesic Drug Products Advisory Committee will meet on November 6, 2015 to discuss the NDA for BRIDION.

# products receiving special FDA review designations or statuses

Trade Name (generic name) Company(ies)	Product Type	Therapeutic Class	Current Development Status	Route of Administration	FDA Designation or Status Awarded	Use(s) Receiving Designation / Status
(veltuzumab) Immunomedics	New Molecular Entity	Hematological Agents	Phase 1/2	Subcutaneous; Intravenous	Orphan Drug	<u>Treatment of Immune</u> <u>Thrombocytopenic Purpura</u>
GILOTRIF (afatinib) Boehringer Ingelheim	New Indication	Antineoplastics & Adjunctive Therapies	Unknown	Oral	Orphan Drug	Treatment of Non-Small Cell Lung Cancer with Squamous Histology
(inecalcitol) Hybrigenics	New Molecular Entity	Antineoplastics & Adjunctive Therapies	Phase 1	Oral	Orphan Drug	<u>Treatment of Acute Myeloid</u> <u>Leukemia</u>
(cannabidiol) <u>GW</u>	New Molecular Entity	Neuromuscular Agents	Discovery	Intravenous	Fast Track	Neonatal Hypoxic-Ischemic Encephalopathy (NHIE)
(butylidenephthalide) Everfront Biotech	New Molecular Entity	Antineoplastics & Adjunctive Therapies	Unknown	Unknown	Orphan Drug	<u>Treatment of Malignant</u> <u>Glioma</u>
(varlitinib) <u>Aslan</u>	New Molecular Entity	Antineoplastics & Adjunctive Therapies	Phase 2	Oral	Orphan Drug	<u>Treatment of</u> <u>Cholangiocarcinoma</u>
(daratumumab) Janssen	New Indication	Antineoplastics & Adjunctive Therapies	Unknown	Intravenous	Orphan Drug	Treatment of Follicular Lymphoma Treatment of Mantle Cell Lymphoma
(sodium valproate) The University of Birmingham	New Indication	CNS Drugs	Discovery	Oral	Orphan Drug	<u>Treatment of Wolfram</u> <u>Syndrome</u>



Trade Name (generic name) Company(ies)	Product Type	Therapeutic Class	Current Development Status	Route of Administration	FDA Designation or Status Awarded	Use(s) Receiving Designation / Status
ZEFTERA (ceftobiprole medocaril) <u>Basilea;</u> Johnson & Johnson	New Molecular Entity	Antiinfective Agents	Phase 3	Intravenous	Qualified Infectious Disease Product (QIDP)	Community Acquired Pneumonia; Acute Skin and Skin Structure Infections
ENVARSUS XR (tacrolimus (improved tablet formulation)) <u>Veloxis</u>	New Formulation	Assorted Classes	Approved	Oral	Orphan Drug	Prophylaxis of Organ Rejection in Patients Who Convert from Immediate- Release Tacrolimus
(amphotericin b (oral cochleate formulation)) <u>Matinas BioPharma</u>	New Formulation	Antiinfective Agents	Phase 1	Oral	Qualified Infectious Disease Product (QIDP) Fast Track	Treatment of Invasive Candidiasis
VL-2397; ASP-2397 <u>Vical</u>	New Molecular Entity	Antiinfective Agents	Discovery	Unknown	Qualified Infectious Disease Product (QIDP)	Treatment of Invasive Aspergillosis
(eteplirsen) Sarepta Therapeutics	New Molecular Entity	Neuromuscular Drugs	Pending Approval	Intravenous	Rare Pediatric Disease	Treatment of Duchenne Muscular Dystrophy (DMD) Amenable to Exon 51 Skipping
(firmacute eubacterial spores) Seres Therapeutics	New Molecular Entity	Antiinfective Agents	Phase 2	Oral	Orphan Drug	Prevention of Recurrent Clostridium difficile Infection (CDI) in Adults
(drisapersen) <u>BioMarin</u>	New Molecular Entity	Neuromuscular Drugs	Pending Approval	Subcutaneous	Rare Pediatric Disease	Treatment of Duchenne Muscular Dystrophy (DMD) Amenable to Exon 51 Skipping
RAXONE/CATENA (idebenone) Takeda; <u>Santhera</u>	New Molecular Entity	Neuromuscular Drugs	Phase 3	Oral	Rare Pediatric Disease	Duchenne Muscular Dystrophy (DMD)
COMETRIQ (cabozantinib) <u>Exelixis</u>	New Formulation; New Indication	Antineoplastics & Adjunctive Therapies	Phase 3	Oral	Breakthrough Therapy	Advanced Renal Cell Carcinoma (RCC) Treated With One Prior Therapy
(vocimagene amiretrorepvec + 5-flucytosine extended release) <u>Tocagen</u>	New Molecular Entity; New Combination	Antineoplastics & Adjunctive Therapies	Phase 2	Intravenous; Oral	Orphan Drug	Glioblastoma
(humanized monoclonal antibody of the IgG4 kappa isotype targeting CD47) Stanford University	New Molecular Entity	Antineoplastics & Adjunctive Therapies	Discovery	Unknown	Orphan Drug	Treatment of Acute Myeloid (Myelogenous) Leukemia
(fostamatinib disodium) Rigel	New Molecular Entity	Hematological Agents	Phase 3	Oral	Orphan Drug	Treatment of Immune Thrombocytopenic Purpura
(adeno-associated virus serotype rh10 vector encoding the human factor IX gene); DTX-101 Dimension	New Molecular Entity	Hematological Agents	Discovery	Injection	Orphan Drug	Treatment of Hemophilia B
(sodium 2-hydroxylinoleate); ABTL-0812 Ability	New Molecular Entity	Antineoplastics & Adjunctive Therapies	Phase 1	Oral	Orphan Drug	Treatment of Neuroblastoma
(secnidazole)	New Molecular					



Trade Name (generic name) Company(ies)	Product Type	Therapeutic Class	Current Development Status	Route of Administration	FDA Designation or Status Awarded	Use(s) Receiving Designation / Status
(obeticholic acid) <u>Intercept</u>	New Molecular Entity	Gastrointestinal Agents	Pending FDA Approval	Oral	Priority Review	Treatment of Primary Biliary Cirrhosis (PBC) in Combination with Ursodeoxycholic Acid (UDCA) in Adults with an Inadequate Response to UDCA or as Monotherapy in Adults Unable to Tolerate UDCA
CF-301 <u>ContraFect</u>	New Molecular Entity	Antiinfective Agents	Phase 1	Intravenous	Fast Track	Treatment of Staph aureus Bloodstream Infections, including MRSA
RESUNAB (ajulemic acid) <u>Corbus</u>	New Molecular Entity	Analgesics & Anesthetics	Phase 1	Oral	Fast Track	Systemic Sclerosis
(solithromycin) <u>Cempra</u>	New Molecular Entity	Antiinfective Agents	Phase 3	Oral; Intravenous	Fast Track	Community Acquired Bacterial Pneumonia (CABP)
OPDIVO (nivolumab) Bristol Myers Squibb	New Indication	Antineoplastics & Adjunctive Therapies	Phase 2	Intravenous	Orphan Drug	Treatment of Glioblastoma
(methotrexate oral solution) Silvergate	New Formulation; New Indication	Analgesics & Anesthetics	Discovery	Oral	Orphan Drug	Treatment of Oligoarticular Juvenile Idiopathic Arthritis (Persistent Oligoarthritis, Psoriatic Juvenile Idiopathic Arthritis, Enthesitis-Related Arthritis, or Undifferentiated Arthritis) and Polyarticular Juvenile Idiopathic Arthritis in Children O through 16 Years of Age

# patent litigations/generic filings

Trade Name (generic name) Company(ies)	Generic Company(ies) Filer(s) or Defendant(s)	Therapeutic Class	Route of Administration	Use(s)	Patents Involved	Comments
VELCADE (bortezomib) Millenium/Takeda	Dr. Reddy's; Sun	Antineoplastics & Adjunctive Therapies	Intravenous	Multiple Myeloma; Mantle Cell Lymphoma	6,713,446; 6,958,319	Patent infringement lawsuit following a Paragraph IV certification as part of the defendants' filing of ANDAs to manufacture a generic version of Millenium's VELCADE.
ZOMETA (zolendronic acid) Novartis	Aurobindo	Endocrine & Metabolic Drugs	Intravenous	Hypercalcemia of Malignancy; Multiple Myeloma	8,324,189	Patent infringement lawsuit following a Paragraph IV certification as part of Aurobindo's filing of an ANDA to manufacture a generic version of Novartis' ZOMETA.
TREANDA (bendamustine hydrochloride) Cephalon	Fresenius	Antineoplastics & Adjunctive Therapies	Intravenous	Chronic Lymphocytic Leukemia; Indolent B-Cell Non-Hodgkin's Lymphoma	8,344,006	Patent infringement lawsuit following a Paragraph IV certification as part of Fresenius' filing of an ANDA to manufacture a generic version of Cephalon's TREANDA.



Trade Name (generic name) Company(ies)	Generic Company(ies) Filer(s) or Defendant(s)	Therapeutic Class	Route of Administration	Use(s)	Patents Involved	Comments
LYSTEDA (tranexamic acid) Ferring	Actavis	Hemtalogical Agents	Oral	Menorrhaggia; Bleeding Prophylaxis in Hemophilia A and B	9,060,939	Patent infringement lawsuit following a Paragraph IV certification as part of Actavis' filing of an ANDA to manufacture a generic version of Ferring's LYSTEDA.
AXIRON (testosterone) Lilly; Acrux	Lupin	Endocrine & Metabolic Drugs	External	Testosterone Replacement	8,435,944; 8,419,307; 8,177,449; 8,807,861; 8,993,520	Patent infringement lawsuit following a Paragraph IV certification as part of Lupin's filing of an ANDA to manufacture a generic version of Lilly's AXIRON.
TAMIFLU (oseltamivir phosphate) Roche/Genentech	Lupin	Antiinfective Agents	Oral	Prevention and Treatment of Influenza	5,763,483	Patent infringement lawsuit following a Paragraph IV certification as part of Lupin's filing of an ANDA to manufacture a generic version of Genentech's TAMIFLU.
APRISO (mesalamine, extended-release) Salix	Mylan	Gastrointestinal Agents	Oral	Ulcerative Colitis	6,551,620; 8,337,886; 8,496,965; 8,865,688	Patent infringement lawsuit following a Paragraph IV certification as part of Mylan's filing of an ANDA to manufacture a generic version of Salix's APRISO.
XYREM (sodium oxybate) Jazz	Actavis	Misc. Psychotherapeutic & Neurological Agents	Oral	Cataplexy; Daytime Sleepiness Associated with Narcolepsy	8,859,619; 8,952,062	Patent infringement lawsuit following a Paragraph IV certification as part of Actavis' filing of an ANDA to manufacture a generic version of Jazz's XYREM.
BRISDELLE (paroxetine mesylate) Noven	Priston	Psychotherapeutic and Neurological Agents - Miscellaneous	Oral	Treatment of Moderate to Severe Vasomotor Symptoms Associated with Menopause (VMS)	8,946,251	Declaratory judgment of non- infringement and invalidity in conjunction with Prinston's filing of an ANDA to manufacture a generic version of Noven's BRISDELLE.
ABILIFY (aripiprazole) Otsuka	Macleods	Antipsychotics / Antimanic Agents	Oral	Schizophrenia; Acute Treatment of Manic and Mixed Episodes associated with Bipolar I; Adjunctive Treatment of Major Depressive Disorder; Irritability Associated with Autistic Disorder; Treatment of Tourette's disorder	8,017,615; 8,580,796; 8,642,760; 8,759,350	Patent infringement lawsuit following a Paragraph IV certification as part of Macleods' filing of an ANDA to manufacture a generic version of Otsuka's ABILIFY.
LETAIRIS (ambrisentan) Gilead Sciences	SigmaPharma	Cardiovascular Agents - Miscellaneous	Oral	Treatment of Pulmonary Arterial Hypertension (PAH) (WHO Group 1) to Improve Exercise Ability and Delay Clinical Worsening	RE42,462	Patent infringement lawsuit following a Paragraph IV certification as part of SigmaPharm's filing of an ANDA to manufacture a generic version of Gilead's LETAIRIS.



Trade Name (generic name) Company(ies)	Generic Company(ies) Filer(s) or Defendant(s)	Therapeutic Class	Route of Administration	Use(s)	Patents Involved	Comments
PENNSAID (diclofenac sodium) Horizon	Taro; IGI; Amneal; Actavis; Lupin	Dermatologicals	External	Treatment of the Pain of Osteoarthritis of the Knee(s)	9,066,913	Patent infringement lawsuit in conjunction with defendants' filing of ANDAs to manufacture a generic version of Horizon's PENNSAID.

# other/miscellaneous news

Trade Name (generic name) Company(ies)	Product Type	Therapeutic Class	Route of Administration	Current or Potential Use(s)	Comments
ENTYVIO (vedolizumab) <u>Takeda</u>	New Formulation	Gastrointestinal Agents	Subcutaneous	A Subcutaneous Formulation for Ulcerative Colitis or Crohn's Disease	Takeda plans to file a sBLA for a subcutaneous formulation of ENTYVIO for ulcerative colitis or Crohn's disease in 2016 or 2017.
(omarigliptin) Merck	New Molecular Entity	Endocrine & Metabolic Drugs	Oral	Type 2 Diabetes Mellitus (T2DM)	Merck plans to file a NDA for omarigliptin for T2DM by the end of 2015.
PROMACTA (eltrombopag olamine) <u>Novartis</u>	New Indication	Hematological Agents	Oral	Myelodysplastic Syndrome; Myelodysplastic Syndrome/Acute Myeloid Leukemia Associated Thrombocytopenia	Novartis plans to file a NDA for PROMACTA for myelodysplastic syndrome/acute myeloid leukemia associated thrombocytopenia in 2016 and for myelodysplastic syndrome in 2017.
(pediatric hexavalent combination vaccine) <u>Merck</u>	New Formulation	Vaccines	Intramuscular	Prevention of Invasive Disease Caused by Haemophilus influenzae Type b, Hepatitis B Virus (HBV) Infection, Diphtheria, Tetanus, Whooping Cough (Bordetella pertussis) and Polio (poliovirus types 1, 2, and 3)	Merck announced the FDA has extended the prescription drug user fee act (PDUFA) date for the pediatric hexavalent combination vaccine until sometime between November 6, 2015 and December 4, 2015.
(selumetinib) <u>AstraZeneca</u>	New Molecular Entity	Antineoplastics & Adjunctive Therapies	Oral	Differentiated Thyroid Cancer	AstraZeneca plans to file a NDA for selumetinib for differentiated thyroid cancer in 2018.
(epinephrine) <u>Adamis</u>	New Formulation	Cardiovascular Agents	Subcutaneous; Intramuscular	Emergency Treatment of Allergic Reactions (Type 1) Including Anaphylaxis	After speaking to the FDA about its March 2015 complete response letter, Adamis plans to resubmit the NDA for epinephrine for treatment of allergic reactions by end of year 2015.
ENTRESTO (sacubitril / valsartan trisodium hemipentahydrate) <u>Novartis</u>	New Indication	Cardiovascular Agents	Oral	Heart Failure (Preserved Ejection Fraction [pEF])	Novartis plans to file a NDA for ENTRESTO for heart failure pEF in 2019.
(durvalumab) <u>AstraZeneca</u>	New Combination; New Indication	Antineoplastics & Adjunctive Therapies	Intravenous	In Combination with Tremelimumab for Second- Line Treatment of Squamous Cell Carcinoma of the Head and Neck (SSCHN) (PD-L1 Negative) (based on the CONDOR study)	AstraZeneca plans to file a sBLA for durvalumab + tremelimumab for the second-line treatment of SSCHN in 2017.



Trade Name (generic name) Company(ies)	Product Type	Therapeutic Class	Route of Administration	Current or Potential Use(s)	Comments
(durvalumab) <u>AstraZeneca</u>	New Combination; New Indication	Antineoplastics & Adjunctive Therapies	Intravenous	In Combination with Tremelimumab for the Treatment of 3rd Line Non- Small Cell Lung Cancer (NSCLC) (based on the ARCTIC study)	AstraZeneca plans to file a sBLA for durvalumab + tremelimumab for the third-line treatment of NSCLC in 2017.
OPANA ER (oxymorphone HCl) Endo	Label Expansion	Analgesics & Anesthetics	Oral	Abuse-Deterrant Labeling for Moderate-to-Severe Pain in Patients Requiring Continuous Pain Relief for an Extended Period	Endo plans to file supplemental data supporting abuse-deterrent labeling for OPANA ER in early 2016.
ITI-007 <u>Intra-Cellular</u> <u>Therapies;</u> Bristol- Myers Squibb	New Molecular Entity	CNS Drugs	Oral	Schizophrenia	Intra-Cellular plans to file a NDA for ITI-007 for schizophrenia in late 2016 or the first half 2017.
(venetoclax)  AbbVie;  Genentech/Roche	New Molecular Entity	Antineoplastics & Adjunctive Therapies	Oral	Treatment of Chronic Lymphocytic Leukemia (CLL) in Previously Treated (Relapsed/Refractory) Patients with the 17p Deletion Genetic Mutation	AbbVie plans to file a NDA for venetoclax for treatment of CLL in previously treated patients with the 17p deletion generic mutation by the end of 2015.
OPDIVO (nivolumab) Bristol Myers Squibb	New Indication	Antineoplastics & Adjunctive Therapies	Intravenous	Previously Untreated Patients with Unresectable or Metastatic Melanoma	Bristol Myers Squibb (BMS) announced that the review date for OPDIVO in untreated advanced melanoma has been delayed by three months to November 27, 2015. BMS submitted additional data for review.
(naldemedine) <u>Shionogi</u>	New Molecular Entity	Gastrointestinal Agents	Oral	Alleviation of Opioid-Induced Adverse Events (Nausea, Emesis and Constipation)	Shionogi plans to file a NDA for naldemedine in the first quarter 2016.
NAMZARIC (memantine HCI ER / donepezil HCI) Allergan	New Strength	Misc. Psychotherapeutic & Neurological Agents	Oral	New Fixed-Dose Combinations for Treatment of Moderate to Severe Dementia of the Alzheimer's Type	Allergan plans to file a sNDA for additional fixed-dose combinations of NAMZARIC in 2015.
(damoctocog alfa pegol; recombinant human factor VIII) Bayer	New Formulation	Hematological Agents	Intravenous	Treament and Prevention of Bleeding Episodes Associated with Hemophilia A	Bayer plans to file a BLA for damoctocog alfa pegol for hemophilia A in mid 2017.
(necitumumab) <u>Eli Lilly</u>	New Molecular Entity	Antineoplastics & Adjunctive Therapies	Intravenous	In Combintion with Gemcitabine and Cisplatin for the First-Line Treatment of Locally-Advanced or Metastatic Squamous Non- Small Cell Lung Cancer (NSCLC)	Eli Lilly announced that the FDA will make a decision on the pending NDA later this year. Originally the PDUFA date was for sometime in August 2015.
BERINERT (C1 esterase inhibitor [C1-INH], low volume) CSL Behring	New Formulation	Hematological Agents	Subcutaneous	Hereditary Angioedema (HAE)	CSL plans to file a NDA for BERINERT for HAE in second or third quarter 2016.
KAMRAB (human rabies immune globulin) <u>Kamada</u>	Biologic	Vaccines	Intramuscular	Passive, Transient Post- Exposure Prophylaxis Against Rabies Infection Administered After Exposure/Contact with an Animal Suspected of Being Infected with Rabies	Kamada announced that the results from the Phase 2/3 studies will now be released in fourth quarter 2015; and Kamada now plans to file a BLA for KAMRAB in first half 2016.
COMETRIQ (cabozantinib) <u>Exelixis</u>	New Formulation; New	Antineoplastics & Adjunctive Therapies	Oral	Advanced Renal Cell Carcinoma (RCC) Treated With One Prior Therapy	Based on the positive top-line results from the METEOR trial and productive dialogue with the FDA, Exelixis plans to complete its NDA





Trade Name (generic name) Company(ies)	Product Type	Therapeutic Class	Route of Administration	Current or Potential Use(s)	Comments
	Indication				submission for COMETRIQ in advanced RCC treated with one prior therapy prior to the end of 2015.
VICTOZA (liraglutide) <u>Novo Nordisk</u>	New Indication	Endocrine & Metabolic Drugs	Subcutaneous	Type 1 Diabetes Mellitus (T1DM)	Based on a risk/benefit assessment of the overall dataset from the two ADJUNCT trials, Novo Nordisk does not intend to submit an application to expand the label of VICTOZA for use inT1DM.
ARISTADA (aripiprazole lauroxil) <u>Alkermes</u>	New Formulation	CNS Drugs	Intramuscular	An Extended-Release Monthly Formulation for Schizophrenia	Alkermes announced that the FDA is not able to complete its review of ARISTADA by the August 22, 2015 PDUFA date. Alkermes is not required to submit any additional data. The delay should only be a few weeks.
KEYTRUDA (pembrolizumab) <u>Merck</u>	Full Approval for Accelerated Approval Products	Antineoplastics & Adjunctive Therapies	Intravenous	Treatment of Patients with Ipilimumab-Refractory Advanced Melanoma	The FDA has extended the action date for the sBLA for KEYTRUDA for the treatment of patients with ipilimumab-refractory advanced melanoma. The new action date is now December 24, 2015.

# references & resources

BioMedTracker (internet database). Updated periodically. Sagient Research Systems, Inc.. Available by subscription at: http://www.biomedtracker.com/

Business Wire Health. Available at: <a href="http://www.businesswire.com/portal/site/home/news/industry/?vnsld=31250">http://www.businesswire.com/portal/site/home/news/industry/?vnsld=31250</a>.

Catamaran. RxOutlook Brand Pipeline Database (proprietary). August 2015.

Catamaran. RxOutlook Generic Pipeline Database (proprietary). August 2015.

ClinicaSpace. Available at: <a href="http://www.clinicaspace.com/Default.aspx">http://www.clinicaspace.com/Default.aspx</a>

IPD Analytics (internet database). Updated periodically. IPD Analytics, LLC. Available by subscription at: https://secure.ipdanalytics.com/User/Pharma/Home

Patent Docs. Court Report. Available at: <a href="http://www.patentdocs.org/new\_biotech\_cases/">http://www.patentdocs.org/new\_biotech\_cases/</a>

Pharmaceutical Approvals Monthly. Elsevier. Available by subscription at: <a href="http://www.pharmamedtechbi.com/publications/pharmaceutical-approvals-monthly">http://www.pharmamedtechbi.com/publications/pharmaceutical-approvals-monthly</a>

Pharmaceutical Business Review. Available at: <a href="http://www.pharmaceutical-business-review.com/">http://www.pharmaceutical-business-review.com/</a>

PipelineReview.com. Available at: <a href="http://www.pipelinereview.com/">http://www.pipelinereview.com/</a>

PR Newswire: Medical Pharmaceuticals. Available at: <a href="http://www.prnewswire.com/news-releases/health-latest-news/medical-pharmaceuticals-list/">http://www.prnewswire.com/news-releases/health-latest-news/medical-pharmaceuticals-list/</a>

PR Newswire: FDA Approvals. Available at: <a href="http://www.prnewswire.com/news-releases/health-latest-news/fda-approval-list/?page=1&pagesize=100">http://www.prnewswire.com/news-releases/health-latest-news/fda-approval-list/?page=1&pagesize=100</a>

Thomson Cortellis (internet database). Thomson Reuters. Updated periodically. Available by subscription at: https://cortellis.thomsonreuterslifesciences.com/ngg/login.do?session=nosso

Yahoo Finance. Medical/Pharmaceutical News. Available at: http://biz.yahoo.com/n/y/y0022.html

Valerie Taylor, PharmD Clinical Pharmacist, Pipeline & Trend Surveillance; Drug Intelligence Catamaran

#### Contributor/Reviewer:

Sherry Andes, PharmD, BCPS, BCPP, BCACP, CGP, PAHM Sr. Manager, Pipeline & Trend Surveillance; Drug Intelligence Catamaran